

Larval Rearing Temperature Influences Amount and Composition of the Marking Pheromone of the Male Beewolf, *Philanthus triangulum*

Author(s): Kerstin Roeser-Mueller, Erhard Strohm and Martin Kaltenpoth

Source: Journal of Insect Science, 10(74):1-16. 2010. Published By: University of Wisconsin Library

DOI: http://dx.doi.org/10.1673/031.010.7401

URL: http://www.bioone.org/doi/full/10.1673/031.010.7401

BioOne (www.bioone.org) is a nonprofit, online aggregation of core research in the biological, ecological, and environmental sciences. BioOne provides a sustainable online platform for over 170 journals and books published by nonprofit societies, associations, museums, institutions, and presses.

Your use of this PDF, the BioOne Web site, and all posted and associated content indicates your acceptance of BioOne's Terms of Use, available at www.bioone.org/page/terms_of_use.

Usage of BioOne content is strictly limited to personal, educational, and non-commercial use. Commercial inquiries or rights and permissions requests should be directed to the individual publisher as copyright holder.

BioOne sees sustainable scholarly publishing as an inherently collaborative enterprise connecting authors, nonprofit publishers, academic institutions, research libraries, and research funders in the common goal of maximizing access to critical research.



Larval rearing temperature influences amount and composition of the marking pheromone of the male beewolf, *Philanthus triangulum*

Kerstin Roeser-Mueller^{1,2a*}, Erhard Strohm^{1b}, and Martin Kaltenpoth^{1,2,3c}

Abstract

Pheromones play an important role for courtship and mating in many insect species, and they are shaped by a complex interaction of genetic and environmental factors. Developmental temperature is known to have a strong influence on adult life history, morphology, and physiology, but little is known about its effect on pheromone characteristics. In the present study, the influence of temperature during larval development on the amount and composition of the complex marking pheromone from the cephalic glands of the adult male beewolf, *Philanthus* triangulum F. (Hymenoptera: Crabronidae), was investigated. Additionally, the effects of temperature on several life-history traits were examined. European beewolf larvae were reared at three constant temperatures (20, 25, and 30° C). Males reared at 20° C showed longer development times and higher mortality, suggesting that low temperatures constitute stressful conditions for developing larvae. After eclosion, the amount and composition of the scent marking secretion of the adult males was analyzed by coupled gas chromatography-mass spectrometry. Males that had been reared at 20° C had significantly less secretion than individuals reared under warmer conditions (25° C and 30° C). Furthermore, larval rearing temperature had a significant effect on the composition of the adult males' pheromone gland content, with warmer rearing conditions leading to higher relative amounts of compounds with high molecular weight. The results show that the temperature during larval development significantly affected the amount and composition of the content of the male pheromone glands, probably due to physiological constraints and competing processes for limited energetic resources. Thus, the pheromone gland content may contain information on developmental conditions of males, which may have consequences for female mate choice decisions and male reproductive success.

Keywords: development time, life history traits, rearing temperature, sex pheromone, survival, weight

Correspondence: a* Kerstin.Roeser-Mueller@biologie.uni-regensburg.de,

^b Erhard.Strohm@biologie.uni-regensburg.de, ^c mkaltenpoth@ice.mpg.de, ^{*} Corresponding author

Associate Editor: Todd Shelly was editor of this paper.

Received: 23 October 2008, Accepted: 22 January 2009

Copyright: This is an open access paper. We use the Creative Commons Attribution 3.0 license that permits

unrestricted use, provided that the paper is properly attributed.

ISSN: 1536-2442 | Vol. 10, Number 74

Cite this paper as:

Roeser-Mueller K, Strohm E, Kaltenpoth M. 2010. Larval rearing temperature influences amount and composition of the marking pheromone of the male beewolf, *Philanthus triangulum*. *Journal of Insect Science* 10:74 available online: insectscience.org/10.74

¹University of Regensburg, Department for Zoology, 93040 Regensburg, Germany

²University of Würzburg, Department of Animal Ecology & Tropical Biology, 97074 Würzburg, Germany

³ Present address: Max Planck Institute for Chemical Ecology, Research Group Insect Symbiosis, Hans-Knöll Strasse 8, 07745 Jena, Germany

Introduction

In many organisms, communication between mating partners is mediated by pheromones (e.g. Jones and Hamilton 1998; Johansson and Jones 2007). These chemical signals do not facilitate the localization only and identification of conspecific individuals (Johansson and Jones 2007), they may also contain information on the morphological and/or physiological condition of the potential mating partner, e.g. size, age, symmetry, fertility, or immunocompetence (Jones et al. 1998; Marco et al. 1998; Martín and López 2000; Reusch et al. 2001). This information may provide a potential partner with cues for an adaptive mate choice. Mating with a highquality partner might provide direct (e.g. reduced risk of parasite infection, higher chances of receiving fertile gametes, defense, brood care) and/or indirect benefits (e.g. "good genes" for the offspring) to choosy individuals (Eisner and Meinwald 1995: Andersson and Iwasa 1996; Penn and Potts 1998; Wagner and Harper 2003).

For a number of species, a genetic basis for the variation in pheromone characteristics has been shown (Collins and Cardé 1985; Sappington and Taylor 1990a; Roelofs and Rooney 2003; Herzner et al. 2006; Sheck et al. 2006). Some authors also found that the and/or composition ofamount sex pheromones was influenced by environmental factors (Sappington and Taylor 1990b; Clark et al. 1997; Moore 1997). However, most of these studies investigated the effect of environmental conditions on pheromone characteristics during the adult stage. The ofconditions larval impact during development has received little attention (see e.g. Conner et al. 1990; Ono 1993; Tillman et al. 1999).

Temperature is one of the most important environmental factors since it influences many morphological, physiological, and life-history traits, e.g. size, fecundity, and development 1984; Atkinson time (Ratte Blanckenhorn 1997; Nabeta et al. 2005). In some adult Lepidoptera, ambient temperature has an immediate impact on pheromone amount and/or composition probably by directly affecting biochemical pathways (Ono 1994; Raina 2003). In potato tuberworm moths, different rearing temperatures during larval development resulted in changes in the amount and composition of the females' sex pheromone (Ono 1993).

The effect of environmental conditions on pheromone composition may reduce the efficiency of communication processes or even result in the loss of signal function. Thus, a certain degree of developmental stability has to be expected to retain the signal's information content for conspecifics (Paterson 1985; Møller and Swaddle 1997). On the other hand, variation in pheromone composition due to environmental effects might also increase the information content of a signal. Assuming that a male pheromone varies in response to different environmental conditions in a defined way and that these changes have some fitness implications, a female might be able to assess some indicator for quality from pheromone composition. For example, if the temperature development depends on decisions and/or competitive abilities of a male's mother (e.g. choosing and defending suitable oviposition or nesting sites), a male that developed at optimal temperatures might be more attractive to females. If these maternal characteristics are heritable, choosing a son of such a female as a mating partner should be

beneficial for a female (Andersson 1994; Møller and Alatalo 1999). Here, one for scenario precondition this was investigated: this study was designed to determine whether developmental temperatures affect quantity and composition of the male pheromone of a hymenopteran species, the European beewolf, Philanthus triangulum F. (Hymenoptera: Crabronidae).

P. triangulum are solitary digger wasps that live in warm and sandy areas (Strohm and Linsenmair 1995). Females excavate a nest burrow with several separate brood cells, each of which is provisioned with one to five paralysed honeybees (Apis mellifera) as food for the developing larva (Strohm and Linsenmair 1995, 1997, 2000, 2001). To prevent fungal infestation in the warm and humid brood cell, the prey is preserved by the females by embalmment with a gland secretion (Herzner and Strohm 2007). Moreover, P. triangulum females provide the brood cell with a whitish substance that originates from specialized antennal glands (Göttler et al. 2007) and that contains symbiotic bacteria that protect the cocoon from fungal infestation (Kaltenpoth et al. 2005; Kaltenpoth et al. 2006).

P. triangulum males establish and defend small territories (about 0.25 m²) in the vicinity of female nest aggregations (Simon-Thomas and Poorter 1972; Strohm 1995). They scentmark these territories with a pheromone from cephalic glands to attract receptive females (Simon-Thomas and Poorter 1972; Evans and O'Neill 1988; Strohm 1995; Strohm and Lechner 2000; Schmitt et al. 2003). Territories of different males are often aggregated, thereby forming a lek that might facilitate female choice on the basis of the competing males' pheromone quality and quantity (Simon-Thomas and Poorter 1972; Evans and

O'Neill 1988; Kroiss et al. 2010). Females approach these territories from the downwind side in a zig-zagging flight pattern, probably orienting toward the windborne pheromone (Evans and O'Neill 1988). Since the copulation is not preceded by any kind of visual display, female choice appears to be based, at least predominately, on information obtained from the male's secretion (E. Strohm and M. Kaltenpoth, unpublished observation). Although the pheromone components are rather long chained and, thus, intuitively seem to not be volatile, there is ample evidence that most of the compounds are volatile enough to be detected by olfaction (Herzner et al. 2005; Schmitt et al. 2007) without contact. There is no conspicuous antennation of the territory by females, and there is no visual courtship by males. Females simply alight in a territory, the male approaches her, sits on her back and inserts its genitalia. The scent marking secretion consists of at least 55 components, including long-chain aliphatic hydrocarbons and some compounds with functional groups (Schmitt et al. 2003; Kroiss et al. 2006). These components are also found in extracts from male territories (E. Strohm, T. Schmitt, G. Herzner, J. Kroiss and M. Kaltenpoth, unpublished data). It is already known, that the amount and composition of the male marking pheromone is influenced by family affiliation (Herzner et al. 2006; Kaltenpoth et al. 2007), age (Kaltenpoth and Strohm 2006), and geographical origin (Kaltenpoth et al. 2007).

Male *P. triangulum* were reared at different temperatures, and mature male pheromone quantity and composition was analysed using coupled gas chromatography and mass spectrometry. Several life-history traits (survival probability of the larva, development time, and adult weight) were chronicled. Moreover, it was assessed whether there were

predictable trends in the temperaturedependent variation of the pheromone composition regarding the chain length of the individual pheromone substances. The results are discussed with regard to possible physiological and ecological constraints and their relevance for mate choice.

Materials and Methods

Specimens and rearing conditions

Female P. triangulum were taken from a laboratory population that represented the F₁ generation of females caught from populations in the vicinity of Würzburg, Germany. They were kept individually in observation cages that consisted of a flight compartment and an attached nesting area where the females could establish their nests (see Strohm and Linsenmair 1995). The cages were kept in a greenhouse at $25 \pm 5^{\circ}$ C, with average humidity at 45% (range: 30-80%) and additional illumination of the flight cage by neon lamps for 14 h per day. The females were provided with honey and live honeybees ad libitum, and each cage was checked several times each day for new brood cells. The content of brood cells with two bees was transferred to artificial brood cells in Petri dishes: each Petri dish was filled with a fixed amount (130 g) of autoclaved sand, and an artificial, cylindrical brood cell with a standardized diameter of about 2.6 cm and a depth of 1 cm was formed. The paralyzed bees with the P. triangulum egg, as well as the white antennal gland secretion containing the symbiotic bacteria (Kaltenpoth et al. 2005; Kaltenpoth et al. 2006) were transferred to the artificial brood cell. The humidity in the brood cell was kept constant at 4% H₂O (w/w) by weighing brood cells every other day and replacing evaporated water through four small holes in the lid of the Petri dish.

Each brood cell was randomly assigned to one temperature treatment. Experimental brood cells were stored in three conditioning cabinets (ATS1373 So, Ehret GmbH) at 20, 25, or 30° C. The eggs and larvae were examined every day, and life-history parameters were recorded (hatching date, cocoon spinning, eclosion from the cocoon, occurrence of mould infestations, and death of the larva).

Each emerged adult male was weighed (Mettler AE 160; \pm 0.1g), individually marked on the thorax with dots of acrylic paint, released into a climate chamber (2.4 m x 1.8 m x 2.1 m, 25/20° C day/night and 12:12 L:D) containing sand-filled buckets for digging sleeping burrows, and provided with honey ad libitum. Since P. triangulum males need about 5-9 days to develop the complete pheromone blend (Kaltenpoth and Strohm 2006), they were left in the climate chamber until the age of 12 days. Then, they were caught, transferred into small polystyrol vials (height: 80 mm, diameter: 35 mm), and provided with moist sand and honey for another two days. During this time, males that had depleted their pheromone in the climate chamber by scent marking could replenish their pheromone glands. Finally, the males were anesthetized with CO₂, killed by freezing, and kept at -30° C until chemical analysis.

Chemical analysis

The frozen males were thawed and decapitated, and their heads were incised on both sides below the eyes to open up the postpharyngeal gland, which is the storage organ of the male sex pheromone (Kroiss et al. 2006; Herzner et al. 2007). Heads were placed individually in glass vials (1.5 ml), and 20 !1 of a solution of 1 !g/!1 octadecane in hexane (equivalent to a final amount of 20 !g of octadecane) was added as an internal

standard to each vial to allow absolute quantification of the pheromone. The heads were then submerged in approximately 1 ml of distilled hexane, and the gland contents were extracted for four hours. The extracts were immediately analyzed by coupled capillary gas chromatography-mass spectrometry with an Agilent 6890N Series gas chromatograph (Agilent Technologies, www.agilent.com) coupled to an Agilent 5973 selective detector. mass The chromatograph was equipped with a DB-5ms + fused silica capillary column (J & W (Agilent), 30 m x 0.25 mm ID; df = 0.25 !m; temperature program: from 60° C to 300° C at 5° C/min, held constant for 1 min at 60° C and for 10 min at 300° C). Helium was used as the carrier gas with a constant flow of 1 ml/min. A split/splitless injector (250° C) was used with the purge valve opened after 60 sec. The electron impact mass spectra were recorded with an ionization voltage of 70 eV, a source temperature of 230° C, and an interface temperature of 315° C. Since preliminary analyses had revealed that the total amount of chemicals in the sample has an effect on the detection and quantification of certain components, samples in which concentration of the gland extract was either too high (overlapping peaks) or too low (with compounds below detection threshold) were after adjusting the pheromone concentration by addition or evaporation of hexane.

In the pheromone gland extracts, 21 components could be reliably detected in all samples, and their peaks were manually integrated with MSD ChemStation software (Agilent). The substances were identified by comparison of mass spectra and retention times with earlier analyses (Schmitt et al. 2003; Kroiss et al. 2006). Not all substances described as components of the pheromone by

Kroiss et al. (2006) could be detected due to the low concentrations of the gland content extracted from single males. The peaks of (Z)-11-eicosen-1-ol and (Z)-9-tricosene were not fully separated in all chromatograms and were therefore pooled and treated as one peak for the statistical analyses. Because of the much higher eicosenol fraction (Schmitt et al. 2003) the peak is labelled as "eicosenol" in the following. This procedure is conservative with regard to the hypotheses tested. For each sample, the total peak area was standardized to 100%, and the relative amount of each peak was calculated. Since the relative peak areas represent compositional data, they were transformed to logcontrasts prior to statistical analyses (Aitchison 1986). Using octadecane peak as an internal standard, the total amount of the gland content was estimated.

Statistical analysis

The influence of the rearing temperature on development time and adult weight was analyzed by Kruskal-Wallis tests. χ^2 -tests were used to evaluate the survival rate, and analyses of variance and covariance (with adult weight as the covariate) were conducted to assess the influence of temperature on the quantity of the pheromone gland content (including post hoc tests with Scheffe's multiple comparisons). Tests were calculated using BIAS 8.1 and SPSS 11.0.

Multivariate analyses were conducted to test for differences in the chemical profiles of males reared at different temperatures: The were subjected to a principal peaks component analysis (PCA with varimax rotation, principal components eigenvalues > 1 were included in the subsequent analyses) to reduce the number of describing variables. The extracted principal component factors were analysis

subjected to a discriminant analysis to assess whether males confronted with different rearing temperatures exhibit differences in their pheromone profiles. To investigate the influence of the rearing temperature on individual components of the pheromone gland, a multivariate analysis of variance (MANOVA) was conducted. Additionally, a correlation analysis was used to test for an influence of temperature on the relative amounts of the substances depending on molecule size (either chain lengths or molecular weights). SPSS 11.0 was used for the calculation of all tests.

Earlier studies revealed a distinct chemical dimorphism in the pheromone blend of P. triangulum males (Kroiss et al. 2006), with either Z-(9)-pentacosene (C_{25} -type) or Z-(9)heptacosene $(C_{25}/C_{27}$ -type) as the major component. Therefore, all analyses on the composition of the pheromone gland extracts were conducted with the data of the C₂₅chemotype only, in addition to the analysis including both chemotypes. The sample size of C₂₅/C₂₇-type individuals was too small to allow separate analyses. Since the analyses including both types and those including only C₂₅-type males yielded qualitatively identical results, only the data based on the complete dataset are presented here.

Results

Life history traits

Development time of males differed significantly between temperature groups (Kruskal-Wallis test, H = 39.7, df = 2, p < 0.001; Figure 1). On average, males reared at 30° C needed 20 days from the egg stage until eclosion from the cocoon, whereas males reared at 20° C had just started cocoon spinning at that point in time (Q_{10} value of average development times = 3.33). Male

adult weight was not significantly affected by rearing temperature (Kruskal-Wallis test, H = 0.441, df = 2, p = 0.802). Survival probability of developing males, however, was strongly influenced bv rearing temperature (contingency test, $\chi^2 = 9.24$, p = 0.01). Males reared at 20° C had a significantly higher mortality rate (74%) than males in any of the other two temperature groups (25° C: 39% mortality, 30° C: 43% mortality; pairwise comparisons: 20° C versus 25° C: $\chi^2 = 7.435$, p = 0.006; 20° C versus 30° C: $\chi^2 = 4.795$, p =0.029, 25° C versus 30° C: $\chi^2 = 0.015$, p = 0.904).

Quantity of the pheromone gland content

The total amount of the content of the pheromone gland from male heads ranged from 165 to 659 !g (mean \pm SD = 387 \pm 125 The temperature !g). during larval development had a significant influence on the quantity of marking pheromone of adult males (ANOVA, $F_{2,40} = 4.86$, p = 0.013, n = 43). Since body weight might be a confounding factor for the amount of gland content (Pearson's regression, regression coefficient r = 0.354; p = 0.020), an analysis of covariance was conducted with body weight as covariate, but the temperature effect persisted (ANCOVA; $F_{2.39} = 4.189$, p = 0.022, n = 43): Adult males reared at 20° C had significantly less marking pheromone than males reared at either 25° C or 30° C (Scheffe's multiple comparisons, p < 0.05; Figure 2).

Composition of the pheromone gland content

In the extracts of male P. triangulum heads, 21 compounds were found in all samples and were included in the analysis (Table 1), with (Z)-11-eicosen-1-ol (including minor amounts of (Z)-9-tricosene) constituting the component with by far the highest relative amount

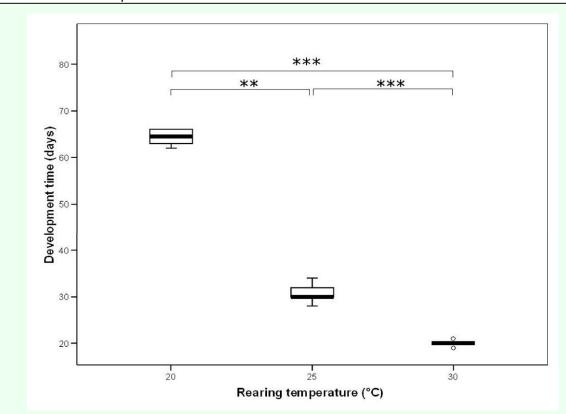


Figure 1. Median development time (oviposition to eclosion of imago) of *Philanthus triangulum* males at different rearing temperatures ($N_{20^{\circ}} = 7$, $N_{25^{\circ}} = 24$, $N_{30^{\circ}} = 17$; ** significant at p < 0.01, *** significant at p < 0.001). Bold lines represent medians, boxes comprise the interquartile range, and whiskers indicate minimum and maximum values, except outliers, which are represented by circles. High quality figures are available online.

Table I. Compounds of the males' scent marking secretion.

Compound name	Retention	Length of	Molecular	Relative amount (%)		MANOVA	
	index	C-backbone	weight	Mean	SD	F	р
(S)-2,3-							
Dihydrofarnesoic acid	1767	18	238	4.92	3.31	2.249	0.121
(Z)-9-Octadecen-1-ol	2061	18	268	0.35	0.18	8.691	0.001
(Z)-10-Nonadecen-2-							
one	2079	19	280	6.37	0.93	4.615	0.017
I-Octadecanol	2085	18	270	2.43	0.70	10.722	<0.001
Heneicosane	2100	21	296	0.17	0.05	0.210	0.811
Unidentified substance	2168	22	308	0.15	0.06	1.322	0.280
Docosane	2200	22	310	0.12	0.05	4.238	0.023
(Z)-11-Eicosen-1-ol +							
(Z)-9-Tricosene	2271	20	296	61.21	3.83	4.014	0.027
I-Eicosanol	2287	20	298	2.69	0.39	15.639	<0.001
Tricosane	2300	23	324	4.34	0.72	1.252	0.299
(Z)-9-Tetracosene	2372	24	336	0.67	0.22	3.361	0.047
Tetracosane	2400	24	338	0.78	0.25	0.830	0.444
(Z)-9-Pentacosene	2477	25	350	12.06	3.21	2.192	0.127
Pentacosane	2500	25	352	1.49	0.29	3.713	0.035
(Z)-9-Hexacosene	2573	26	364	0.10	0.09	15.217	<0.001
Hexacosane	2600	26	366	0.04	0.02	2.713	0.081
D-16-Pentacosen-8-							
one	2656	25	363	0.10	0.05	0.452	0.640
(Z)-9-Heptacosene	2674	27	378	0.91	1.51	13.082	<0.001
Heptacosane	2700	27	380	0.70	0.15	0.951	0.396
Nonacosane	2900	29	408	0.35	0.08	0.570	0.571
Hentriacontane	3100	31	436	0.06	0.02	0.318	0.730

Significant differences among temperature groups are highlighted in bold.

The results of the MANOVA of the effect of larval rearing temperature are shown for all blend components (C25-type males only, N = 37).

(mean \pm SD = 61.21 \pm 3.83 %). The principal component analysis produced five principal components with eigenvalues larger than 1 (eigenvalues: 5.8, 3.8, 3.5, 2.1, 1.5), explaining 79.9% of the total variance. The discriminant analysis on these principal components significantly separated the three temperature groups (Wilks $\lambda = 0.541$, $\chi^2 = 24.3$, df = 4, p < 0.001, n = 43; Figure 3). Between 57 and 64% (average = 60.5%) of the males were correctly assigned to the temperature treatment by the discriminant analysis. Only 33% of correct classifications would be expected by chance.

A multivariate analysis of variance (MANOVA) was conducted with the 21 components of the pheromone gland extracts

to elucidate the contribution of the individual components of the pheromone blend to the differences between rearing temperatures (Table 1). Since several components differ significantly in their relative amount between the two chemotypes (Kroiss et al. 2006), only males of the C_{25} -type (n = 37) were included in this analysis. The MANOVA revealed a temperature effect significant on composition of the marking pheromone (p = 0.035, Pillai's trace = 1.453, F = 1.896). Ten of the 21 components (five with and five functional groups) without differed significantly in their relative amounts among temperature groups (Table 1).

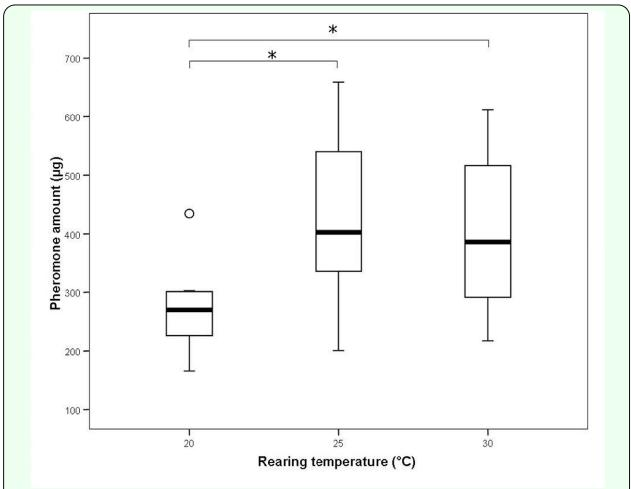


Figure 2. Absolute marking pheromone amount (in !g) of adult *Philanthus triangulum* males reared at different temperatures ($N_{20^{\circ}} = 7$, $N_{25^{\circ}} = 22$, $N_{30^{\circ}} = 14$; * significant at p < 0.05). Bold lines represent medians, boxes comprise the interquartile range, and whiskers indicate minimum and maximum values, except outliers, which are represented by circles. High quality figures are available online.

To test whether the temperature dependent changes in pheromone composition show a trend with regard to the size of the molecules, a correlation analysis of the molecular weight of each component and the ratio of its relative amounts at 20 and 30° C was conducted (Figure 4). The analysis showed a significant negative correlation (Pearson correlation, correlation coefficient r = -0.67; p = 0.001). Thus, males reared at a low temperature (20° C) exhibited significantly higher relative amounts of components with low molecular weights, while the blend of males reared at a high temperature (30° C) contained higher amounts of the hydrocarbons with higher molecular weights. The same effect was found if the hydrocarbon chain length (number of C atoms) was used instead of the molecular weights (Pearson correlation, correlation coefficient r = -0.72; p < 0.001).

Discussion

Life history traits

Larvae reared under higher ambient temperatures exhibited significantly shorter development times and lower mortalities than those kept under low-temperature conditions. Such negative correlations between temperature and development time have been described for numerous insect species (Ratte 1984) and have also been found in earlier studies on P. triangulum (Strohm 2000). This effect is generally ascribed to the temperaturedependence of basal biochemical processes (Schmidt-Nielsen 1999). The temperature tolerance of an organism follows an optimum curve (Ratte 1984; Schmidt-Nielsen 1999), and deviations from the ideal temperature range lead to developmental stress or can be lethal. Generally, a short development time is advantageous, because it

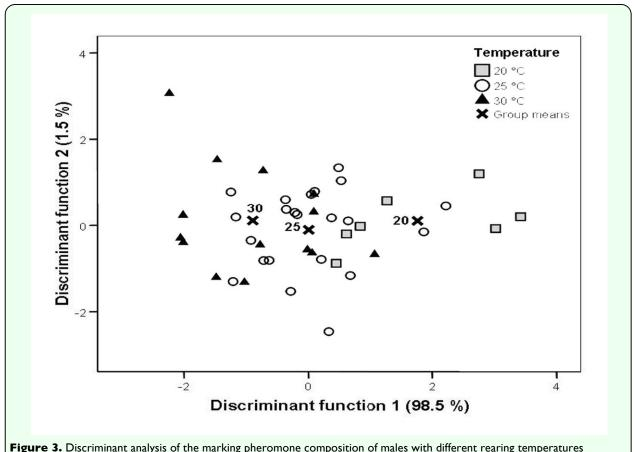


Figure 3. Discriminant analysis of the marking pheromone composition of males with different rearing temperatures (squares: 20° C, n = 7; circles: 25° C, n = 22; triangles: 30° C, n = 14). High quality figures are available online.

might reduce the mortality risk in the vulnerable larval stage (Sibly and Calow 1986). Selection for a fast development is likely to be particularly strong in P. triangulum, because the larvae are exposed to a high density of pathogenic microorganisms in their subterranean brood cells and, thus, face a high risk of bacterial or fungal infestation (Strohm and Linsenmair 1998, 2001; Kaltenpoth et al. 2005; Herzner and Strohm 2007). P. triangulum females in Central Europe strongly prefer areas with favourable climatic conditions (i.e. warm places with high solar irradiation) for nesting (Olberg 1953; Rathmayer 1962) and this is likely to reduce larval development times and enhance the survival probability of the offspring. Additionally, short larval development times may allow the emergence of a second generation in one flight season.

Amount of pheromone gland content

The results suggest that low larval rearing temperatures cause a reduction in the quantity of pheromone gland contents of adult P. triangulum males. Males reared at 20° C possessed significantly less marking pheromone than those reared at 25 and 30° C, and this effect was not caused by differences in body size. Suboptimal developmental conditions probably lead to competing processes for limited energetic resources causing a higher investment into traits important for current survival, such as immunocompetence, at the expense of future reproductive traits (Ratte 1984; Zwaan et al. 1992; Landete-Castillejos et al. 2002; Buchanan et al. 2003; Kemp and Rutowski 2007). For example, the number pheromone gland cells (Göttler and Strohm 2008) could be reduced when males are

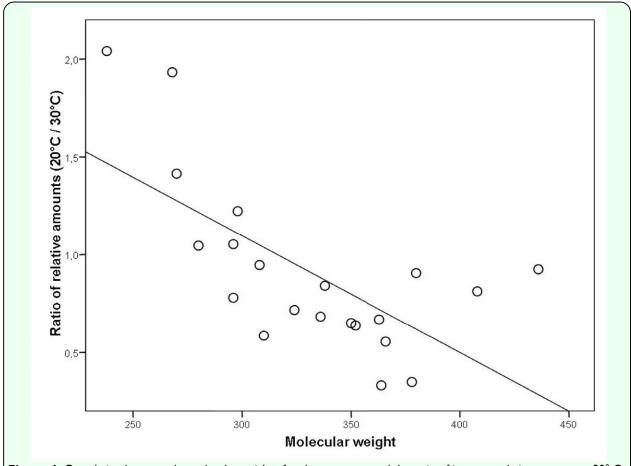


Figure 4. Correlation between the molecular weight of each component and the ratio of its mean relative amounts at 20° C and 30° C. High quality figures are available online.

confronted with developmental stress, resulting in reduced pheromone production.

In P. triangulum, the characteristics of the male sex pheromone and gland morphology suggest that pheromone quantity probably is a crucial factor for male reproductive success. First, regarding the huge amount of gland content applied to the territory, the pheromone constitutes an exaggerated signal targeted at the females' sensory sensitivity (Herzner et al. 2005). The conspicuousness of a male territory for females is probably positively correlated with the amount of secretion applied to the territory. Thus, sexual selection may promote a high rate of pheromone production. Second, the gland tissues involved in the production and the storage of the pheromone are greatly enlarged, and details of their morphology suggest a high level of metabolic activity (Göttler and Strohm 2008). There is evidence that territory owners deplete most of their marking pheromone over their daily activity period and that they replenish the stores overnight (E. Strohm, unpublished data). Thus, the amount of gland content available to a male probably limits its ability to scent mark its territory and to attract receptive females. Most substances applied to the substrate are quite long-lasting (J. Kroiss, unpublished data), but independent of the degree of volatilization of different components, males that are able to produce larger amounts of pheromone within a given time probably have a selective advantage because the more pheromone that is applied the more conspicuous or attractive will it be for females. Correlations between pheromone production and male reproductive success have been shown for several other insect taxa (e.g. Löfstedt et al. 1990; Droney and Hock 1998).

Composition of the pheromone gland content

There was a significant influence of the larval rearing temperature on the composition of the pheromone gland content of adult male P. triangulum. These changes in composition were gradual, and there was no loss or addition of components. Although there was a broad overlap between the blends of males reared at 20, 25, and 30° C, the three groups were significantly separated by a discriminant analysis (Figure 3). The relative amounts of about half of the components of the marking pheromone differed significantly among groups (Table 1). Interestingly, changes in the relative amounts of the components with the rearing temperature were correlated with the molecule size of the substances with higher temperatures leading to an increase in the proportions of long chained components (Figure 4). Thus, there is a predictable trend in the temperature dependent variation of the composition of the marking pheromone.

Changes in the ratio of pheromone components due to different larval rearing temperatures have been described for the moth Phtorimaea operculella (Lepidoptera: Gelechiidae; Ono 1993). This effect has been ascribed to physiological limitations and different temperature dependencies of enzymes involved. In contrast to the P. triangulum, however, in P. operculella, the females are the pheromone-producing sex, as is the case in most moth species (Svensson 1996).

Since sexual signals produced by males and females are subjected to considerably different selection pressures (Phelan 1992, 1997), the fitness consequences of temperature-induced changes in pheromone composition are expected to differ between the sexes as well. Due to asymmetric parental investment

(Andersson 1994), females should be more discriminating than males when choosing a mating partner. The influence of larval conditions on the composition of the male sex pheromone potentially provides information for female choice. There are several possibilities why it might be beneficial for a female to choose a male with regard to its rearing temperatures. First, a male that developed at an optimal temperature might be healthier and more fertile than others, thereby potentially providing direct benefits, such as more viable sperm, to females. Second, assuming that ideal nesting sites are limited (Strohm et al. 2001), only competitively superior females might be able to defend such sites. Thus, choosing a male whose pheromone indicates optimal temperatures during development might be beneficial for a female since this male may carry high quality alleles that it inherited from its mother.

The results of this study show that the temperature during larval development has a significant effect on the amount and composition of the marking pheromone of adult male *P. triangulum*. These changes may reflect physiological constraints and competing processes for limited energetic resources during early development. To the authors' knowledge, this is the first study on the effects of developmental temperature on amount and composition of the pheromone gland content in a species with a male sex pheromone. The enormous importance and widespread distribution of chemical signals as well as the potentially high information content of male sex pheromones and its implications for female mate choice decisions call for further studies on the impact of developmental conditions on pheromone characteristics.

Acknowledgements

We would like to thank the Evangelisches Studienwerk e.V. Villigst for financial support through a PhD fellowship for K Roeser-Mueller. We thank Dr. Johannes Kroiss (Max Planck Institute for Chemical Ecology, Research Group Insect Symbiosis, Hans-Knöll Strasse 8, 07745 Jena, Germany) for helpful suggestions and comments on the manuscript. We acknowledge financial support from the German National Academic Foundation (Studienstiftung des Deutschen Volkes) and the Volkswagen Foundation through PhD and postdoctoral fellowships, respectively, to M Kaltenpoth. This study was partly supported by the German Science Foundation (DFG STR-532/1-2, 3).

References

Aitchison J. 1986. *The statistical analysis of compositional data*. Chapman & Hall.

Andersson M. 1994. *Sexual selection*. Princeton University Press.

Andersson M, Iwasa Y. 1996. Sexual selection. *Trends in Ecology & Evolution* 11: 53-58.

Atkinson D. 1994. Temperature and organism size - a biological law for ectotherms? *Advances in Ecological Research* 25: 1-58.

Blanckenhorn WU. 1997. Effects of temperature on growth, development and diapause in the yellow dung fly - against all the rules? *Oecologia* 111: 318-324.

Buchanan KL, Spencer KA, Goldsmith AR, Catchpole CK. 2003. Song as an honest signal of past developmental stress in the European starling (*Sturnus vulgaris*). *Proceedings of the*

Royal Society of London Series B 270: 1149-1156.

Clark DC, DeBano SJ, Moore AJ. 1997. The influence of environmental quality on sexual selection in *Nauphoeta cinerea* (Dictyoptera: Blaberidae). *Behavioral Ecology* 8: 46-53.

Collins RD, Cardé RT. 1985. Variation in and heritability of aspects of pheromone production in the pink bollworm moth, *Pectinophora gossypiella* (Lepidoptera: Gelechiidae). *Annals of the Entomological Society of America* 78: 229-234.

Conner WE, Roach B, Benedict E, Meinwald J, Eisner T. 1990. Courtship pheromone production and body size as correlates of larval diet in males of the arctiid moth, *Utetheisa ornatrix. Journal of Chemical Ecology* 16: 543-552.

Droney DC, Hock MB. 1998. Male sexual signals and female choice in *Drosophila grimshawi* (Diptera: Drosophilidae). *Journal of Insect Behavior* 11: 59-71.

Eisner T, Meinwald J. 1995. The chemistry of sexual selection. *Proceedings of the National Academy of Sciences of the USA* 92: 50-55.

Evans HE, O'Neill KM. 1988. *The natural history and behavior of North American beewolves*. Cornell University Press.

Göttler W, Kaltenpoth M, Herzner G, Strohm E. 2007. Morphology and ultrastructure of a bacteria cultivation organ: The antennal glands of female European beewolves, *Philanthus triangulum* (Hymenoptera, Crabronidae). *Arthropod Structure & Development* 36: 1-9.

Göttler W, Strohm E. 2008. Mandibular glands of male European beewolves, *Philanthus triangulum* (Hymenoptera,

Crabronidae). *Arthropod Structure & Development* 37: 363-371.

Herzner G, Göttler W, Kroiss J, Purea A, Webb AG, Jakob PM, Rossler W, Strohm E. 2007. Males of a solitary wasp possess a postpharyngeal gland. *Arthropod Structure & Development* 36: 123-133.

Herzner G, Schmitt T, Heckel F, Schreier P, Strohm E. 2006. Brothers smell similar: variation in the sex pheromone of male european beewolves *Philanthus triangulum* F. (Hymenoptera: Crabronidae) and its implication for inbreeding avoidance. *Biological Journal of the Linnean Society* 89: 433-442.

Herzner G, Schmitt T, Linsenmair KE, Strohm E. 2005. Prey recognition by females of the European beewolf and its potential for a sensory trap. *Animal Behaviour* 70: 1411-1418.

Herzner G, Strohm E. 2007. Fighting fungi with physics: Food wrapping by a solitary wasp prevents water condensation. *Current Biology* 17: 46-47.

Johansson BG, Jones TM. 2007. The role of chemical communication in mate choice. *Biological Reviews* 82: 265-289.

Jones TM, Hamilton JGC. 1998. A role for pheromones in mate choice in a lekking sandfly. *Animal Behaviour* 56: 891-898.

Jones TM, Quinnell RJ, Balmford A. 1998. Fisherian flies: benefits of female choice in a lekking sandfly. *Proceedings of the Royal Society of London Series B* 265: 1651-1657.

Kaltenpoth M, Göttler W, Dale C, Stubblefield JW, Herzner G, Roeser-Mueller K, Strohm E. 2006. '*Candidatus* Streptomyces philanthi', an endosymbiotic streptomycete in the antennae of *Philanthus* digger wasps. *International Journal of Systematic and Evolutionary Microbiology* 56: 1403-1411.

Kaltenpoth M, Göttler W, Herzner G, Strohm E. 2005. Symbiotic bacteria protect wasp larvae from fungal infestation. *Current Biology* 15: 475-479.

Kaltenpoth M, Kroiss J, Strohm E. 2007. The odor of origin: Kinship and geographical distance are reflected in the marking pheromone of male beewolves (*Philanthus triangulum* F., Hymenoptera, Crabronidae). *BMC Ecology* 7:

Kaltenpoth M, Strohm E. 2006. The scent of senescence: Age-dependent changes in the composition of the marking pheromone of male European beewolves (*Philanthus triangulum*, Hymenoptera, Crabronidae). *Journal of Insect Science* 6: 20. Available online at: http://insectscience.org/6.20

Kemp DJ, Rutowski RL. 2007. Condition dependence, quantitative genetics, and the potential signal content of iridescent ultraviolet butterfly coloration. *Evolution* 61: 168-183.

Kroiss J, Schmitt T, Schreier P, Strohm E, Herzner G. 2006. A selfish function of a "social" gland? A postpharyngeal gland functions as a sex pheromone reservoir in males of the solitary wasp *Philanthus triangulum*. *Journal of Chemical Ecology* 32: 2763-2776.

Kroiss J, Lechner K, Strohm E. 2010. Male territoriality and mating system of the European beewolf *Philanthus triangulum* F. (Hymenoptera, Crabronidae) – evidence for a "hot-spot" lek polygyny. *Journal of Ethology* 28: 295-304 doi: 10.1007/s10164-009-0185-5

Landete-Castillejos T, Garcia A, Gomez JA, Laborda J, Gallego L. 2002. Effects of nutritional stress during lactation on immunity costs and indices of future reproduction in Iberian red deer (*Cervus elaphus hispanicus*). *Biology of Reproduction* 67: 1613-1620.

Löfstedt C, Vickers NJ, Baker TC. 1990. Courtship, pheromone titer and determination of the male mating success in the oriental fruit moth, *Grapholita molesta* (Lepidoptera, Tortricidae). *Entomologia Generalis* 15: 121-125.

Marco A, Chivers DP, Kiesecker JM, Blaustein AR. 1998. Mate choice by chemical cues in western redback (*Plethodon vehiculum*) and Dunn's (*P. dunni*) salamanders. *Ethology* 104: 781-788.

Martín J, López P. 2000. Chemoreception, symmetry and mate choice in lizards. *Proceedings of the Royal Society of London Series B* 267: 1265-1269.

Møller AP, Alatalo RV. 1999. Good-genes effects in sexual selection. *Proceedings of the Royal Society of London Series B* 266: 85-91.

Møller AP, Swaddle JP. 1997. *Asymmetry, developmental stability and evolution*. Oxford University Press.

Moore AJ. 1997. The evolution of social signals: morphological, functional, and genetic integration of the sex pheromone in *Nauphoeta cinerea*. *Evolution* 51: 1920-1928.

Nabeta FH, Nakai M, Kunimi Y. 2005. Effects of temperature and photoperiod on the development and reproduction of *Adoxophyes honmai* (Lepidoptera: Tortricidae). *Applied Entomology and Zoology* 40: 231-238.

Olberg G. 1953. *Der Bienenfeind Philanthus*. Geest & Portig.

Ono T. 1993. Effect of rearing temperature on pheromone component ratio in potato tuberworm moth, *Phthorimaea operculella*, (Lepidoptera, Gelechiidae). *Journal of Chemical Ecology* 19: 71-81.

Ono T. 1994. Effect of temperature on biosynthesis of sex-pheromone components in potato tuberworm moth, *Phthorimaea operculella* (Lepidoptera, Gelechiidae). *Journal of Chemical Ecology* 20: 2733-2741.

Paterson HEH. 1985. The recognition concept of species. In: Vrba ES, editor. *Species and speciation*. pp. 21-30. Transvaal Museum.

Penn D, Potts WK. 1998. Chemical signals and parasite-mediated sexual selection. *Trends in Ecology & Evolution* 13: 391-396.

Phelan PL. 1992. Evolution of sex pheromones and the role of asymmetric tracking. In: Roitberg BD, Isman MB, editors. *Insect chemical ecology: An evolutionary approach*. Chapman and Hall.

Phelan PL. 1997. Evolution of mate-signaling in moths: Phylogenetic considerations and predictions from the asymmetric tracking hypothesis. In: Choe JC, Crespi BJ, editors. *The evolution of mating systems in insects and arachnids*. Cambridge University Press.

Raina AK. 2003. Pheromone production in corn earworm: Effect of temperature and humidity. *Southwestern Entomologist* 28: 115-120.

Rathmayer W. 1962. Das Paralysierungsproblem beim Bienenwolf Philanthus triangulum F. (Hymenoptera, Sphecidae). Zeitschrift für vergleichende Physiologie 45: 413-462.

Ratte HT. 1984. Temperature and insect development. In: Hoffman KH, editor.

Environmental physiology and biochemistry. Springer Verlag.

Reusch TBH, Haberli MA, Aeschlimann PB, Milinski M. 2001. Female sticklebacks count alleles in a strategy of sexual selection explaining MHC polymorphism. *Nature* 414: 300-302.

Roelofs WL, Rooney AP. 2003. Molecular genetics and evolution of pheromone biosynthesis in Lepidoptera. *Proceedings of the National Academy of Sciences of the USA* 100: 9179-9184.

Sappington TW, Taylor OR. 1990a. Genetic sources of pheromone variation in *Colias eurytheme* (Lepidoptera, Pieridae) butterflies. *Journal of Chemical Ecology* 16: 2755-2770.

Sappington TW, Taylor OR. 1990b. Developmental and environmental sources of pheromone variation in *Colias eurytheme* butterflies (Lepidoptera, Pieridae). *Journal of Chemical Ecology* 16: 2771-2786.

Schmidt-Nielsen K. 1999. *Physiologie der Tiere*. Spektrum Verlag.

Schmitt T, Herzner G, Weckerle B, Schreier P, Strohm E. 2007. Volatiles of foraging honeybees *Apis mellifera* (Hymenoptera: Apidae) and their potential role as semiochemicals. *Apidologie* 38: 164-170.

Schmitt T, Strohm E, Herzner G, Bicchi C, Krammer G, Heckel F, Schreier P. 2003. (S)-2,3-dihydrofarnesoic acid, a new component in cephalic glands of male European beewolves *Philanthus triangulum*. *Journal of Chemical Ecology* 29: 2469-2479.

Sheck AL, Groot AT, Ward CM, Gemeno C, Wang J, Brownie C, Schal C, Gould F. 2006. Genetics of sex pheromone blend differences between *Heliothis virescens* and *Heliothis*

subflexa: A chromosome mapping approach. *Journal of Evolutionary Biology* 19: 600-617.

Sibly RM, Calow P. 1986. Why breeding early is always worthwhile. *Journal of Theoretical Biology* 123: 311-319.

Simon-Thomas RT, Poorter EPR. 1972. Notes on the behavior of males of *Philanthus triangulum* (F.) (Hymenoptera, Sphecidae). *Tijdschrift voor Entomologie* 115: 141-151.

Strohm E. 2000. Factors affecting body size and fat content in a digger wasp. *Oecologia* 123: 184-191.

Strohm E. 1995. Allokation elterlicher Investitionen beim Europäischen Bienenwolf Philanthus triangulum F. (Hymenoptera, Sphecidae). Verlag Köster.

Strohm E, Laurien-Kehnen C, Bordon S. 2001. Escape from parasitism: Spatial and temporal strategies of a sphecid wasp against a specialised cuckoo wasp. *Oecologia* 129: 50-57.

Strohm E, Lechner K. 2000. Male size does not affect territorial behaviour and life history traits in a sphecid wasp. *Animal Behaviour* 59: 183-191.

Strohm E, Linsenmair KE. 2001. Females of the European beewolf preserve their honeybee prey against competing fungi. *Ecological Entomology* 26: 198-203.

Strohm E, Linsenmair KE. 2000. Allocation of parental investment among individual offspring in the European beewolf *Philanthus triangulum* F. (Hymenoptera: Sphecidae). *Biological Journal of the Linnean Society* 69: 173-192.

Strohm E, Linsenmair KE. 1998. Temperature dependence of provisioning behaviour and

investment allocation in the European beewolf *Philanthus triangulum* F. *Ecological Entomology* 23: 330-339.

Strohm E, Linsenmair KE. 1997. Low resource availability causes extremely malebiased investment ratios in the European beewolf, *Philanthus triangulum* F. (Hymenoptera, Sphecidae). *Proceedings of the Royal Society of London Series B* 264: 423-429.

Strohm E, Linsenmair KE. 1995. Leaving the cradle - how beewolves (*Philanthus triangulum* F.) obtain the necessary spatial information for emergence. *Zoology* 98: 137-146.

Svensson M. 1996. Sexual selection in moths: The role of chemical communication. *Biological Reviews* 71: 113-135.

Tillman JA, Seybold SJ, Jurenka RA, Blomquist GJ. 1999. Insect pheromones - an overview of biosynthesis and endocrine regulation. *Insect Biochemistry and Molecular Biology* 29: 481-514.

Wagner WE, Harper CJ. 2003. Female life span and fertility are increased by the ejaculates of preferred males. *Evolution* 57: 2054-2066.

Zwaan BJ, Bijlsma R, Hoekstra RF. 1992. On the developmental theory of aging. 2. The effect of developmental temperature on longevity in relation to adult body size in *Drosophila melanogaster*. *Heredity* 68: 123-130.