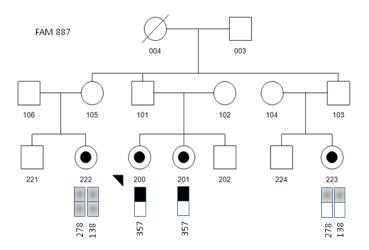
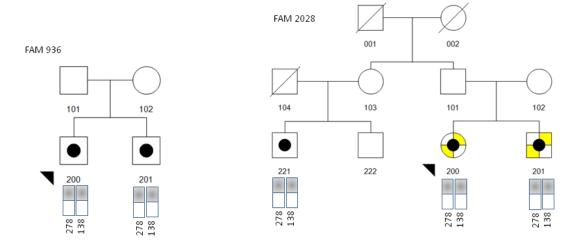
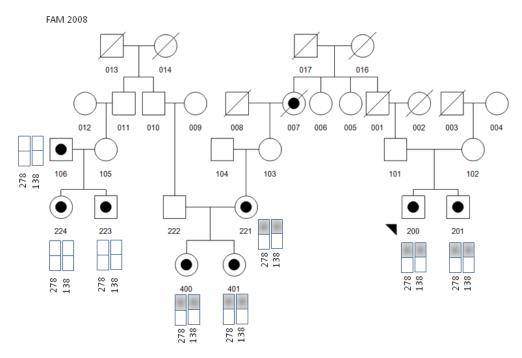
Supplementary Figure 1. AP Families with EPHA7 variants consistent with linkage. EPHA7 variants are indicated below affected subjects with filled boxes (grey or black) indicating typing for variants at codons Ile138Val, Pro278Ser or Asn357Ser, as indicated. Note that subject 877-222 is homozygous for variants 138Val and 278Ser.



Suppl Fig 1A



Suppl Fig 1B



Suppl Fig 1C