# The Role of bZIP Transcription Factors in Green Plant Evolution: Adaptive Features Emerging from Four Founder Genes

# Luiz Gustavo Guedes Corrêa<sup>1,2,3</sup>, Diego Mauricio Riaño-Pachón<sup>2,4</sup>, Carlos Guerra Schrago<sup>5</sup>, Renato Vicentini dos Santos<sup>1</sup>, Bernd Mueller-Roeber<sup>2,3</sup>, Michel Vincentz<sup>1</sup>\*

Centro de Biologia Molecular e Engenharia Genética, Departamento de Genética e Evolução, Instituto de Biologia, Universidade Estadual de Campinas, Campinas, Brazil,
Department of Molecular Biology, University of Potsdam, Potsdam-Golm, Germany, 3 Cooperative Research Group, Max-Planck Institute of Molecular Plant Physiology,
Potsdam-Golm, Germany, 4 GabiPD Team, Bioinformatics Group, Max-Planck Institute of Molecular Plant Physiology, Potsdam-Golm, Germany, 5 Laboratório de
Biodiversidade Molecular, Departamento de Genética, Universidade Federal do Rio de Janeiro, Rio de Janeiro, Brazil

# Abstract

**Background:** Transcription factors of the basic leucine zipper (bZIP) family control important processes in all eukaryotes. In plants, bZIPs are regulators of many central developmental and physiological processes including photomorphogenesis, leaf and seed formation, energy homeostasis, and abiotic and biotic stress responses. Here we performed a comprehensive phylogenetic analysis of bZIP genes from algae, mosses, ferns, gymnosperms and angiosperms.

*Methodology/Principal Findings:* We identified 13 groups of bZIP homologues in angiosperms, three more than known before, that represent 34 Possible Groups of Orthologues (PoGOs). The 34 PoGOs may correspond to the complete set of ancestral angiosperm bZIP genes that participated in the diversification of flowering plants. Homologous genes dedicated to seed-related processes and ABA-mediated stress responses originated in the common ancestor of seed plants, and three groups of homologues emerged in the angiosperm lineage, of which one group plays a role in optimizing the use of energy.

*Conclusions/Significance:* Our data suggest that the ancestor of green plants possessed four bZIP genes functionally involved in oxidative stress and unfolded protein responses that are bZIP-mediated processes in all eukaryotes, but also in light-dependent regulations. The four founder genes amplified and diverged significantly, generating traits that benefited the colonization of new environments.

Citation: Guedes Corrêa LG, Riaño-Pachón DM, Guerra Schrago C, Vicentini dos Santos R, Mueller-Roeber B, et al. (2008) The Role of bZIP Transcription Factors in Green Plant Evolution: Adaptive Features Emerging from Four Founder Genes. PLoS ONE 3(8): e2944. doi:10.1371/journal.pone.0002944

Editor: Shin-Han Shiu, Michigan State University, United States of America

Received February 18, 2008; Accepted July 22, 2008; Published August 13, 2008

**Copyright:** © 2008 Guedes Correa et al. This is an open-access article distributed under the terms of the Creative Commons Attribution License, which permits unrestricted use, distribution, and reproduction in any medium, provided the original author and source are credited.

**Funding:** L.G.G.C. thanks the DAAD for providing a scholarship (A/04/34814). D.M.R.P. acknowledges financial support from the BMBF (FKZ 0315046). This work was supported in part by grants from the Fundação de Amparo a Ciência do Estado de São Paulo (FAPESP), Coordenação de Aperfeiçoamento de Pessoal de Nível Superior (Capes) (to L.G.G.C and M.V.), the University of Potsdam Interdisciplinary Research Centre 'Advanced Protein Technologies' (to B.M.-R.), the DAAD/DFG International PhD Programme 'Integrative Plant Science' (DAAD D/04/01336; to B.M-R.), and the Fonds der Chemischen Industrie (N° 0164389; to B.M.-R.).

Competing Interests: The authors have declared that no competing interests exist.

\* E-mail: mgavince@unicamp.br

These authors contributed equally to this work.

# Introduction

Growth and development of all organisms depend on proper regulation of gene expression. The control of transcription initiation rates by transcription factors (TF) represents one of the most important means of modulating gene expression [1–4]. TFs can be grouped into different protein families according to their primary and/or three-dimensional structure similarities in the DNA-binding and multimerization domains [4–6]. The interplay between the amplification of the ancestral repertoire of TFs, the emergence of new TFs, the combination of protein domains and sequence divergence constitutes an important driving force towards the evolution of organismic complexity [7–10]. Understanding the detailed evolutionary history of these TFs and their corresponding functions is therefore crucial to reveal the changes and/or innovations in transcriptional regulatory circuits that underlie the biological diversity found among eukaryotes.

Large scale genomic comparisons revealed that angiosperm TF families undergo more intense gene expansion when compared to animals and fungi, possibly reflecting the ability of flowering plants to efficiently adapt to different and unstable environmental conditions. Moreover, gene expansion rates vary among plant TF families, indicating lineage-differential specializations [11,12]. For instance, MADS-box and homeodomain families, which exert similar functions in developmental control, expanded preferentially in the angiosperm and human lineages, respectively [13,14]. Contrariwise, the basic leucine zipper (bZIP) TF family apparently expanded to a similar extent in angiosperms and humans [15]. Currently we do not well understand why individual TF families underwent differential evolutionary expansions in the different

eukaryotic lineages. Therefore, a deep evolutionary analysis of TF families including the identification of the founding (ancestral) gene sets in combination with functional assignments will greatly assist in addressing this issue [16,17].

To our knowledge, however, only four families that are present in all green plants have until today been studied in a deep evolutionary scale, Dof [18], homeodomain [19], MADS-box [20,21] and WRKY [22]. As a matter of fact, groups of orthologues, for which functional equivalence is often assumed, are rarely identified in a systematic and direct manner, with the exception of the HD-Zip class III subfamily [23,24]. It is thus often difficult to infer ancestral functions at different time points of the evolutionary process. Here we performed a comprehensive analysis of the evolutionary relationships of TFs of the green plant bZIP family; homologous and orthologous relationships among bZIP TFs were established and ancestral functions were inferred.

The bZIP TFs are characterized by a 40- to 80-amino-acid-long conserved domain (bZIP domain) that is composed of two motifs: a basic region responsible for specific binding of the TF to its target DNA, and a leucine zipper required for TF dimerization [5,25]. Genetic, molecular and biochemical analyses indicate that bZIPs are regulators of important plant processes such as organ and tissue differentiation [26-30], cell elongation [31,32], nitrogen/ carbon balance control [33,34], pathogen defence [35–40], energy metabolism [41], unfolded protein response [42,43], hormone and sugar signalling [44–47], light response [48–50], osmotic control [34,51], and seed storage protein gene regulation [52]. Initially, 50 plant bZIP proteins were classified into five families, taking into account similarities of their bZIP domain [53]. An original investigation of the complete Arabidopsis thaliana genome sequence indicated the presence of 81 putative bZIP genes [54,55]. However, further detailed studies revealed 75 to 77 bZIP proteins to be encoded by the Arabidopsis nuclear genome, representing members of ten groups of homologues [55,56].

The availability of the rice (Oryza sativa) [57,58], black cottonwood (Populus trichocarpa) [59] and Arabidopsis genomic sequences [54] provides an exciting opportunity for the large-scale investigation of the genetic bases that underlies the extensive physiological and morphological diversity amongst the two main angiosperm divisions: monocots and eudicots. A possible comparative approach involves the establishment of relationships between different genomes in a homologous gene system [60-62], in which each group of orthologues is derived from an ancestral gene that underwent numerous modifications throughout evolution, including duplication and subsequent functional diversification. Considering that all genes of a given group of orthologues have the same ancestral origin, the establishment of this classification should allow the transfer of biochemical, structural and functional information from one protein to another, inside the same group [63]. Moreover, the relationships within a group of orthologues constitute the basis for a better understanding of the evolution of ancestral functions (conservation versus neo- or sub-functionalization through duplication) [64–66].

In this study, we identified the possible non-redundant complete sets of bZIPs in rice, comprising 92 proteins, and in black cottonwood, comprising 89 proteins. These collections of bZIPs together with the 77 bZIPs from Arabidopsis [56] could be divided, based on bZIP domain and other conserved motifs similarities, into 13 groups of bZIP homologues in angiosperms, three more than previously reported [55]. The identified groups constituted a backbone for a more detailed analysis of each group, to which additional bZIP sequences reported from other plants, including those deduced from expressed sequence tags (ESTs), were added. In total, we defined 34 Possible Groups of Orthologues (PoGOs), which may represent 34 ancestral functions in angiosperms. Interestingly, one PoGO was found exclusively in monocots, whereas a Possible Group of Paralogues (PoGP) appears to be restricted to Arabidopsis.

To extend our bZIP analysis to all major lineages of green plants we additionally identified and incorporated bZIP sequences not only from two algal (*Chlamydomonas reinhardtii* [67] and *Ostreococcus tauri* [68]) and moss (*Physcomitrella patens* [69]) genomes, but also from ESTs of the ferns *Selaginella moellendorffii* and *Adiantum capillus-veneris* and the gymnosperms *Pinus taeda* and *Picea glauca*. Based on this investigation, a model for the evolution of *bZIP* genes in green plants, based on four founder genes representing an ancestral tool kit, was established. Its main points are discussed here. We also propose an updated classification of plant *bZIP* genes which should facilitate functional studies.

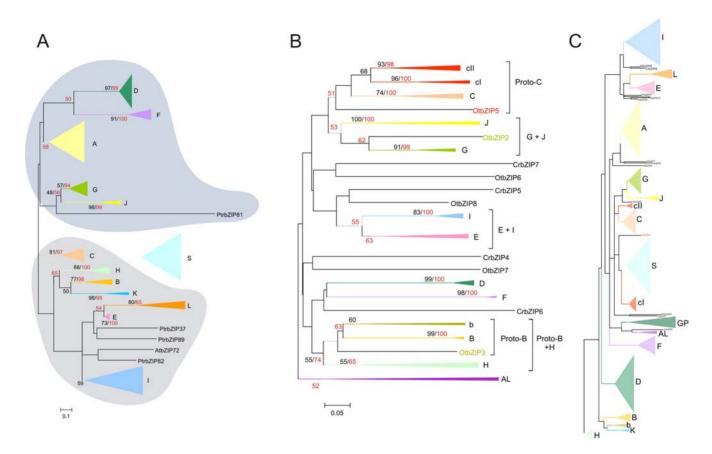
# **Results and Discussion**

#### Groups of Homologues of Angiosperm *bZIP* Genes

The Arabidopsis genome encodes for a possible complete set of 77 unique bZIP proteins, representing an update of previous results [55,56,70]. AtbZIP73 contains a premature stop codon and was thus not considered further in our analyses. As it appears to be a pseudogene it should be referred to as  $\Psi Atb ZIP73$ . Through iterated searches with tblastn and blastx algorithms, and PFAM bZIP Hidden Markov Models (HMM), we identified 92 bZIP genes in rice (Text S1a). Recently, Nijhawan et al. [71] reported the presence of 89 *bZIP* genes in rice and their phylogenetic relationship to the Arabidopsis *bZIPs*. Of the 89 bZIPs, 86 are also present in this study. Careful sequence analyses of both gene sets revealed complete sequence identity of the Os06g50480 and Os06g50830 TFs, and complete identity with TF Os06g50600 (OsbZIP14) along amino acids 1-143, indicating that these sequences were redundant in the Nijhawan et al. data set. Os03g59460 has also been identified in our studies, however, the protein it encodes contains a proline residue at the beginning of its leucine zipper, precluding dimerization [25]; thus it may not function like other known bZIPs. Despite OsbZIP24 and OsbZIP75 being classified as retrotransposons in TIGR, we included them in our analysis as they possess a standard bZIP sequence in their open reading frame. Table S1 gives a summary of this information.

We identified 89 bZIP sequences in *P. trichocarpa*, some of which were incomplete. We therefore performed a more refined analysis of genomic data sets taking into account gene structures and conserved motifs. This allowed us to resolve the entire bZIP gene sequences in nine cases (Datasets S1 and S2).

Through Neighbour-Joining (NJ) analysis of the minimum bZIP domain (44 amino acids; Text S1a) of 257 unique bZIPs from Arabidopsis, rice and black cottonwood (bZARP data set) we identified seven clusters of proteins with bootstrap support greater than or equal to 50%, defining the groups of homologous genes B, D, F, G, H, J and K. The topology of the phylogenetic tree and a bootstrap support of 50% indicate that Groups D and F are sister groups that share a common ancestor (Figures 1A and S1). Although Group A has a weaker bootstrap support in NJ analyses (34% using PAM matrix data, and 58% using p-distance values), its members were kept together for two main reasons: (i) all its member genes share a common motif in accordance with previous results from Jakoby et al. [55]; (ii) all genes but Gbf4 (AtbZIP40) and AtbZIP13 from Arabidopsis share common intron positions, suggesting a single evolutionary origin (Text S1b, and Figure S2). In Group F a clear tendency for loss of introns was observed. None of the rice bZIP genes contains introns, nor do the black cottonwood genes PtrbZIP39 and PtrbZIP40. Although PtrbZIP38 and PtrbZIP41 have introns, they lost it from the conserved basic



**Figure 1. Phylogeny of bZIP transcription factors in green plants.** (A) Model of angiosperm bZIP evolution with two large clades, one including groups A, D, F, G and J, and the other including groups B, C, E, H, I and L. Sister groups B and K, E and L, D and F, and G and J, respectively, were defined based on bootstrap support of >50%. The position of Group S could not be clearly defined. (B) Consensus tree inferred from NJ analyses of bryophyte and algal bZIP sequences. This tree reveals new evolutionary relationships among green plant bZIPs, which were not observed when the complete ViridiZIP set was analyzed. Group C appears to be related to two other groups (cl and cll) and members of these three groups are orthologues of *OtbZIP5*, constituting the Group Proto-C. Group b was identified as a sister group of Group B and genes of both groups are orthologues to the algal *OtbZIP3* gene, forming the Group Proto-B. Groups Proto-B and H have a common ancestral origin. Similarly, Groups G and J diverged from the same ancestor and are both orthologous to the algal gene *OtbZIP2*. Finally, Groups E and I show a sisterhood relation but no ancestral link to a bZIP from algae could be established. (C) Tree inferred from NJ analyses of the ViridiZIP data set (bZIPs from algae to angiosperms). This tree indicates that Group S probably originated from Proto-C, and Group K from Proto-B. Tree topology and functional data support these hypotheses. Bootstrap values were calculated from NJ analyses. Red, values obtained with p-distances and, black, with PAM matrix. doi:10.1371/journal.pone.0002944.g001

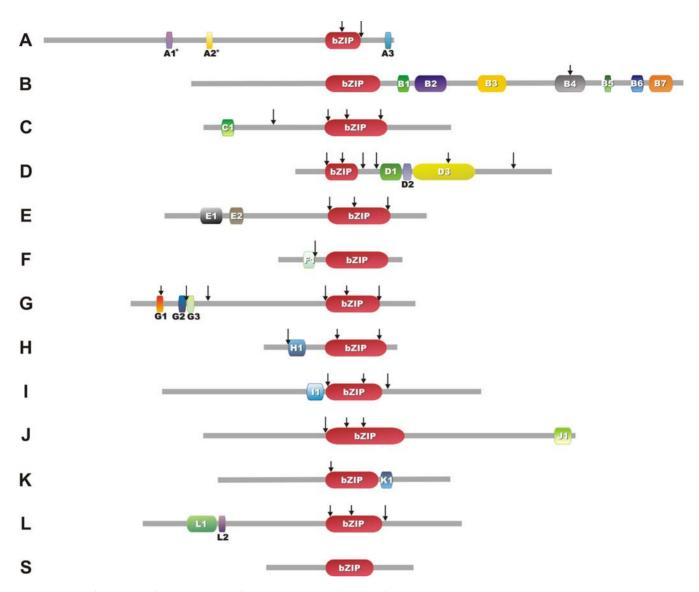
motif. The only gene that possesses an intron in this motif is AtbZIP24 from Arabidopsis.

Members of Groups A and D have a bZIP domain of only 44 amino acids. To refine our analysis we created a subset-of-bZARP (sbZARP) dataset that excluded groups A and D members but included all remaining 172 proteins with a bZIP domain of 60 amino acids (53, 60 and 59 bZIPs from Arabidopsis, rice and black cottonwood, respectively). NJ analyses revealed four new groups of homologues, Groups C, E, I and L, all supported by bootstrap values of >50% (Figure S3; note that Group L members harbor an atypical basic motif; see Figure S2, and Text S1c). The overall organization into twelve groups is further supported by the presence of at least one shared intron position among the members of each group, confirming a common ancestral origin of all its members (Figures 1A, 2 and S2). The twelve groups encompass 199 of the 257 bZIPs of the bZARP data set. Fifty-three of the remaining bZIPs (17, 17 and 19 from Arabidopsis, rice, and black cottonwood, respectively) tended to form a separate group, defined as Group S in agreement with previous data [55]. However, this group did not have significant bootstrap support. Members of Group S bZIPs share two characteristics: they harbor a long leucine zipper (eight to nine heptads) and are encoded by intron-less genes. Finally, AtbZIP72 (Arabidopsis) and PtrbZIP37, 81, 82 and 89 (black cottonwood) could not be classified into any of the above groups (Figure 1A).

In summary, our data suggest 13 groups of homologous angiosperm bZIP genes (A, B, C, D, E, F, G, H, I, J, K, L, and S), representing a unified classification of angiosperm bZIPs (Figure 3) [55,56,71]. This result is in agreement with previous analyses, but additionally revealed three new groups (J, K and L) (Figure S3). The name of each group of homologues follows the classification established by Jakoby *et al.* [55]. Similar conclusions were reached using Maximum Likelihood analyses.

# Possible Groups of Orthologues (PoGOs) in Angiosperms

We next aimed at identifying Possible Groups of Orthologues (PoGOs) among the 13 groups of homologues. By definition, each PoGO represents a group of genes that diverged from an ancestral gene through speciation and duplication. Members of a given PoGO typically have closely related biological functions, and this allows making predictions for poorly characterized genes and rationalizes functional studies of the proteins they encode [72]. PoGOs also establish a basis for the definition of functional



**Figure 2. Motifs conserved in angiosperm bZIPs.** A summary of the motif sequences is given in Table S2. Arrows indicate intron positions conserved among most members of each group. Representative bZIP sizes and positions of conserved motifs are shown. (\*) Group A has two motifs (A1 and A2), that are important putative kinase phosphorylation sites involved in ABA responses. Both motifs appear to be conserved in most members of this group of homologues, except for OsbZIP8, 13, 14 and 15, and PtrbZIP5 and 10, which lack motif A1. The same sequences and also PtrbZIP9 lack motif A2. Due to the lack of complete sequences, no structures are shown for Groups AL, GP, b, cl and cll. doi:10.1371/journal.pone.0002944.g002

diversification among genes. Here, we identified PoGOs by NJ analysis of each group of homologues separately, using the criteria defined in Material and Methods. To optimize the resolution of the evolutionary relationships, alignment lengths were extended by including conserved motifs specific to each group of homologues (Figure 2, and Table S2). Additionally, 636 further bZIP sequences, 260 from eudicots and 376 from monocots (Table S3), were extracted from EST databases. These new bZIPs were included in the respective groups of homologous genes according to their tblastn best matches against members of an upgraded Angiotot dataset that contained the rice and black cottonwood bZIPs.

Our analysis revealed 31 PoGOs distributed among Groups A to L (Figures 3 and S4, S5, S6, S7, S8, S9, S10, S11, S12, S13, S14 and S15). In all PoGOs except D2, at least one black cottonwood bZIP sequence could be included (Figure 3) further supporting the organization into PoGOs. The lack of a black cottonwood bZIP gene in PoGO D2 could be due to an absence of such a gene in its

genome or to incomplete genome sequence availability. Osb-ZIP24, PtrbZIP86, 87 and 88 lack some of the motifs conserved in Group D members and were therefore assigned to the PoGO to which they showed the highest overall sequence similarity (as identified through blastp analysis).

We identified only one eudicot-monocot PoGO, S1, in Group S (Figure S16). The remaining sequences could be clustered into three PoGOs each restricted to either eudicots (SE1, SE2 and SE3) or monocots (SM1, SM2 and SM3) (Figure S16). Arabidopsis bZIP TFs of groups SE2 and SE3 are involved in energy metabolism and hypoosmolarity signaling (Table S4) further supporting the evolutionary relationship deduced from the phylogenetic analysis. Similarly, SM2 members play a role in cold signaling (Table S4), thus providing function-based support also for this group. Although further efforts to more precisely uncover the relationship between the three monocot (SM1, SM2 and SM3) and eudicot (SE1, SE2 and SE3) groups of orthologues

GenBank

Synonym

Gene code

bZIP no.	Gene code	Synonym	GenBank	
OsbZIP1	Os03g20650		CHARLES CONTROL	
OsbZIP2	Os07g48660		AK103188	
OsbZIP3	Os01g59760	DPBF3		
OsbZIP4	Os05g41070	AREB3os	AK063398	
AtbZIP12	At2g41070	DPBF4	AF334209	
AtbZIP66 PtrbZIP8	At3g56850 754658	AREB3	AB017162	
PtrbZIP13	549022			PoGO A1
PtrbZIP14	558204			
PtrbZIP15	560286			
PtrbZIP16	808328			
PtrbZIP17	770717			
PtrbZIP18	803082			
PtrbZIP19	594286			
OsbZIP8	Os09g36910		AK061086	
OsbZIP13 OsbZIP14	Os02g58670 Os06g50600		AK108991	
OsbZIP15	Os08g43600		AR100331	
AtbZIP14	At4g35900	FD	BN000021	B-00-40
AtbZIP15	At5g42910		AJ419599	PoGO A2
AtbZIP27	At2g17770	FDP	BN000022	
PtrbZIP5	550249			
PtrbZIP9	818828			
PtrbZIP10	642918	0050	41/007040	
OsbZIP5	Os01g64730	OSE2	AK067919	
OsbZIP6 AtbZIP13	Os05g36160 At5g44080	OSE2-like	AK120656 BN000023	and the second second
AtbZIP40	At1g03970	GBF4	U01823	PoGO A3
PtrbZIP11	651568	1		
PtrbZIP12	754448		AND MARKED AND THE	
OsbZIP7	Os01g64000	ABI5-2	AK070998	
AtbZIP39	At2g36270	ABI5	AF334206	
AtbZIP67	At3g44460	DPBF2	AJ419600	Pogo A4
PtrbZIP6	767006			
PtrbZIP7 OsbZIP9	801922 Os09g28310	ABI5os	AK065873	
OsbZIP10	Os08g36790	TRAB1	NM001068553	
OsbZIP11	Os02g52780		AK072062	
OsbZIP12	Os06g10880		AK103188	
AtbZIP35	At1g49720	ABF1	AF093544	
AtbZIP36	At1g45249	ABF2	AF093545	PoGO A5
AtbZIP37	At4g34000	ABF3	AF093546	1000110
AtbZIP38	At3g19290	ABF4	AF093547	
PtrbZIP1 PtrbZIP2	551849 677861			
PtrbZIP3	267872			
PtrbZIP4	767577			
OsbZIP16	Os07g44950		AK121898	
OsbZIP10 OsbZIP17	Os05g34050		AK073142	
AtbZIP17	At2g40950		AV441374	
AtbZIP28	At3g10800		AJ419850	PoGO B1
AtbZIP49	At3g56660		AJ419851	
PtrbZIP20	255215			
OsbZIP22	Os03g58250	REB	AB021736	
OsbZIP23	Os07g08420	RISBZ1	AB053472	
AtbZIP63	At5g28770	BZO2H3		PoGO C1
PtrbZIP24	294737			-
PtrbZIP25	729825	RBZO2H		
OsbZIP18 AtbZIP10	Os12g40920 At4g02640	BZO2H1		
AtbZIP10 AtbZIP25	At3g54620	BZO2H1 BZO2H4		PoGO C2
PtrbZIP22	551106			
PtrbZIP23	559630			
OsbZIP19	Os02g07840	RISBZ4	AB053473	
OsbZIP20	Os02g16680	RITA1	L34551	
OsbZIP21	Os06g45140	RISBZ5	AB053474	PoGO C3
AtbZIP9 PtrbZIP21	At5g24800 271607	BZO2H2	AF310223	
OsbZIP24*	Os02g22280		AK103347	
OsbZIP25	Os09g10840		AVIONITI	
OsbZIP26 OsbZIP27	Os09g31390 Os06g41100		AK103174	
OsbZIP27 OsbZIP28	Os06g41100 Os02g10140			PoGO D1
AtbZIP65	At5g06839		AJ314787	
PtrbZIP32	272608			
PtrbZIP86*	255651			
OsbZIP29	Os01g64020		AK101903	
OsbZIP30	Os05g37170		AK109520	and the second
OsbZIP35	Os11g05480	701 0	AK102690	Pogo D2
OsbZIP36	Os12g05680	TGA-2.1	AK101620	
AtbZIP21 OsbZIP32	At1g08320 Os08g07970	STGA	AJ314757 AK107028	
OsbZIP32 OsbZIP37	Os08g07970 Os04g54474	GHGA	AK066906	
AIDZIP22	At1g22070	TGA3	L10209	
AlbZIP47	At5g65210	TGA1	X68053	
AIbZIP50	At1g77920	TGA7	AJ315736	PoGO D3
AtbZIP57	At5g10030	OBF4	X69899	
PtrbZIP26	207609			
PtrbZIP27	217692			
PtrbZIP28 PtrbZIP29	716556 830210			
UULI 20	030210			

bZIP no.	Gene code	Synonym	GenBank	bZIP no.
OsbZIP31	Os06g15480		AK109719	OsbZIP73
AtbZIP46	At1g68640	PAN	AE111711	OsbZIP75
PtrbZIP30	564507		PoGO E	AtbZIP62
PtrbZIP88*	769678			PtrbZIP60
OsbZIP33	Os03g20310	NIE1	AB051294	
OsbZIP34	Os07g48820	NIF2	AB051295	OsbZIP74
OsbZIP38	Os01g59350	NIE4	AB051297	AtbZIP60
		DOLLAR.	HBUSTEDT	PtrbZIP61
OsbZIP39 OsbZIP40	Os05g41280	NIF3	AB051296	OsbZIP44
	Os01g17260			O-L-TID45
AtbZIP20	At5g06950	TGA2	D10042 PoGO E	AtbZIP77
AtbZIP26	At5g06960	HBP-1b	X69900	PtrbZIP83
AtbZIP45	At3g12250	TGA6	AJ320540	PtrbZIP84
PtrbZIP31	712010			OsbZIP46
PtrbZIP33	825048			OsbZIP40
PtrbZIP87*	652586			
OsbZIP41	Os01g55150		AK108553	AtbZIP76 AtbZIP78
OsbZIP42	Os01g11350	RF-2b like	AK100944	
OsbZIP43	Os02g14910			PtrbZIP85
AtbZIP34	At2g42380		AY074657	OsbZIP88
AtbZIP61	At3g58120		AF401300 PoGO E	OsbZIP89
PtrbZIP34	582775			OsbZIP90
PtrbZIP35	836130			OsbZIP91
PtrbZIP36	176347			OsbZIP92
				AtbZIP3
OsbZIP49	Os01g58760			AtbZIP8
OsbZIP50	Os05g41540		AK104986	AtbZIP42
OsbZIP51	OsIFCC032062		BX000502	AtbZIP43
OsbZIP52	Os11g04390		AK103113 PoGO F	AtbZIP48
AtbZIP24	At3g51960		AI994442	AtbZIP58
PtrbZIP40	554977			AtbZIP38
PtrbZIP41	812021			AtbZIP70
OsbZIP48	Os06g50310		AK071639	
AtbZIP19	At4g35040		N65677	PtrbZIP72
AtbZIP23	At2g16770		AV544638 PoGO F	PtrbZIP77
PtrbZIP38	648793			PUDZIP76
PtrbZIP39	649217			PtrbZIP79
and the second se			The second s	PtrbZIP80
OsbZIP53	Os01g46970	OSBZ8	U42208	AtbZIP4
OsbZIP54	Os05g49420	Gbf	AK065440	AtbZIP5
AtbZIP54	At4g01120	GBF2	AF053228 PoGO 0	AtbZIP6
AtbZIP55	At2g46270	GBF3	U51850	AtbZIP7
PtrbZIP42	244814			PtrbZIP73
PtrbZIP43	411188			PtrbZIP74
OsbZIP56	Os03g13614	HBP-1a	AK066563	PtrbZIP75
AtbZIP41	At4g36730	GBF1	X63894 Page 6	PtrbZIP76
			PoGO C	AtbZIP2
PtrbZiP44	424322			
PtrbZIP44 PtrbZIP45	424322 719452			
PtrbZIP45	719452			AtbZIP11
PtrbZIP45 OsbZIP57	719452 Os02g03580	os7IP-1a	AK112009 PoGO 0	AtbZIP11 33 AtbZIP44
PtrbZIP45 OsbZIP57 OsbZIP58	719452 Os02g03580 Os12g13170	osZIP-1a	AK112009 PoGO 0 U04295	AtbZIP11 AtbZIP44 PtrbZIP62
PtrbZIP45 OsbZIP57 OsbZIP58 AtbZIP16	719452 Os02g03580 Os12g13170 At2g35530	osZIP-1a	AK112009 PoGO 0	AtbZIP11 AtbZIP44 PtrbZIP62 PtrbZIP63
PtrbZIP45 OsbZIP57 OsbZIP58 AtbZIP16 AtbZIP68	719452 Os02903580 Os12913170 At2935530 At1932150	osZIP-1a	AK112009 PoGO 0 U04295	AtbZIP11 AtbZIP44 PtrbZIP62 PtrbZIP63 PtrbZIP64
PtrbZIP45 OsbZIP57 OsbZIP58 AtbZIP16 AtbZIP68 PtrbZIP46	719452 Os02g03580 Os12g13170 At2g35530 At1g32150 757220	osZIP-1a	AK112009 PoGO 0 U04295	AtbZIP11 AtbZIP44 PtrbZIP62 PtrbZIP63 PtrbZIP64 PtrbZIP65
PtrbZIP45 OsbZIP57 OsbZIP58 AtbZIP16 AtbZIP68 PtrbZIP46 PtrbZIP47	719452 Os02g03580 Os12g13170 At2g35530 At1g32150 757220 826637	osZIP-1a	AK112009 PoGO C U04295 NM_179917	AtbZIP11 AtbZIP44 PtrbZIP62 PtrbZIP63 PtrbZIP64 PtrbZIP65 PtrbZIP66
PtrbZIP45 OsbZIP57 OsbZIP58 AtbZIP16 AtbZIP68 PtrbZIP46 PtrbZIP47 OsbZIP55	719452 Os02g03580 Os12g13170 At2g35530 At1g32150 757220		AK112009 PoGO 0 U04295	AtbZIP11 33 AtbZIP44 PtrbZIP62 PtrbZIP63 PtrbZIP64 PtrbZIP65 PtrbZIP66 4 PtrbZIP67
PtrbZIP45 OsbZIP57 OsbZIP58 AtbZIP16 AtbZIP68 PtrbZIP46 PtrbZIP47	719452 Os02g03580 Os12g13170 At2g35530 At1g32150 757220 826637	osZIP-1a THY5	AK112009 PoGO C U04295 NM_179917	AtbZIP11 AtbZIP44 PtrbZIP62 PtrbZIP63 PtrbZIP64 PtrbZIP66 PtrbZIP66 AtbZIP1
PtrbZIP45 OsbZIP57 OsbZIP58 AtbZIP16 AtbZIP68 PtrbZIP46 PtrbZIP47 OsbZIP55	719452 Os02g03580 Os12g13170 At2g35530 At1g32150 757220 826637 Os07g10890		AK112009 PoGO C U04295 NM_179917 PoGO C BAB62558	AtbZIP11 33 AtbZIP44 PtrbZIP62 PtrbZIP63 PtrbZIP66 PtrbZIP66 PtrbZIP66 AtbZIP1 AtbZIP1 AtbZIP53
PtrbZIP45 OsbZIP57 OsbZIP58 AtbZIP16 AtbZIP68 PtrbZIP46 PtrbZIP47 OsbZIP55 OsbZIP60	719452 Os02g03580 Os12g13170 At2g35530 At1g32150 757220 826637 Os07g10890 Os01g07880		AK112009 PoGO C U04295 NM_179917 PoGO C	AtbZIP11 AtbZIP42 PtrbZIP62 PtrbZIP63 PtrbZIP66 PtrbZIP66 PtrbZIP66 PtrbZIP66 PtrbZIP67 AtbZIP1 AtbZIP53 11 PtrbZIP68
PtrbZIP45 OsbZIP57 OsbZIP58 AtbZIP16 AtbZIP68 PtrbZIP46 PtrbZIP47 OsbZIP55 OsbZIP60 OsbZIP61	719452 Os02g03580 Os12g13170 A12g35530 At1g32150 757220 826637 Os07g10890 Os01g07880 Os06g39960	THY5	AK112009 PoGO C U04295 NM_179917 PoGO C BAB62558	AtbZIP11 AtbZIP44 PtrbZIP62 PtrbZIP63 PtrbZIP66 PtrbZIP66 PtrbZIP66 AtbZIP1 AtbZIP1 AtbZIP53 PtrbZIP69 PtrbZIP69
PtrbZIP45 OsbZIP57 OsbZIP58 AtbZIP68 AtbZIP68 PtrbZIP68 PtrbZIP46 PtrbZIP55 OsbZIP60 OsbZIP61 AtbZIP64 PtrbZIP50	719452 Os02g03580 Os12g13170 A12g35530 A11g32150 826637 Os07g10890 Os01g07880 Os06g39960 A13g17609 657788	THY5	AK112009 PoGO C U04295 NM_179917 PoGO C BAB62558	AtbZIP11       AtbZIP44       PtrbZIP63       PtrbZIP64       PtrbZIP65       PtrbZIP66       PtrbZIP67       AtbZIP1       AtbZIP4       PtrbZIP67       PtrbZIP68       PtrbZIP67       PtrbZIP68       PtrbZIP69
PtrbZIP45 OsbZIP57 OsbZIP58 AtbZIP68 AtbZIP68 PtrbZIP68 PtrbZIP47 OsbZIP55 OsbZIP60 OsbZIP61 AtbZIP64 PtrbZIP50 OsbZIP59	719452 Oso2g03580 Os12g13170 At2g35530 At1g32150 757220 826637 Os07g10890 Os01g07880 Os06g39960 At3g17609 657788 Os02g10860	THY5 HY5-like	AK112009 PoGO C U04295 NM_179917 PoGO C BAB62558 AF453477 PoGO H	AtbZIP11 AtbZIP44 PtrbZIP62 PtrbZIP63 PtrbZIP64 PtrbZIP66 PtrbZIP66 AtbZIP1 AtbZIP67 AtbZIP57 AtbZIP57 AtbZIP59 PtrbZIP68 PtrbZIP68 PtrbZIP68 PtrbZIP71
PtrbZIP45 OsbZIP57 OsbZIP58 AtbZIP68 AtbZIP68 PtrbZIP68 PtrbZIP46 PtrbZIP55 OsbZIP60 OsbZIP61 AtbZIP64 PtrbZIP50	719452 Os02g03580 Os12g13170 A12g35530 A11g32150 826637 Os07g10890 Os01g07880 Os06g39960 A13g17609 657788	THY5	AK112009 PoGO C U04295 NM_179917 PoGO C BAB62558 AF453477 PoGO H	AtbZIP11 AtbZIP41 PtrbZIP62 PtrbZIP63 PtrbZIP63 PtrbZIP65 PtrbZIP67 AtbZIP17 AtbZIP51 AtbZIP51 PtrbZIP67 PtrbZIP67 PtrbZIP69 PtrbZIP69 PtrbZIP70 PtrbZIP70
PtrbZIP45 OsbZIP57 OsbZIP58 AtbZIP16 AtbZIP68 PtrbZIP46 PtrbZIP47 OsbZIP55 OsbZIP61 AtbZIP64 OsbZIP61 AtbZIP59 AtbZIP59 AtbZIP59	719452 Os02g03560 Os12g13170 A12g35530 A11g2150 826637 Os07g10890 Os01g07800 Os06g39960 A13g17609 657788 Os02g10860 A15g11260	THY5 HY5-like	AK112009 PoGO C U04295 NM_179917 PoGO C BAB62558 AF453477 PoGO H	AtbZIP11 AtbZIP41 PtrbZIP62 PtrbZIP63 PtrbZIP63 PtrbZIP65 PtrbZIP66 PtrbZIP65 PtrbZIP66 PtrbZIP61 AtbZIP1 AtbZIP1 AtbZIP53 PtrbZIP59 PtrbZIP70 PtrbZIP71 OsbZIP81
PtrbZIP45 OsbZIP57 OsbZIP58 AtbZIP68 PtrbZIP46 PtrbZIP46 PtrbZIP47 OsbZIP65 OsbZIP61 AtbZIP64 PtrbZIP50 OsbZIP61 OsbZIP59 AtbZIP59 PtrbZIP48 PtrbZIP48	719452 Os02g03560 Os12g13170 At2g35530 At1g32150 826637 Os07g10890 Os06g39960 At3g17600 9657788 Os02g10860 At5g11260 717128 809109	THY5 HY5-like	AK112009 PoGO C U04295 NM_179917 PoGO C BAB62558 AF453477 PoGO H AB005295 PoGO H	AtbZIP11       AtbZIP41       AtbZIP44       PtrbZIP63       PtrbZIP65       PtrbZIP65       PtrbZIP667       AtbZIP1       AtbZIP4       PtrbZIP67       AtbZIP5       PtrbZIP69       PtrbZIP61       OsbZIP81       OsbZIP82
PirbZiP45       OsbZIP57       OsbZIP58       AtbZIP56       AtbZIP68       PirbZIP46       PirbZIP47       OsbZIP55       OsbZIP56       OsbZIP57       OsbZIP61       AtbZIP58       OsbZIP61       AtbZIP58       PirbZIP48       PirbZIP59       AtbZIP58       PirbZIP48       PirbZIP48       PirbZIP48       OsbZIP61	719452 Os02g03560 Os12g13170 At2g35530 At1g2150 826637 Os07g10890 Os01g07880 Os06g39960 At3g17609 657788 Os02g10860 At5g11260 717128 809109 Os11g06170	THY5 HY5-like HY5	AK112009 PoGO C U04295 NM_179917 PoGO C BAB62558 AF453477 PoGO F AB005295 PoGO F AY224425	AtbZIP11 AtbZIP41 PtrbZIP62 PtrbZIP63 PtrbZIP63 PtrbZIP65 PtrbZIP66 PtrbZIP67 AtbZIP17 AtbZIP17 AtbZIP57 PtrbZIP67 PtrbZIP67 PtrbZIP70 PtrbZIP70 PtrbZIP70 PtrbZIP71 OsbZIP80 OsbZIP82 OsbZIP82
PtrbZIP45 OsbZIP57 OsbZIP58 AtbZIP68 AtbZIP68 PtrbZIP46 PtrbZIP47 OsbZIP61 OsbZIP61 AtbZIP66 PtrbZIP50 OsbZIP59 AtbZIP56 PtrbZIP48 PtrbZIP48 OsbZIP67 OsbZIP68	719452 Os02g03580 Os12g13530 At2g35530 At1g2150 826637 Os07g10890 Os01g07800 Os06g39960 At3g17609 657788 C902g10860 At5g11260 717128 809109 Os1g06170 Os12g06520	THY5 HY5-like HY5 RSG	AK112009 PoGO C U04295 NM_179917 PoGO C BAB62558 AF453477 PoGO F AB005295 PoGO F AY224425 AK065995	AtbZIP11 AtbZIP41 PtrbZIP62 PtrbZIP63 PtrbZIP63 PtrbZIP66 PtrbZIP66 PtrbZIP66 PtrbZIP66 PtrbZIP67 AtbZIP1 AtbZIP51 PtrbZIP69 PtrbZIP69 PtrbZIP69 PtrbZIP71 OsbZIP81 OsbZIP81 OsbZIP83 OsbZIP83
PtrbZIP45 OsbZIP58 AlbZIP16 AlbZIP16 AlbZIP68 PtrbZIP46 PtrbZIP47 OsbZIP60 OsbZIP60 OsbZIP61 AlbZIP66 PtrbZIP48 PtrbZIP48 PtrbZIP48 AlbZIP66 AlbZIP68	719452 Os02903560 Os12913170 At2935530 At192150 Os07910890 Os01907880 Os06g39960 At3917609 of57788 Os02910860 At5911260 Os11906170 Os11906170 Os11906170 At1943700	THY5 HY5-like HY5	AK112009 PoGO C U04295 NM_179917 PoGO C BAB62558 AF453477 PoGO F AB005295 PoGO F AY224425	AtbZIP11 AtbZIP41 PtrbZIP62 PtrbZIP63 PtrbZIP63 PtrbZIP66 PtrbZIP66 PtrbZIP66 PtrbZIP66 PtrbZIP67 AtbZIP1 AtbZIP51 PtrbZIP69 PtrbZIP69 PtrbZIP69 PtrbZIP71 OsbZIP81 OsbZIP81 OsbZIP83 OsbZIP83
PtrbZIP45 OsbZIP57 OsbZIP58 AtbZIP58 AtbZIP58 PtrbZIP46 PtrbZIP47 OsbZIP61 AtbZIP65 OsbZIP61 AtbZIP56 PtrbZIP59 AtbZIP56 PtrbZIP49 OsbZIP67 OsbZIP68 AtbZIP61 PtrbZIP51	719452 Os02g03560 Os12g13170 At2g35530 At1g2150 826637 Os07g10880 Os01g07880 Os06g39960 At3g17609 657788 So20g10860 At5g11260 717128 809109 Os11g06170 Os12g06520 At1g43700 204863	THY5 HY5-like HY5 RSG	AK112009 PoGO C U04295 NM_179917 PoGO C BAB62558 AF453477 PoGO F AB005295 PoGO F AY224425 AK065995	AtbZIP11 AtbZIP41 AtbZIP4 PtbZIP62 PtbZIP63 PtbZIP64 PtbZIP65 PtbZIP67 PtbZIP67 AtbZIP1 AtbZIP1 AtbZIP1 AtbZIP1 AtbZIP5 PtbZIP67 PtbZIP67 PtbZIP67 PtbZIP68 PtbZIP68 OsbZIP83 OsbZIP83 OsbZIP84 OsbZIP84 OsbZIP84 OsbZIP84 OsbZIP84 OsbZIP84
PitbZIP45       OsbZIP58       OsbZIP58       AtbZIP61       AtbZIP68       PitbZIP46       PitbZIP47       OsbZIP55       OsbZIP59       OsbZIP59       OsbZIP60       OsbZIP61       AtbZIP56       PitbZIP46       OsbZIP61       OsbZIP59       AtbZIP56       PitbZIP48       PitbZIP47       OsbZIP59       AtbZIP56       PitbZIP47       OsbZIP57       OsbZIP58       PitbZIP47       OsbZIP59       AtbZIP50       OsbZIP57       OsbZIP58       PitbZIP48       PitbZIP53       PitbZIP53       PitbZIP53       PitbZIP53       PitbZIP53       PitbZIP53       PitbZIP53       PitbZIP53       PitbZIP54	719452 Os02g03560 Os12g13170 A12g35530 A11g2150 826637 Os07g10890 Os01g07800 Os06g39960 A13g17609 657788 Os02g10860 A15g11260 717128 809109 Os1g06170 Os12g06520 A15g106170 Os12g06520 A15g40532 A11874	THY5 HY5-like HY5 RSG	AK112009 PoGO C U04295 NM_179917 PoGO C BAB62558 AF453477 PoGO F AB005295 PoGO F AY224425 AK065995 AF225983 PoGO	AtbZIP11 AtbZIP41 PtrbZIP62 PtrbZIP63 PtrbZIP63 PtrbZIP65 PtrbZIP66 PtrbZIP65 PtrbZIP66 PtrbZIP67 AtbZIP1 AtbZIP1 AtbZIP53 PtrbZIP59 PtrbZIP70 OsbZIP86 OsbZIP85 OsbZIP85 OsbZIP85
PtrbZIP45 OsbZIP58 osbZIP58 AtbZIP16 AtbZIP68 PtrbZIP46 PtrbZIP47 OsbZIP65 OsbZIP61 AtbZIP58 PtrbZIP49 OsbZIP67 OsbZIP68 AtbZIP58 PtrbZIP49 OsbZIP67 PtrbZIP48 PtrbZIP49 PtrbZIP54 PtrbZIP53 PtrbZIP53 PtrbZIP54 PtrbZIP54 PtrbZIP54 PtrbZIP54 PtrbZIP54 PtrbZIP54 PtrbZIP54 PtrbZIP54 PtrbZIP54 PtrbZIP54	719452 Os02903560 Os12913170 At2935530 At192150 Os07910890 Os01907880 Os06939960 At3917609 Os1906788 Os02910860 At5911260 Os11906170 Os11906170 Os11906170 At1943700 204863 At11874	THY5 HY5-like HY5 KSG VIP1	AK112009 PoGO C U04295 NM_179917 PoGO C BAB62558 AF453477 PoGO F AB005295 PoGO F AY224425 AK065995 AF225983 PoGO F	AtbZIP11 AtbZIP41 AtbZIP4 PtbZIP62 PtbZIP63 PtbZIP64 PtbZIP65 PtbZIP67 PtbZIP67 AtbZIP1 AtbZIP1 AtbZIP1 AtbZIP1 AtbZIP5 PtbZIP67 PtbZIP67 PtbZIP67 PtbZIP68 PtbZIP68 OsbZIP83 OsbZIP83 OsbZIP84 OsbZIP84 OsbZIP84 OsbZIP84 OsbZIP84 OsbZIP84
PtrbZIP45 OsbZIP58 AtbZIP16 AtbZIP16 AtbZIP16 PtrbZIP46 PtrbZIP47 OsbZIP50 OsbZIP61 OsbZIP50 OsbZIP59 OsbZIP59 OsbZIP59 OsbZIP59 OsbZIP67 OsbZIP68 AtbZIP51 PtrbZIP48 PtrbZIP48 OsbZIP69 PtrbZIP48 OsbZIP69 OsbZIP69 OsbZIP69 OsbZIP54 OsbZIP54	719452 Os02g03580 Os12g13170 At2g35530 At1g2150 826637 Os07g10890 Os01g07880 Os06g39960 At3g17609 657788 Os02g10860 At5g11260 717128 809109 Os11g06170 Os12g06520 At1g43700 At1g43700 At1g43700 Os04g41820 Os04g41820	THY5 HY5-like HY5 RSG VIP1 RF2a	AK112009 PoGO C U04295 NM_179917 PoGO C BAB62558 AF453477 PoGO F AB005295 PoGO F AY224425 AK065995 AF225983 PoGO F AK064429 AF005492	AtbZIP11 AtbZIP41 PtrbZIP62 PtrbZIP63 PtrbZIP63 PtrbZIP65 PtrbZIP66 PtrbZIP65 PtrbZIP66 PtrbZIP67 AtbZIP1 AtbZIP1 AtbZIP53 PtrbZIP59 PtrbZIP70 OsbZIP86 OsbZIP85 OsbZIP85 OsbZIP85
PtrbZIP45 OsbZIP58 AtbZIP16 AtbZIP68 PtrbZIP46 PtrbZIP47 OsbZIP55 OsbZIP60 OsbZIP61 AtbZIP64 PtrbZIP59 AtbZIP56 PtrbZIP48 PtrbZIP48 PtrbZIP51 PtrbZIP51 PtrbZIP51 PtrbZIP53 PtrbZIP54 OsbZIP69 OsbZIP69 OsbZIP69 AtbZIP69 OsbZIP69 AtbZIP69 OsbZIP69	719452 Os02g03560 Os12g1370 At2g35530 At1g21560 S6637 Os07g10890 Os01g07800 Os06g39960 At3g17609 657788 809109 Os12g06520 At1g11260 717128 809109 Os12g06520 At1g43700 0204863 411874 Os04g41820 Os09g34060 At2g31370	THY5 HY5-like HY5 KSG VIP1	AK112009 PoGO C U04295 NM_179917 PoGO C BAB62558 AF453477 PoGO F AB005295 PoGO F AY224425 AK065995 AF225983 PoGO AK064429 AF005492 X61031 PoGO	AtbZIP11       AtbZIP41       AtbZIP42       PtbZIP63       PtbZIP64       PtbZIP65       PtbZIP664       PtbZIP67       AtbZIP1       AtbZIP1       AtbZIP67       AtbZIP67       AtbZIP67       PtbZIP68       PtbZIP67       PtbZIP67       PtbZIP68       PtbZIP69       PtbZIP69       PtbZIP70       PtbZIP80       OsbZIP81       OsbZIP82       OsbZIP83       OsbZIP86       OsbZIP87       OsbZIP86       OsbZIP87
PurbZIP45 OsbZIP58 obsZIP58 AtbZIP16 AtbZIP68 PtrbZIP46 PtrbZIP47 OsbZIP67 OsbZIP67 OsbZIP61 OsbZIP68 PtrbZIP49 OsbZIP67 OsbZIP68 PtrbZIP49 OsbZIP67 OsbZIP68 PtrbZIP49 OsbZIP67 OsbZIP69 OsbZIP67 OsbZIP69 OsbZIP69 OsbZIP69 OsbZIP69 OsbZIP69 OsbZIP69 OsbZIP69	719452 Os02903560 Os12913170 At2935530 At192150 Os07910890 Os01907880 Os06939960 At3917609 Os1391620 Os1290520 Os11906170 Os1290520 At1943700 204803 At1943700 Cos0934060 At2931370 At2931370 At2931370 At2931370	THY5 HY5-like HY5 RSG VIP1 RF2a	AK112009 PoGO C U04295 NM_179917 PoGO C BAB62558 AF453477 PoGO F AB005295 PoGO F AY224425 AK065995 AF225983 PoGO F AK064429 AF005492	AtbZIP11       AtbZIP41       AtbZIP42       PtbZIP63       PtbZIP64       PtbZIP65       PtbZIP664       PtbZIP67       AtbZIP1       AtbZIP1       AtbZIP67       AtbZIP67       AtbZIP67       PtbZIP68       PtbZIP67       PtbZIP67       PtbZIP68       PtbZIP69       PtbZIP69       PtbZIP70       PtbZIP80       OsbZIP81       OsbZIP82       OsbZIP83       OsbZIP86       OsbZIP87       OsbZIP86       OsbZIP87
PtrbZIP45 OsbZIP58 AtbZIP16 AtbZIP68 PtrbZIP46 PtrbZIP47 OsbZIP55 OsbZIP60 OsbZIP61 AtbZIP64 PtrbZIP59 AtbZIP56 PtrbZIP48 PtrbZIP48 PtrbZIP51 PtrbZIP51 PtrbZIP51 PtrbZIP53 PtrbZIP54 OsbZIP69 OsbZIP69 OsbZIP69 AtbZIP69 OsbZIP69 AtbZIP69 OsbZIP69	719452 Os02g03560 Os12g1370 At2g35530 At1g21560 S6637 Os07g10890 Os01g07800 Os06g39960 At3g17609 657788 809109 Os12g06520 At1g11260 717128 809109 Os12g06520 At1g43700 0204863 411874 Os04g41820 Os09g34060 At2g31370	THY5 HY5-like HY5 RSG VIP1 RF2a	AK112009 PoGO C U04295 NM_179917 PoGO C BAB62558 AF453477 PoGO F AB005295 PoGO F AY224425 AK065995 AF225983 PoGO AK064429 AF005492 X61031 PoGO	AtbZIP11 AtbZIP44 PtrbZIP62 PtrbZIP63 PtrbZIP65 PtrbZIP66 PtrbZIP65 PtrbZIP66 PtrbZIP67 AtbZIP1 AtbZIP1 AtbZIP1 AtbZIP53 PtrbZIP69 PtrbZIP70 OsbZIP80 OsbZIP83 OsbZIP83 OsbZIP85 OsbZIP85 OsbZIP87 OsbZIP76
PurbZIP45 OsbZIP58 obsZIP58 AtbZIP16 AtbZIP68 PtrbZIP46 PtrbZIP47 OsbZIP67 OsbZIP67 OsbZIP61 OsbZIP68 PtrbZIP49 OsbZIP67 OsbZIP68 PtrbZIP49 OsbZIP67 OsbZIP68 PtrbZIP49 OsbZIP67 OsbZIP69 OsbZIP67 OsbZIP69 OsbZIP69 OsbZIP69 OsbZIP69 OsbZIP69 OsbZIP69 OsbZIP69	719452 Os02903560 Os12913170 At2935530 At192150 Os07910890 Os01907880 Os06939960 At3917609 Os1391620 Os1290520 Os11906170 Os1290520 At1943700 204803 At1943700 Cos0934060 At2931370 At2931370 At2931370 At2931370	THY5 HY5-like HY5 RSG VIP1 RF2a	AK112009 PoGO C U04295 NM_179917 PoGO C BAB62558 AF453477 PoGO F AB005295 PoGO F AY224425 AK065995 AF225983 PoGO AK064429 AF005492 X61031 PoGO	AtbZIP11       AtbZIP41       AtbZIP42       PtrbZIP63       PtrbZIP64       PtrbZIP65       PtrbZIP664       PtrbZIP67       AtbZIP1       AtbZIP47       AtbZIP57       AtbZIP57       AtbZIP57       AtbZIP57       AtbZIP57       OsbZIP83       OsbZIP83       OsbZIP84       OsbZIP85       OsbZIP86       OsbZIP87       OsbZIP87       OsbZIP70       OsbZIP77       OsbZIP72       AtbZIP72
PrrbZIP45 OsbZIP58 AtbZIP16 AtbZIP16 AtbZIP16 PtrbZIP46 PtrbZIP47 OsbZIP50 OsbZIP61 OsbZIP69 PtrbZIP48 PtrbZIP50 OsbZIP69 OsbZIP69 PtrbZIP48 PtrbZIP48 PtrbZIP51 PtrbZIP51 PtrbZIP54 OsbZIP69 PtrbZIP59 AtbZIP59 AtbZIP59 AtbZIP59 AtbZIP59 AtbZIP59 AtbZIP59 AtbZIP59 PtrbZIP59 PtrbZIP59	719452 Os02903560 Os12913170 At2g35530 At1g32150 Os07g10890 Os01g07880 Os06g39960 At3g17500 9657788 Os02g10860 At5g11260 Os12g0520 At1g06170 Os12g06520 At1g43700 Os12g06520 At1g43700 At1g43700 At1g431370 At1g06070 718317 292756	THY5 HY5-like HY5 RSG VIP1 RF2a	AK112009 PoGO C U04295 NM_179917 PoGO C BAB62558 AF453477 PoGO F AB005295 PoGO F AY224425 AK065995 AF225983 PoGO AK064429 AF005492 X61031 PoGO	AtbZIP11       AtbZIP14       AtbZIP41       PtbZIP62       PtbZIP63       PtbZIP64       PtbZIP65       PtbZIP67       PtbZIP68       PtbZIP67       AtbZIP1       OsbZIP80       OsbZIP81       OsbZIP83       OsbZIP84       OsbZIP85       OsbZIP87       OsbZIP87       OsbZIP87       OsbZIP77       PtbZIP72       AtbZIP72       PtbZIP72       AtbZIP72       PtbZIP73
PtrbZIP45 OsbZIP58 AtbZIP47 OsbZIP58 AtbZIP68 PtrbZIP46 PtrbZIP47 OsbZIP55 OsbZIP60 OsbZIP69 OsbZIP69 AtbZIP56 PtrbZIP48 PtrbZIP48 PtrbZIP51 PtrbZIP53 PtrbZIP54 OsbZIP69 OsbZIP69 OsbZIP69 AtbZIP69 AtbZIP69 AtbZIP69 PtrbZIP55 PtrbZIP55 PtrbZIP55	719452 Os02903560 Os12913170 At2935530 At192150 Os07910890 Os01907880 Os06939960 At3917609 Os1391600 At1943700 Os11206520 At1943700 Os1290520 At1943700 At1943700 C98934060 At2931370 At196070 T18317 Os03921800	THY5 HY5-like HY5 RSG VIP1 RF2a PosF21	AK112009 PoGO C U04295 NM_179917 PoGO C BAB62558 AF453477 PoGO F AB005295 PoGO F AY224425 AK065995 AF225983 PoGO AK064429 AF005492 X61031 AJ419854 PoGO C	AtbZIP11 AtbZIP4 PtrbZIP62 PtrbZIP63 PtrbZIP65 PtrbZIP66 PtrbZIP65 PtrbZIP66 PtrbZIP67 AtbZIP1 AtbZIP1 AtbZIP1 OSbZIP70 OSbZIP81 OSbZIP84 OSbZIP84 OSbZIP86 OSbZIP87 OSbZIP87 OSbZIP76 OSbZIP77 QSbZIP77 PtrbZIP79 PtrbZIP77 PtrbZIP77 PtrbZIP77 PtrbZIP77 PtrbZIP77 PtrbZIP77 PtrbZIP781
Probable 20 Probable 20 Proba	719452 Os02g03580 At1g2150 757220 826637 Os07g10890 Os01g07880 Os01g07880 Os06g39960 At3g17609 657788 So2g10860 At5g11260 717128 8899109 Os11g06170 Os12g06520 At1g43700 At1g43700 Os04g41820 Os04g41820 Os04g41820 Os09g34060 At2g31370 Os04g41820 Os03g21800 Os07g48180	THY5 HY5-like HY5 RSG VIP1 RF2a PosF21	AK112009 PoGO C U04295 NM_179917 PoGO C BAB62558 AF453477 PoGO F AF225983 PoGO F AY224425 AK065995 AF225983 PoGO F AK064429 AF005492 X61031 AJ419854 PoGO F	AtbZIP11 AtbZIP41 PthZIP63 PthZIP63 PthZIP63 PthZIP63 PthZIP63 PthZIP63 PthZIP67 AtbZIP1 AtbZIP7 PthZIP67 PthZIP67 PthZIP67 PthZIP70 PthZIP71 OsbZIP81 OsbZIP83 OsbZIP83 OsbZIP85 OsbZIP87 OsbZIP70 OsbZIP77 OsbZIP77 PthZIP71 PthZIP72 PthZIP71 PthZIP72 PthZIP71 PthZIP72 PthZIP73 PthZIP72 PthZIP73 PthZIP73 PthZIP73 PthZIP83
Ptrb2IP45 Osb2IP58 Osb2IP58 Atb2IP68 Atb2IP68 Ptrb2IP46 Osb2IP55 Osb2IP65 Osb2IP61 Atb2IP64 Ptrb2IP47 Osb2IP64 Ptrb2IP49 Osb2IP68 Ptrb2IP49 Osb2IP68 Atb2IP51 Ptrb2IP49 Osb2IP69 Atb2IP59 Atb2IP59 Atb2IP69 Osb2IP60 Osb2IP60 Osb2IP60 Osb2IP69 Osb2IP69 Osb2IP69 Osb2IP69 Osb2IP69 Osb2IP70 Atb2IP59 Atb2IP51 Osb2IP71 Atb2IP51 Osb2IP71	719452 Os02903500 Os12913170 At2g35530 At1g32150 Os07g10890 Os01g07880 Os06g39960 At3g17500 9657788 Os02g10860 At3g11260 Os12g0520 At1g06170 Os12g06520 At1g43700 Os12g06520 At1g43700 At1g43700 At1g431370 At1g06070 At2g31370 At1g06070 At2g41820 Os03g21800 At2g40620	THY5 HY5-like HY5 RSG VIP1 RF2a PosF21	AK112009 PoGO C U04295 NM_179917 PoGO C BAB62558 AF453477 PoGO F AB005295 PoGO F AY224425 AK065995 AF225983 PoGO AK064429 AF005492 X61031 AJ419854 PoGO C AX4664711 AJ419854 AY0744269	AtbZIP11 AtbZIP41 PtrbZIP62 PtrbZIP63 PtrbZIP63 PtrbZIP63 PtrbZIP63 PtrbZIP63 PtrbZIP63 PtrbZIP63 PtrbZIP69 PtrbZIP69 PtrbZIP69 PtrbZIP69 PtrbZIP69 PtrbZIP69 PtrbZIP69 PtrbZIP69 PtrbZIP78 OsbZIP83 OsbZIP83 OsbZIP83 OsbZIP83 OsbZIP84 OsbZIP85 OsbZIP87 OsbZIP77 OsbZIP77 PtrbZIP31 PtrbZIP32 PtrbZIP
PirbZIP45       OsbZIP58       OsbZIP58       OsbZIP58       AlbZIP68       PirbZIP46       PirbZIP46       OsbZIP55       OsbZIP58       OsbZIP61       AlbZIP64       PirbZIP46       PirbZIP46       PirbZIP58       OsbZIP67       OsbZIP67       OsbZIP68       AlbZIP67       OsbZIP69       AlbZIP59       PirbZIP48       OsbZIP67       OsbZIP67       OsbZIP68       AlbZIP59       PirbZIP48       OsbZIP67       OsbZIP67       OsbZIP67       OsbZIP68       PirbZIP58       PirbZIP59       PirbZIP59       PirbZIP59       PirbZIP56       OsbZIP70       OsbZIP70       OsbZIP72       OsbZIP72       AlbZIP52       PirbZIP54       OsbZIP71       OsbZIP72       AlbZIP10       OsbZIP71  <	719452 Os02g03560 Os12g13170 At2g35530 At1g2150 Os07g10890 Os01g07880 Os06g39960 At3g17609 of57788 Os02g10860 At5g11260 Os11g06170 Os12g06520 At1g43700 At1g43700 At1g43700 At1g43700 At1g43700 At1g43700 At1g43700 At1g43700 At1g43700 At1g43700 At1g43700 At1g43700 At1g43700 At1g43700 At1g406070 At1g40620 At2g40620 At2g40620 At2g40620 At2g40620 At2g40620 At2g40620	THY5 HY5-like HY5 RSG VIP1 RF2a PosF21	AK112009 PoGO C U04295 NM_179917 PoGO C BAB62558 AF453477 PoGO F AB005295 PoGO F AY224425 AK065995 AF225983 PoGO AK064429 AF005492 X61031 AJ419854 PoGO C AX4664711 AJ419854 AY0744269	AtbZIP11 AtbZIP41 PtrbZIP62 PtrbZIP63 PtrbZIP63 PtrbZIP63 PtrbZIP63 PtrbZIP63 PtrbZIP63 PtrbZIP63 PtrbZIP69 PtrbZIP69 PtrbZIP69 PtrbZIP69 PtrbZIP69 PtrbZIP69 PtrbZIP69 PtrbZIP69 PtrbZIP78 OsbZIP83 OsbZIP83 OsbZIP83 OsbZIP83 OsbZIP84 OsbZIP85 OsbZIP87 OsbZIP77 OsbZIP77 PtrbZIP31 PtrbZIP32 PtrbZIP
PrrbZIP45 OsbZIP58 AtbZIP16 AtbZIP68 PtrbZIP46 PtrbZIP46 PtrbZIP47 OsbZIP50 OsbZIP61 OsbZIP69 PtrbZIP48 PtrbZIP48 PtrbZIP48 PtrbZIP48 OsbZIP69 PtrbZIP48 AtbZIP51 PtrbZIP54 OsbZIP69 PtrbZIP54 OsbZIP69 PtrbZIP56 OsbZIP69 PtrbZIP56 OsbZIP69 DtbZIP59 AtbZIP56 OsbZIP70 AtbZIP59 OsbZIP70 AtbZIP59 AtbZIP59 AtbZIP59 AtbZIP59 AtbZIP59 AtbZIP59 AtbZIP59 AtbZIP59 AtbZIP59 AtbZIP59 AtbZIP59 AtbZIP59 AtbZIP59 AtbZIP59 AtbZIP59 AtbZIP51 AtbZIP51 AtbZIP52 PtrbZIP55 PtrbZIP55	719452 Os02g03580 At1g2150 826637 Os07g10890 Os01g07880 Os01g07880 Os06g39960 At3g17609 657788 So2g10860 At5g11260 717128 8899109 Os11g06170 Os12g06520 At1g43700 At1g43700 At1g43700 At1g43700 At1g43700 At1g43700 At1g43700 Cs09g44820 Os04g41820 Os04g41820 Os04g41820 Os04g41820 Os04g41820 Os04g41820 Os04g41820 Os04g41820 Os04g41820 Os04g41820 Os04g41820 Os04g41820 Os04g41820 Os04g41820 Os04g41820 Os04g41820 Os05g41810 At2g40620 At1g06850 At2g40620 At1g06850	THY5 HY5-like HY5 RSG VIP1 RF2a PosF21	AK112009 PoGO C U04295 NM_179917 PoGO C BAB62558 AF453477 PoGO F AB005295 PoGO F AY224425 AK065995 AF225983 PoGO AK064429 AF005492 X61031 AJ419854 PoGO C AX4664711 AJ419854 AY0744269	AtbZIP11 AtbZIP41 PtrbZIP62 PtrbZIP63 PtrbZIP63 PtrbZIP63 PtrbZIP63 PtrbZIP63 PtrbZIP63 PtrbZIP63 PtrbZIP69 PtrbZIP69 PtrbZIP69 PtrbZIP69 PtrbZIP69 PtrbZIP69 PtrbZIP69 PtrbZIP69 PtrbZIP78 OsbZIP83 OsbZIP83 OsbZIP83 OsbZIP83 OsbZIP84 OsbZIP85 OsbZIP87 OsbZIP77 OsbZIP77 PtrbZIP31 PtrbZIP32 PtrbZIP
Ptrb2IP45 Osb2IP58 Atb2IP57 Osb2IP58 Atb2IP68 Ptrb2IP46 Ptrb2IP46 Osb2IP65 Osb2IP65 Osb2IP61 Atb2IP64 Ptrb2IP49 Osb2IP68 Ptrb2IP49 Osb2IP68 Ptrb2IP49 Osb2IP68 Atb2IP59 Ptrb2IP59 Atb2IP59 Atb2IP69 Osb2IP69 Osb2IP69 Osb2IP69 Osb2IP69 Osb2IP69 Osb2IP70 Atb2IP59 Ptrb2IP57 Ptrb2IP57 Ptrb2IP57 Ptrb2IP57 Ptrb2IP57	719452 Os02903560 Os12913170 At2935530 At192150 Os07910890 Os01907880 Os06939960 At3917609 of57788 Os02910860 At5911260 Os1290520 At1905170 Os1290520 At1943700 Os1290520 At1943700 At190670 T18317 292756 Os039241600 Os039241600 Os039241800 At2941820 Os039248180 At2940520 At1908850 At2940520 At19088180 At2940520 At19088180 At2940520 At19088180 At2940520 At19088180 At2940520 At19088180 At2940520 At19088180 At2940520 At19088180 At2940520 At19088180 At2940520 At19088180 At2940520 At19088180 At2940520 At19088180 At2940520 At1908850 At2940520 At1908850 At2940520 At1908850 At2940520 At1908850 At2940520 At1908850 At2940520 At1908850 At2940520 At1908850 At2940520 At1908850 At2940520 At190850 At190850 At	THY5 HY5-like HY5 RSG VIP1 RF2a PosF21	AK112009 PoGO C U04295 NM_179917 PoGO C BAB62558 AF453477 PoGO F AB005295 PoGO F AY224425 AK065995 AF225983 PoGO AK064429 AF005492 X61031 AJ419854 PoGO C AX4664711 AJ419854 AY0744269	AtbZIP11 AtbZIP41 PtrbZIP62 PtrbZIP63 PtrbZIP63 PtrbZIP63 PtrbZIP63 PtrbZIP63 PtrbZIP63 PtrbZIP63 PtrbZIP69 PtrbZIP69 PtrbZIP69 PtrbZIP69 PtrbZIP69 PtrbZIP69 PtrbZIP69 PtrbZIP69 PtrbZIP78 OsbZIP83 OsbZIP83 OsbZIP83 OsbZIP83 OsbZIP84 OsbZIP85 OsbZIP87 OsbZIP77 OsbZIP77 PtrbZIP31 PtrbZIP32 PtrbZIP
PirbZIP45       OsbZIP58       OsbZIP58       OsbZIP58       OsbZIP58       OsbZIP59       OsbZIP59       OsbZIP59       OsbZIP59       OsbZIP60       OsbZIP61       AtbZIP64       PirbZIP46       OsbZIP67       OsbZIP68       PirbZIP48       PirbZIP48       OsbZIP67       OsbZIP67       OsbZIP67       OsbZIP68       PirbZIP48       OsbZIP69       OsbZIP70       AtbZIP58       PirbZIP58       PirbZIP58       PirbZIP59       PirbZIP59	719452 Os02g03560 Os12g13170 At2g35530 At1g2150 Os07g10890 Os01g07880 Os06g39960 At3g17609 At3g17609 At5g11260 Os11g06170 Os12g06520 At1g43700 At1g43700 At1g43700 At1g43700 At1g43700 At1g43700 At1g43700 At1g43700 At1g43700 At1g43700 At1g43700 At1g43700 At1g43700 At1g43700 At1g43700 At1g43700 At1g43700 At1g0670 At1g0670 At1g06850 At2g40620 At2g40620 At3g0850 At2g40620 At3g0850 At2g49610	THY5 HY5-like HY5 RSG VIP1 RF2a PosF21	AK112009 PoGO C U04295 NM_179917 PoGO C BAB62558 AF453477 PoGO F AB005295 PoGO F AY224425 AK065995 AF225983 PoGO AK064429 AF005492 X61031 AJ419854 PoGO C AX4664711 AJ419854 AY0744269	AtbZIP11 AtbZIP41 PtrbZIP62 PtrbZIP63 PtrbZIP63 PtrbZIP63 PtrbZIP63 PtrbZIP63 PtrbZIP63 PtrbZIP63 PtrbZIP69 PtrbZIP69 PtrbZIP69 PtrbZIP69 PtrbZIP69 PtrbZIP69 PtrbZIP69 PtrbZIP69 PtrbZIP78 OsbZIP83 OsbZIP83 OsbZIP83 OsbZIP83 OsbZIP84 OsbZIP85 OsbZIP87 OsbZIP77 OsbZIP77 PtrbZIP31 PtrbZIP32 PtrbZIP
Prb21P45 Osb21P58 Atb21P16 Atb21P48 Ptrb21P46 Ptrb21P47 Osb21P50 Osb21P61 Atb21P50 Osb21P61 Ptrb21P49 Osb21P69 Ptrb21P48 Ptrb21P48 Ptrb21P51 Osb21P61 Osb21P69 Ptrb21P51 Osb21P69 Ptrb21P59 Osb21P69 Osb21P70 Atb21P59 Ptrb21P59 P	719452 Os02g03580 Os12g13170 At2g35530 At1g2150 So07g10880 Os01g07880 Os01g07880 Os01g07880 Os02g10860 At3g17609 657788 809109 Os11g06170 Os12g06520 At1g43700 At1g43700 At1g43700 At1g43700 At1g43700 At1g43700 At1g43700 At1g43700 At1g43700 At1g43700 At1g43700 At1g43700 At1g43700 At1g40620 Os03g4480 Os03g21800 So50g48180 At2g40620 At1g06850 At2g40620 At1g06850 At2g494820 At1g06850 At2g496850 At2g496850 At2g496850 At2g39180 At2g496850 At2g4880 At2g49680 At2g4880 At2g49680 At2g4880 At2g49680 At2g48	THY5 HY5-like HY5 RSG VIP1 RF2a PosF21	AK112009 PoGO C U04295 NM_179917 PoGO C BAB62558 AF453477 PoGO F AB005295 PoGO F AY224425 AK065995 AF225983 PoGO AK064429 AF005492 X61031 AJ419854 PoGO C AX4664711 AJ419854 AY0744269	AtbZIP11 AtbZIP41 PtrbZIP62 PtrbZIP63 PtrbZIP63 PtrbZIP63 PtrbZIP63 PtrbZIP63 PtrbZIP63 PtrbZIP63 PtrbZIP69 PtrbZIP69 PtrbZIP69 PtrbZIP69 PtrbZIP69 PtrbZIP69 PtrbZIP69 PtrbZIP69 PtrbZIP78 OsbZIP83 OsbZIP83 OsbZIP83 OsbZIP83 OsbZIP84 OsbZIP85 OsbZIP87 OsbZIP77 OsbZIP77 PtrbZIP31 PtrbZIP32 PtrbZIP
Probables Osballes Atballes Atballes Atballes Probables Probables Osballes Osballes Osballes Osballes Osballes Osballes Proballes Osballes Proballes Osballes Proballes Osballes Proballes Osballes Osballes Proballes Osballes Osballes Proballes Osballes Osballes Osballes Osballes Proballes Osballes Proballes Proballes Proballes Proballes Proballes Proballes Proballes Osballes Proballes Proballes Proballes Proballes Proballes Proballes Osballes Proballes Proballes Osballes Osballes Proballes Osballes Osballes Proballes Proballes Proballes Proballes Proballes Osballes Osballes Proballes Osballes Osballes Proballes Osballes Osballes Osballes Osballes Osballes	719452 Os02903560 Os12913170 Al2935530 Al1932150 Os07910890 Os06939960 Al3917609 9657788 Os02910860 Al5911260 Os11906170 Os11906170 Os11906170 Os12906520 Al1943700 204863 Al11874 Os04941820 Os0934060 Al2931370 Al190670 Al190670 Al1943700 Al1906800 Al29454 Os03921800 Os03921800 Os07948180 Os03921800 Os07948180 Os03921800 Os07948180 Os03921800 Os07948180 Os0934880 Os04910260	THY5 HY5-like HY5 HY5 RSG VIP1 RF2a PosF21 RF2b	AK112009     PoGO C       U04295     NM_179917       NM_179917     PoGO C       BAB62558     PoGO C       AF453477     PoGO C       AB005295     PoGO C       AY224425     AK065995       AF25983     PoGO C       AK064429     AF005492       AF005492     X60031       AJ419854     PoGO C       AY466471     AAF63137       AAF63137     PoGO C	AtbZIP11 AtbZIP41 PthZIP63 PthZIP63 PthZIP63 PthZIP63 PthZIP64 PthZIP64 PthZIP64 PthZIP67 AtbZIP7 PthZIP69 PthZIP70 PthZIP71 20sbZIP80 OsbZIP81 OsbZIP83 OsbZIP83 OsbZIP83 OsbZIP84 OsbZIP85 OsbZIP87 OsbZIP77 OsbZIP77 PthZIP71 PthZIP72 PthZIP72 PthZIP72 PthZIP72 PthZIP72 PthZIP81 OsbZIP72 PthZIP81 OsbZIP72 PthZIP81 PthZIP82 Pth
PirbZIP45       OsbZIP58       OsbZIP58       OsbZIP58       OsbZIP58       OsbZIP59       OsbZIP59       OsbZIP59       OsbZIP59       OsbZIP60       OsbZIP61       AtbZIP64       PirbZIP46       OsbZIP67       OsbZIP68       PirbZIP48       PirbZIP48       OsbZIP67       OsbZIP67       OsbZIP67       OsbZIP68       PirbZIP48       OsbZIP69       OsbZIP61       OsbZIP62       OsbZIP72       AtbZIP52       PirbZIP48       AtbZIP52       PirbZIP58       PirbZIP58       PirbZIP59       PirbZIP59       PirbZIP59       PirbZIP59       PirbZIP59 <t< td=""><td>719452 Os02g03580 At1g2150 At2g35530 At1g2150 Os07g10890 Os01g07880 Os06g39960 At3g17609 At3g17609 At3g17200 Os11g06170 Os12g06520 At1g43700 At1g43700 At1g43700 At1g43700 At1g43700 At1g43700 At1g43700 At1g43700 At1g43700 At1g43700 At1g43700 At1g43700 At1g43700 At1g43700 At1g43700 At1g43700 At1g43700 At1g0670 At1g0670 At1g06850 At2g40820 At1g08850 At2g40820 At1g08850 At2g40820 At1g08850 At2g40820 At1g08850 At2g40820 At1g08850 At2g40820 At1g08850 At2g40820 At1g08850 At2g40820 At1g08850 At2g40820 At1g08850 At2g40820 At1g08850 At2g40820 At1g08850 At2g40820 At1g08850 At2g40820 At1g08850 At2g40820 At1g08850 At2g40820 At1g08850 At2g40820 At2g40820 At1g08850 At2g40820 At2g40840 At2g40840 At2g40840 At2g40840 At2g40840 At2g40840 At2g40840 At2g40840 At2g40840 At2g40840 At2g40840 At2g40840 At2g408</td><td>THY5 HY5-like HY5 RSG VIP1 RF2a PosF21</td><td>AK112009 PoGO C U04295 NM_179917 PoGO C BAB62558 AF453477 PoGO F AB005295 PoGO F AY224425 AK065995 AF225983 PoGO AK064429 AF005492 X61031 AJ419854 PoGO C AX4664711 AJ419854 AY0744269</td><td>AtbZIP11 AtbZIP41 PthZIP63 PthZIP63 PthZIP63 PthZIP63 PthZIP64 PthZIP64 PthZIP64 PthZIP67 AtbZIP7 PthZIP69 PthZIP70 PthZIP71 20sbZIP80 OsbZIP81 OsbZIP83 OsbZIP83 OsbZIP83 OsbZIP84 OsbZIP85 OsbZIP87 OsbZIP77 OsbZIP77 PthZIP71 PthZIP72 PthZIP72 PthZIP72 PthZIP72 PthZIP72 PthZIP81 OsbZIP72 PthZIP81 OsbZIP72 PthZIP81 PthZIP82 Pth</td></t<>	719452 Os02g03580 At1g2150 At2g35530 At1g2150 Os07g10890 Os01g07880 Os06g39960 At3g17609 At3g17609 At3g17200 Os11g06170 Os12g06520 At1g43700 At1g43700 At1g43700 At1g43700 At1g43700 At1g43700 At1g43700 At1g43700 At1g43700 At1g43700 At1g43700 At1g43700 At1g43700 At1g43700 At1g43700 At1g43700 At1g43700 At1g0670 At1g0670 At1g06850 At2g40820 At1g08850 At2g40820 At1g08850 At2g40820 At1g08850 At2g40820 At1g08850 At2g40820 At1g08850 At2g40820 At1g08850 At2g40820 At1g08850 At2g40820 At1g08850 At2g40820 At1g08850 At2g40820 At1g08850 At2g40820 At1g08850 At2g40820 At1g08850 At2g40820 At1g08850 At2g40820 At1g08850 At2g40820 At1g08850 At2g40820 At2g40820 At1g08850 At2g40820 At2g40840 At2g40840 At2g40840 At2g40840 At2g40840 At2g40840 At2g40840 At2g40840 At2g40840 At2g40840 At2g40840 At2g40840 At2g408	THY5 HY5-like HY5 RSG VIP1 RF2a PosF21	AK112009 PoGO C U04295 NM_179917 PoGO C BAB62558 AF453477 PoGO F AB005295 PoGO F AY224425 AK065995 AF225983 PoGO AK064429 AF005492 X61031 AJ419854 PoGO C AX4664711 AJ419854 AY0744269	AtbZIP11 AtbZIP41 PthZIP63 PthZIP63 PthZIP63 PthZIP63 PthZIP64 PthZIP64 PthZIP64 PthZIP67 AtbZIP7 PthZIP69 PthZIP70 PthZIP71 20sbZIP80 OsbZIP81 OsbZIP83 OsbZIP83 OsbZIP83 OsbZIP84 OsbZIP85 OsbZIP87 OsbZIP77 OsbZIP77 PthZIP71 PthZIP72 PthZIP72 PthZIP72 PthZIP72 PthZIP72 PthZIP81 OsbZIP72 PthZIP81 OsbZIP72 PthZIP81 PthZIP82 Pth
Prb21P45 Osb21P58 Atb21P16 Atb21P68 Ptrb21P46 Ptrb21P46 Ptrb21P47 Osb21P50 Osb21P61 Atb21P56 Ptrb21P48 Ptrb21P49 Osb21P67 Ptrb21P48 Ptrb21P49 Osb21P67 Osb21P67 Osb21P69 Ptrb21P59 Atb21P56 Osb21P69 Osb21P69 Osb21P69 Osb21P70 Atb21P59 Ptr	719452 Os02g03580 At2g35530 At2g35530 At2g35530 Os07g10880 Os01g07880 Os06g39960 At3g17609 657788 So20g10860 At3g17200 So11g06170 Os12g06520 At1g43700 At1g43700 At1g43700 At1g43700 At1g43700 At1g43700 At1g43700 At1g43700 At1g43700 At1g43700 At1g43700 At1g40620 At1g06850 At2g31370 Os03g21800 At2g40620 At1g06850 At2g40620 At1g06850 At2g406850 At2g406850 Ca39981 Os09g43880 Os09g43880 Os09g43880 Os09g43880 Os00g43880	THY5 HY5-like HY5 HY5 RSG VIP1 RF2a PosF21 RF2b	AK112009     PoGO C       U04295     NM_179917       NM_179917     PoGO C       BAB62558     AF453477       AF453477     PoGO F       AB005295     PoGO F       AY224425     AK065995       AF225983     PoGO F       AK064429     AK064429       AF005492     X61031       AJ419854     PoGO F       AY0744269     AAF63137       AAF63137     PoGO F	AtbZIP11 AtbZIP41 PtrbZIP62 PtrbZIP63 PtrbZIP66 PtrbZIP65 PtrbZIP66 PtrbZIP66 PtrbZIP66 PtrbZIP67 AtbZIP1 AtbZIP1 20sbZIP80 OsbZIP81 OsbZIP81 OsbZIP84 OsbZIP87 OsbZIP86 OsbZIP87 OsbZIP87 OsbZIP87 OsbZIP87 OsbZIP79 PtrbZIP79 PtrbZIP79 PtrbZIP79 PtrbZIP79 PtrbZIP79 PtrbZIP79 PtrbZIP79 PtrbZIP82 PtrbZIP83 PtrbZIP83
PirbZIP45       OsbZIP58       OsbZIP58       OsbZIP58       AtbZIP68       PirbZIP46       OsbZIP59       OsbZIP59       OsbZIP50       OsbZIP61       AtbZIP68       PirbZIP46       OsbZIP61       AtbZIP68       PirbZIP50       OsbZIP61       OsbZIP68       AtbZIP69       OsbZIP69       AtbZIP69       PirbZIP59       PirbZIP69       AtbZIP69       OsbZIP69       AtbZIP69       PirbZIP52       PirbZIP54       OsbZIP69       OsbZIP69       OsbZIP69       OsbZIP69       OsbZIP61       OsbZIP62       OsbZIP63       OsbZIP64       OsbZIP62       OsbZIP62       OsbZIP63       OsbZIP64       OsbZIP65       OsbZIP65	719452 Os02903560 Os12913170 Al2935530 Al1932150 Os07910890 Os06939960 Al3917609 9657788 Os02910860 Al5911260 Os11906170 Os11906170 Os11906170 Os12906520 Al1943700 Al1943700 Al1943700 Cos03934060 Al294520 Os03921800 Os03934880 Os0393550 Os1038820	THY5 HY5-like HY5 HY5 RSG VIP1 RF2a PosF21 RF2b	AK112009     PoGO C       U04295     NM_179917       NM_179917     PoGO C       BAB62558     PoGO C       AF453477     PoGO C       AB005295     PoGO C       AY224425     AK065995       AF225983     PoGO C       AK064429     AF005492       AF005492     X60031       AJ419854     PoGO C       AY466471     AAF600 C       AF463137     PoGO C       AF463137     PoGO C       AF467732     AK108607	AtbZIP11 AtbZIP41 PtrbZIP62 PtrbZIP63 PtrbZIP66 PtrbZIP65 PtrbZIP66 PtrbZIP66 PtrbZIP66 PtrbZIP67 AtbZIP1 AtbZIP1 20sbZIP80 OsbZIP81 OsbZIP81 OsbZIP84 OsbZIP87 OsbZIP86 OsbZIP87 OsbZIP87 OsbZIP87 OsbZIP87 OsbZIP79 PtrbZIP79 PtrbZIP79 PtrbZIP79 PtrbZIP79 PtrbZIP79 PtrbZIP79 PtrbZIP79 PtrbZIP82 PtrbZIP83 PtrbZIP83
PirbZIP45       OsbZIP58       OsbZIP58       OsbZIP58       OsbZIP59       OsbZIP59       OsbZIP59       OsbZIP59       OsbZIP59       OsbZIP60       OsbZIP61       AtbZIP64       PirbZIP46       OsbZIP61       OsbZIP63       OsbZIP64       PirbZIP48       PirbZIP48       PirbZIP48       OsbZIP67       OsbZIP63       OsbZIP63       OsbZIP63       OsbZIP65       PirbZIP48       PirbZIP48       PirbZIP55       OsbZIP63       OsbZIP65       OsbZIP52       PirbZIP48       PirbZIP58       PirbZIP58       PirbZIP58       PirbZIP58       PirbZIP58       PirbZIP58       PirbZIP58       PirbZIP58       PirbZIP58       OsbZIP61       OsbZIP62       OsbZIP63       OsbZIP64       OsbZIP65	719452 Os02g03580 At1g2150 At2g3550 At1g2150 Os01g13170 At2g3550 Os01g07880 Os01g07880 Os06g39960 At3g17609 At3g17609 At3g17280 So12g05520 At1g06170 Os11g06170 Os12g06520 At1g43700 At1g43700 At1g43700 At1g43700 At1g43700 At1g43700 At1g43700 At1g43700 At1g6850 At2g31370 At1g06850 At2g40820 At1g06850 At2g40820 At1g06850 At2g40820 At1g06850 Cs09g34880 Os04g10260 Os08g43080 Os04g10260 Os08g43980	THY5 HY5-like HY5 HY5 RSG VIP1 RF2a PosF21 RF2b	AK112009     PoGO       U04295     NM_179917       PoGO     BAB62558       AF453477     PoGO       AB005295     PoGO       AY224425     AK065995       AF225983     PoGO       AK064429     AF005492       X61031     PoGO       AY466471     AK102562       AY0744269     AAF63137       AF467732     AK108607       AF401297     PoGO	AtbZIP11 AtbZIP41 PtrbZIP62 PtrbZIP63 PtrbZIP66 PtrbZIP65 PtrbZIP66 PtrbZIP66 PtrbZIP66 PtrbZIP67 AtbZIP1 AtbZIP1 20sbZIP80 OsbZIP81 OsbZIP81 OsbZIP84 OsbZIP87 OsbZIP86 OsbZIP87 OsbZIP87 OsbZIP87 OsbZIP87 OsbZIP79 PtrbZIP79 PtrbZIP79 PtrbZIP79 PtrbZIP79 PtrbZIP79 PtrbZIP79 PtrbZIP79 PtrbZIP82 PtrbZIP83 PtrbZIP83
Prb21P45 Osb21P58 Atb21P16 Atb21P16 Atb21P68 Prb21P47 Osb21P50 Osb21P61 Atb21P50 Osb21P61 Atb21P64 Prb21P49 Osb21P69 Prb21P49 Osb21P67 Osb21P61 Osb21P61 Osb21P69 Prb21P49 Osb21P69 Osb21P69 Osb21P59 Atb21P56 Osb21P69 Osb21P59 Prb21P59 Osb21P69 Osb21P69 Osb21P71 Osb21P69 Prb21P59 Prb21P59 Prb21P59 Prb21P59 Prb21P59 Osb21P61 Osb21P63 Osb21P63 Osb21P64 Osb21P64 Osb21P64 Osb21P64 Osb21P64 Osb21P64	719452 Os02g03580 At2g03580 Os12g13170 At2g35530 At1g2150 Os07g10880 Os01g07880 Os06g39960 At3g17609 At3g17609 At3g17609 At3g1780 Os02g10860 At5g11280 At1g06700 At1g43700 Os12g06520 At1g43700 At1g43700 At1g43700 At1g43700 At1g43700 At1g43700 At1g43700 At1g40620 Os03g41820 Os03g21800 Os07g48180 At2g40620 Os07g48180 At2g40620 Os09g48180 At2g40620 Os09g48180 Os09g48180 Os09g48180 Os09g48300 Os09g48300 Os09g34880 Os09g34880 Os09g34880 Os09g34880 Os09g34880 Os09g34880 Os09g34890 Os09g34890 Os09g34890 Os09g348900 At2g21230	THY5 HY5-like HY5 HY5 RSG VIP1 RF2a PosF21 RF2b	AK112009     PoGO C       U04295     NM_179917       NM_179917     PoGO C       BAB62558     PoGO C       AF453477     PoGO C       AB005295     PoGO C       AY224425     AK065995       AF225983     PoGO C       AK064429     AF005492       AF005492     X60031       AJ419854     PoGO C       AY466471     AAF600 C       AF463137     PoGO C       AF463137     PoGO C       AF467732     AK108607	AtbZIP11 AtbZIP41 PtrbZIP62 PtrbZIP63 PtrbZIP66 PtrbZIP65 PtrbZIP66 PtrbZIP66 PtrbZIP66 PtrbZIP67 AtbZIP1 AtbZIP1 20sbZIP80 OsbZIP81 OsbZIP81 OsbZIP84 OsbZIP87 OsbZIP86 OsbZIP87 OsbZIP87 OsbZIP87 OsbZIP87 OsbZIP79 PtrbZIP79 PtrbZIP79 PtrbZIP79 PtrbZIP79 PtrbZIP79 PtrbZIP79 PtrbZIP79 PtrbZIP82 PtrbZIP83 PtrbZIP83
PurbZIP45 OsbZIP58 AtbZIP57 OsbZIP58 AtbZIP16 AtbZIP68 PtrbZIP46 OsbZIP61 OsbZIP61 OsbZIP61 OsbZIP61 OsbZIP69 OsbZIP69 OsbZIP69 OsbZIP69 AtbZIP59 AtbZIP59 AtbZIP59 AtbZIP69 OsbZIP60 OsbZIP60 OsbZIP60 OsbZIP60 OsbZIP60 OsbZIP60 OsbZIP61 OsbZIP69 PtrbZIP58 PtrbZIP58 PtrbZIP58 PtrbZIP58 PtrbZIP59 OsbZIP61 OsbZIP61 OsbZIP61 OsbZIP61 OsbZIP61 OsbZIP61 OsbZIP61 OsbZIP61 OsbZIP61 OsbZIP61 OsbZIP61 OsbZIP61 OsbZIP61 OsbZIP63 OsbZIP64 OsbZIP64 OsbZIP64 OsbZIP65 OsbZIP64 OsbZIP64 OsbZIP65	719452 Os02903560 Os12g13170 Al2g35530 Al1g32150 Os07g10890 Os06g39960 Al3g17609 9657788 Os02g10860 Al5g11260 Os11g06170 Os11g06170 Os11g06170 Os12g06520 Al1g43700 Al1g43700 Cos03g1480 Os03g1480 Os03g1480 Os03g1480 Os03g1480 Os03g1480 Os03g1480 Os03g1480 Os03g21800 Os03g3820 Al2g21230 Al2g21230 S56549	THY5 HY5-like HY5 HY5 RSG VIP1 RF2a PosF21 RF2b	AK112009     PoGO       U04295     NM_179917       PoGO     BAB62558       AF453477     PoGO       AB005295     PoGO       AY224425     AK065995       AF225983     PoGO       AK064429     AF005492       X61031     PoGO       AY466471     AK102562       AY0744269     AAF63137       AF467732     AK108607       AF401297     PoGO	AtbZIP11 AtbZIP41 PtrbZIP62 PtrbZIP63 PtrbZIP66 PtrbZIP65 PtrbZIP66 PtrbZIP66 PtrbZIP66 PtrbZIP67 AtbZIP1 AtbZIP1 20sbZIP80 OsbZIP81 OsbZIP81 OsbZIP84 OsbZIP87 OsbZIP86 OsbZIP87 OsbZIP87 OsbZIP87 OsbZIP87 OsbZIP79 PtrbZIP79 PtrbZIP79 PtrbZIP79 PtrbZIP79 PtrbZIP79 PtrbZIP79 PtrbZIP79 PtrbZIP82 PtrbZIP83 PtrbZIP83
PirbZIP45       OsbZIP58       OsbZIP58       OsbZIP58       OsbZIP59       OsbZIP59       OsbZIP59       OsbZIP59       OsbZIP59       OsbZIP60       OsbZIP61       AtbZIP64       PirbZIP47       OsbZIP61       OsbZIP61       OsbZIP61       OsbZIP63       OsbZIP63       OsbZIP63       OsbZIP63       OsbZIP63       OsbZIP63       OsbZIP65       PirbZ1P48       PirbZ1P48       PirbZ1P55       OsbZIP63       OsbZIP63       OsbZIP55       PirbZ1P48       PirbZ1P48       PirbZ1P55       PirbZ1P55       PirbZ1P57       PirbZ1P58       PirbZ1P58       PirbZ1P58       PirbZ1P58       PirbZ1P58       OsbZ1P61       OsbZ1P62       OsbZ1P63       OsbZ1P64       OsbZ1P65       OsbZ1P64	719452 Os02g03580 At1g2150 At2g3550 At1g2150 Os07g10890 Os01g07880 Os06g39960 At3g17609 657788 809109 Os11g06170 Os12g06520 At1g43700 At1g43700 At1g43700 At1g43700 At1g43700 At1g43700 At1g43700 At1g43700 At1g6850 At2g31370 Os03g21800 Os07g48180 At1g6850 At2g40620 At1g6850 At2g40620 Os09g34880 Os09g34880 Os09g34880 Os09g34880 Os09g34880 Os09g34880 Os09g34880 Os09g34880 Os09g34880 Os09g34880 Os09g34880 Os09g34880 Os09g34880 Os09g34880 Os08g3820 Os08g3820 Os08g3820 Os08g3820 Os08g3820 Os08g3820 Os09g3820 Os08g3820 Os08g3820 Os08g3820 Os08g3820 Os08g3820 Os08g3820 Os08g3820 Os08g3820 Os08g3820 Os08g3820 Os08g3820 Os08g3820 Os08g3820 Os08g3820 Os09g3820 Os08g3820 Os08g3820 Os08g3820 Os08g3820 Os08g3820 Os08g3820 Os08g3820 Os08g3820 Os08g3820 Os08g3820 Os08g3820 Os08g3820 Os08g3820 Os08g3820 Os08g3820 Os08g3820 Os08g3820 Os08g3820 Os08g3820 Os109g3820 Os08g3820 Os109g3820 O	THY5 HY5-like HY5 HY5 RSG VIP1 RF2a PosF21 RF2b	AK112009     PoGO C       U04295     NM_179917       PoGO C     BAB62558       AF453477     PoGO F       AB005295     PoGO F       AY224425     AK065995       AF225983     PoGO F       AK064429     PoGO F       AK064429     PoGO F       AK064429     PoGO F       AK1086471     AK102562       AY0744269     PoGO F       AF467732     PoGO F       AK108607     PoGO F       AF401297     AF401297	AtbZIP11 AtbZIP41 PtrbZIP62 PtrbZIP63 PtrbZIP66 PtrbZIP65 PtrbZIP66 PtrbZIP66 PtrbZIP66 PtrbZIP67 AtbZIP1 AtbZIP1 20sbZIP80 OsbZIP81 OsbZIP81 OsbZIP84 OsbZIP87 OsbZIP86 OsbZIP87 OsbZIP87 OsbZIP87 OsbZIP87 OsbZIP79 PtrbZIP79 PtrbZIP79 PtrbZIP79 PtrbZIP79 PtrbZIP79 PtrbZIP79 PtrbZIP79 PtrbZIP82 PtrbZIP83 PtrbZIP83
PirbzIP45       OsbZIP58       OsbZIP58       OsbZIP58       AtbZIP16       AtbZIP16       AtbZIP68       PirbZIP46       OsbZIP59       OsbZIP59       OsbZIP61       AtbZIP68       PirbZIP46       OsbZIP61       AtbZIP68       PirbZIP48       OsbZIP61       AtbZIP68       PirbZIP48       OsbZIP61       OsbZIP63       AtbZIP64       PirbZIP48       OsbZIP63       AtbZIP64       OsbZIP63       OsbZIP63       OsbZIP63       OsbZIP63       OsbZIP63       OsbZIP63       OsbZIP64       OsbZIP65       PirbZIP57       PirbZIP58       PirbZIP59       OsbZIP63       OsbZIP64       OsbZIP65       OsbZIP65       OsbZIP65       OsbZIP65       OsbZIP65       OsbZIP65       OsbZIP65	719452 Os02903560 Os12g13170 Al2g35530 Al1g32150 Os07g10890 Os06g39960 Al3g17609 9657788 Os02g10860 Al5g11260 Os11g06170 Os11g06170 Os11g06170 Os12g06520 Al1g43700 Al1g43700 Cos03g1480 Os03g1480 Os03g1480 Os03g1480 Os03g1480 Os03g1480 Os03g1480 Os03g1480 Os03g21800 Os03g3820 Al2g21230 Al2g21230 S56549	THY5 HY5-like HY5 RSG VIP1 RF2a PosF21 RF2b	AK112009     PoGO C       U04295     NM_179917       NM_179917     PoGO C       BAB62558     PoGO C       AF453477     PoGO C       AB005295     PoGO C       AY224425     AK065995       AF225983     PoGO C       AK065492     X61031       AK102562     Ay0744269       AAF63137     PoGO C       AF4667732     AK108607       AF401298     PoGO C	AtbZIP11 AtbZIP41 PtrbZIP62 PtrbZIP63 PtrbZIP66 PtrbZIP65 PtrbZIP66 PtrbZIP66 PtrbZIP66 PtrbZIP67 AtbZIP1 AtbZIP1 20sbZIP80 OsbZIP81 OsbZIP81 OsbZIP84 OsbZIP87 OsbZIP86 OsbZIP87 OsbZIP87 OsbZIP87 OsbZIP87 OsbZIP79 PtrbZIP79 PtrbZIP79 PtrbZIP79 PtrbZIP79 PtrbZIP79 PtrbZIP79 PtrbZIP79 PtrbZIP82 PtrbZIP83 PtrbZIP83
PirbZIP45       OsbZIP58       OsbZIP58       OsbZIP58       OsbZIP59       OsbZIP59       OsbZIP59       OsbZIP59       OsbZIP59       OsbZIP60       OsbZIP61       AtbZIP64       PirbZIP47       OsbZIP61       OsbZIP61       OsbZIP61       OsbZIP63       OsbZIP63       OsbZIP63       OsbZIP63       OsbZIP63       OsbZIP63       OsbZIP65       PirbZ1P48       PirbZ1P48       PirbZ1P55       OsbZIP63       OsbZIP63       OsbZIP55       PirbZ1P48       PirbZ1P48       PirbZ1P55       PirbZ1P55       PirbZ1P57       PirbZ1P58       PirbZ1P58       PirbZ1P58       PirbZ1P58       PirbZ1P58       OsbZ1P61       OsbZ1P62       OsbZ1P63       OsbZ1P64       OsbZ1P65       OsbZ1P64	719452 Os02g03580 At1g2150 At2g3550 At1g2150 Os07g10890 Os01g07880 Os06g39960 At3g17609 657788 809109 Os11g06170 Os12g06520 At1g43700 At1g43700 At1g43700 At1g43700 At1g43700 At1g43700 At1g43700 At1g43700 At1g6850 At2g31370 Os03g21800 Os07g48180 At1g6850 At2g40620 At1g6850 At2g40620 Os09g34880 Os09g34880 Os09g34880 Os09g34880 Os09g34880 Os09g34880 Os09g34880 Os09g34880 Os09g34880 Os09g34880 Os09g34880 Os09g34880 Os09g34880 Os09g34880 Os08g3820 Os08g3820 Os08g3820 Os08g3820 Os08g3820 Os08g3820 Os09g3820 Os08g3820 Os08g3820 Os08g3820 Os08g3820 Os08g3820 Os08g3820 Os08g3820 Os08g3820 Os08g3820 Os08g3820 Os08g3820 Os08g3820 Os08g3820 Os08g3820 Os09g3820 Os08g3820 Os08g3820 Os08g3820 Os08g3820 Os08g3820 Os08g3820 Os08g3820 Os08g3820 Os08g3820 Os08g3820 Os08g3820 Os08g3820 Os08g3820 Os08g3820 Os08g3820 Os08g3820 Os08g3820 Os08g3820 Os08g3820 Os109g3820 Os08g3820 Os109g3820 O	THY5 HY5-like HY5 HY5 RSG VIP1 RF2a PosF21 RF2b	AK112009     PoGO C       U04295     NM_179917       PoGO C     BAB62558       AF453477     PoGO F       AB005295     PoGO F       AK065995     AF0GO F       AK064429     AK064992       X61031     PoGO F       AY466471     AK102562       AY0744269     AAF63137       AK108607     PoGO F       AF401298     AF401298	AtbZIP11 AtbZIP41 PthZIP63 PthZIP65 PthZIP66 PthZIP66 PthZIP66 PthZIP66 PthZIP66 PthZIP67 AtbZIP1 AtbZIP1 PthZIP67 PthZIP69 PthZIP70 PthZIP70 PthZIP70 PthZIP70 PthZIP70 PthZIP70 PthZIP70 PthZIP70 PthZIP70 PthZIP70 PthZIP72 PthZIP80 OsbZIP87 OsbZIP87 OsbZIP87 OsbZIP77 PthZIP37 PthZIP37 PthZIP39 PthZI
PirbzIP45       OsbZIP58       OsbZIP58       OsbZIP58       AtbZIP16       AtbZIP16       AtbZIP68       PirbZIP46       OsbZIP59       OsbZIP59       OsbZIP50       OsbZIP61       AtbZIP64       PirbZIP48       OsbZIP61       AtbZIP59       AtbZIP59       AtbZIP68       PirbZIP44       OsbZIP61       OsbZIP63       AtbZIP59       AtbZIP59       PirbZIP44       OsbZIP69       OsbZIP69       OsbZIP69       OsbZIP69       OsbZIP69       OsbZIP61       OsbZIP62       AtbZIP52       PirbZIP57       PirbZIP58       PirbZIP59       OsbZIP61       OsbZIP62       OsbZIP63       OsbZIP64       OsbZIP65       OsbZIP65       OsbZIP65       OsbZIP65       OsbZIP65       OsbZIP65	719452 Os02g03580 At1g2150 At2g3550 At1g2150 Os01g13170 At2g3550 Os01g0780 Os01g0780 Os01g0780 Os01g0780 Os05g39960 At3g17609 At3g17609 At3g17609 Os11g06170 Os12g06520 At1g43700 At1g43700 At1g43700 At1g43700 At1g43700 At1g43700 At1g43700 At1g43700 At1g43700 At1g40620 At1g06850 At2g1370 Os03g21800 Os07g48180 At2g40620 Os09g4880 At2g40620 Os09g4880 Os09g4880 Os09g4880 Os09g34880 Os09g34880 Os09g34880 Os09g34880 Os09g34880 Os09g34880 Os09g34880 Os09g34880 Os09g34880 Os09g34880 Os09g34880 Os09g34880 Os09g34880 Os09g34880 Os09g34880 Os09g34880 Os09g34880 Os09g3480 Os09g3480 O	THY5 HY5-like HY5 RSG VIP1 RF2a PosF21 RF2b	AK112009     PoGO C       U04295     NM_179917       NM_179917     PoGO C       BAB62558     PoGO C       AF453477     PoGO C       AB005295     PoGO C       AY224425     AK065995       AF225983     PoGO C       AK065492     X61031       AK102562     Ay0744269       AAF63137     PoGO C       AF4667732     AK108607       AF401298     PoGO C	AtbZIP11 AtbZIP41 PthZIP63 PthZIP65 PthZIP66 PthZIP66 PthZIP66 PthZIP66 PthZIP66 PthZIP67 AtbZIP1 AtbZIP1 PthZIP67 PthZIP69 PthZIP70 PthZIP70 PthZIP70 PthZIP70 PthZIP70 PthZIP70 PthZIP70 PthZIP70 PthZIP70 PthZIP70 PthZIP72 PthZIP80 OsbZIP87 OsbZIP87 OsbZIP87 OsbZIP72 PthZIP73 PthZIP73 PthZIP73 PthZIP73 PthZIP73 PthZIP73 PthZIP39 AtbZIP72 PthZIP39 PthZIP39 AtbZIP72 PthZIP39 PthZIP39 PthZIP39 AtbZIP72 PthZIP39 PthZIP39 AtbZIP72 PthZIP39 PthZIP39 AtbZIP72 PthZIP39 PthZIP39 PthZIP39 PthZIP39 AtbZIP72 PthZIP39 PthZI
PurbZIP45 OsbZIP58 AtbZIP57 OsbZIP58 AtbZIP16 AtbZIP68 PtrbZIP46 DsbZIP65 OsbZIP61 OsbZIP61 OsbZIP67 OsbZIP69 OsbZIP67 OsbZIP67 OsbZIP68 AtbZIP59 PtrbZIP48 OsbZIP69 OsbZIP69 OsbZIP69 AtbZIP59 AtbZIP59 AtbZIP59 AtbZIP59 AtbZIP59 AtbZIP59 AtbZIP59 AtbZIP59 AtbZIP59 AtbZIP59 OsbZIP61 OsbZIP61 OsbZIP61 OsbZIP63 OsbZIP71 OsbZIP63 OsbZIP59 PtrbZIP58 PtrbZIP58 PtrbZIP58 PtrbZIP58 OsbZIP61 OsbZIP61 OsbZIP61 OsbZIP63 OsbZIP63 OsbZIP61 OsbZIP63 OsbZIP61 OsbZIP63 OsbZIP61 OsbZIP63 OsbZIP63 OsbZIP61 OsbZIP63 OsbZIP63 OsbZIP63 OsbZIP63 OsbZIP61 OsbZIP63 OsbZIP64 OsbZIP63 OsbZIP64 OsbZIP63 OsbZIP64 OsbZIP63 OsbZIP64 OsbZIP63 OsbZIP64 OsbZIP63 OsbZIP64 OsbZIP64 OsbZIP64 OsbZIP64 OsbZIP64 OsbZIP64 OsbZIP64 OsbZIP64 OsbZIP64 OsbZIP64 OsbZIP64 OsbZIP64 OsbZIP64 OsbZIP64 OsbZIP64 OsbZIP64 OsbZI	719452 Os02903560 Os12913170 Al2935530 Os07910890 Os06939960 Al391760 Os07910890 Os06939960 Al3917609 Os11906170 Os11906170 Os11906170 Os11906170 Os11906170 Os12906520 Al1943700 Al1943700 Al1943700 Co80934060 Al2931370 Al196070 Al1943700 Co80934080 Os03921800 Os03921800 Os03921800 Os03921800 Os03921800 Os03921800 Os03921800 Os03921800 Os03921800 Os03921800 Os03921800 Os03921800 Os03921800 Os03934820 Al290220 Al290220 Al290220 Al290220 Os03903550 Os0390350	THY5 HY5-like HY5 RSG VIP1 RF2a PosF21 RF2b	AK112009     PoGO C       U04295     NM_179917       PoGO C     BAB62558       AF453477     PoGO F       AB005295     PoGO F       AK065995     AF0GO F       AK064429     AK064992       X61031     PoGO F       AY466471     AK102562       AY0744269     AAF63137       AK108607     PoGO F       AF401298     AF401298	AtbZIP11 AtbZIP41 PthZIP63 PthZIP65 PthZIP66 PthZIP66 PthZIP66 PthZIP66 PthZIP66 PthZIP67 AtbZIP1 AtbZIP1 PthZIP67 PthZIP69 PthZIP70 PthZIP70 PthZIP70 PthZIP70 PthZIP70 PthZIP70 PthZIP70 PthZIP70 PthZIP70 PthZIP70 PthZIP72 PthZIP80 OsbZIP87 OsbZIP87 OsbZIP87 OsbZIP72 PthZIP73 PthZIP73 PthZIP73 PthZIP73 PthZIP73 PthZIP73 PthZIP39 AtbZIP72 PthZIP39 PthZIP39 AtbZIP72 PthZIP39 PthZIP39 PthZIP39 AtbZIP72 PthZIP39 PthZIP39 AtbZIP72 PthZIP39 PthZIP39 AtbZIP72 PthZIP39 PthZIP39 PthZIP39 PthZIP39 AtbZIP72 PthZIP39 PthZI
PirbZIP45       OsbZIP58       OsbZIP58       OsbZIP58       AtbZIP68       AtbZIP69       OsbZIP59       OsbZIP59       OsbZIP59       OsbZIP59       OsbZIP61       AtbZIP64       PirbZIP46       PirbZIP47       OsbZIP61       OsbZIP61       OsbZIP63       OsbZIP63       OsbZIP64       OsbZIP63       OsbZIP63       OsbZIP64       OsbZIP65       PirbZIP48       PirbZIP48       PirbZIP59       OsbZIP67       OsbZIP67       OsbZIP67       OsbZIP68       PirbZIP55       PirbZIP52       OsbZIP61       OsbZIP62       OsbZIP62       OsbZIP63       OsbZIP63       OsbZIP64       AtbZIP52       PirbZIP53       PirbZIP54       PirbZIP55       PirbZIP56       OsbZIP61       OsbZIP62 <tr< td=""><td>719452 Os02g03580 Atg2150 Atg2150 Os012g13170 At2g35530 Atg2150 Os01g07880 Os01g07880 Os06g39960 At3g17609 657788 809109 Os11g06170 Os12g06520 At1g43700 At1g43700 At1g43700 At1g43700 At1g43700 At1g43700 At1g43700 At1g6850 At1g4482 Os09g34680 At1g4482 Os09g34880 Os07g48180 Os07g48180 Os07g48180 Os07g48180 Os07g48180 Os07g48180 Os07g48180 Os07g48180 Os07g48180 Os07g48180 Os07g48180 Os07g48180 Os07g48180 Os07g48180 Os07g48180 Os08g3820</td><td>THY5 HY5-like HY5 RSG VIP1 RF2a PosF21 RF2b</td><td>AK112009     PoGO C       U04295     NM_179917       PoGO C     BAB62558       AF453477     PoGO F       AB005295     PoGO F       AK065995     AF0GO F       AK064429     AK064992       X61031     PoGO F       AY466471     AK102562       AY0744269     AAF63137       AK108607     PoGO F       AF401298     AF401298</td><td>AtbZIP11 AtbZIP41 PthZIP63 PthZIP65 PthZIP66 PthZIP66 PthZIP66 PthZIP66 PthZIP66 PthZIP67 AtbZIP1 AtbZIP1 PthZIP67 PthZIP69 PthZIP70 PthZIP70 PthZIP70 PthZIP70 PthZIP70 PthZIP70 PthZIP70 PthZIP70 PthZIP70 PthZIP70 PthZIP72 PthZIP80 OsbZIP87 OsbZIP87 OsbZIP87 OsbZIP72 PthZIP73 PthZIP73 PthZIP73 PthZIP73 PthZIP73 PthZIP73 PthZIP39 AtbZIP72 PthZIP39 PthZIP39 AtbZIP72 PthZIP39 PthZIP39 PthZIP39 AtbZIP72 PthZIP39 PthZIP39 AtbZIP72 PthZIP39 PthZIP39 AtbZIP72 PthZIP39 PthZIP39 PthZIP39 PthZIP39 AtbZIP72 PthZIP39 PthZI</td></tr<>	719452 Os02g03580 Atg2150 Atg2150 Os012g13170 At2g35530 Atg2150 Os01g07880 Os01g07880 Os06g39960 At3g17609 657788 809109 Os11g06170 Os12g06520 At1g43700 At1g43700 At1g43700 At1g43700 At1g43700 At1g43700 At1g43700 At1g6850 At1g4482 Os09g34680 At1g4482 Os09g34880 Os07g48180 Os07g48180 Os07g48180 Os07g48180 Os07g48180 Os07g48180 Os07g48180 Os07g48180 Os07g48180 Os07g48180 Os07g48180 Os07g48180 Os07g48180 Os07g48180 Os07g48180 Os08g3820	THY5 HY5-like HY5 RSG VIP1 RF2a PosF21 RF2b	AK112009     PoGO C       U04295     NM_179917       PoGO C     BAB62558       AF453477     PoGO F       AB005295     PoGO F       AK065995     AF0GO F       AK064429     AK064992       X61031     PoGO F       AY466471     AK102562       AY0744269     AAF63137       AK108607     PoGO F       AF401298     AF401298	AtbZIP11 AtbZIP41 PthZIP63 PthZIP65 PthZIP66 PthZIP66 PthZIP66 PthZIP66 PthZIP66 PthZIP67 AtbZIP1 AtbZIP1 PthZIP67 PthZIP69 PthZIP70 PthZIP70 PthZIP70 PthZIP70 PthZIP70 PthZIP70 PthZIP70 PthZIP70 PthZIP70 PthZIP70 PthZIP72 PthZIP80 OsbZIP87 OsbZIP87 OsbZIP87 OsbZIP72 PthZIP73 PthZIP73 PthZIP73 PthZIP73 PthZIP73 PthZIP73 PthZIP39 AtbZIP72 PthZIP39 PthZIP39 AtbZIP72 PthZIP39 PthZIP39 PthZIP39 AtbZIP72 PthZIP39 PthZIP39 AtbZIP72 PthZIP39 PthZIP39 AtbZIP72 PthZIP39 PthZIP39 PthZIP39 PthZIP39 AtbZIP72 PthZIP39 PthZI

_	bZIP no.	Gene code	Synonym	GenBank	
	OsbZIP73	Os11g05640	OsZIP-2a	U04296	
-	OsbZIP75	Os12g06010	OsZIP-2b	U04297	Beco II
D4	AtbZIP62	At1g19490			PoGO J1
	PtrbZIP60	826496			
_					
	OsbZIP74	Os06g41770		AK107021	
	AtbZIP60	At1g42990		AY045964	PoGO K1
	PtrbZIP61	818888			
	OsbZIP44	OslFCC014214			
	A CONTRACTOR OF A CONTRACTOR O	Os02g33560		AK063644	
D5	OsbZIP45				PROLE
	AtbZIP77	At1g35490		AY087319	POGULI
	PtrbZIP83	820200			
	PtrbZIP84	822688			
	OsbZIP46	Os12g09270			
	OsbZIP47	Os11g11100		AK072267	
	AtbZIP76	At1g58110		BT015864	PoGO L2
	AtbZIP78	at?		BT002467	
	PtrbZIP85	584476			
	OsbZIP88			AK407450	
E1	CTRONCHING TOOM	Os08g38020		AK107150	
1.2	OsbZIP89	Os09g29820		AK108319	
	OsbZIP90	Os02g49560			
	OsbZIP91	Os06g42690			
	OsbZIP92	Os02g09830			
	AtbZIP3	At5g15830		AV549429	
	AtbZIP8	At1g68880		AF400621	
	AtbZIP42	AT3g30530		BAB01020	
	AtbZIP42	At5g38800		51.501020	
F1				AC007170	PoGO S1
saste	AtbZIP48	At2g04038		AC007178	
	AtbZIP58	At1g13600		AF332430	
	AtbZIP70	At5g60830			
_	AtbZIP75	At5g08141			
	PtrbZIP72	251247			
	PtrbZIP77	266015			
F2	PtrbZIP78	590335			
	PtrbZIP79	564461			
	PtrbZIP80	566729			
	AtbZIP4	At1g59530		AF400619	
	AtbZIP5	At3g49760		10 100013	
	AtbZIP6				
G1		At2g22850			
	AtbZIP7	At4g37730			SE1
	PtrbZIP73	572012			
	PtrbZIP74	754888			
	PtrbZIP75	764916			
00	PtrbZIP76	774123			
G2	AtbZIP2	At2g18160	GBF5	AF53939	
	AtbZIP11	At4g34590	ATB2		
G3	AtbZIP44	At1g75390	10404-016	AV566155	
1000	PtrbZIP62	710131			
	PtrbZIP62	715285			SE2
	PtrbZIP63 PtrbZIP64				022
		424048			
	PtrbZIP65	719591			
-	PtrbZIP66	649375			
G4	PtrbZIP67	818112			
	AtbZIP1	At5g49450		AF400618	
	AtbZIP53	At3g62420		AF400620	
H1	PtrbZIP68	564400			era
	PtrbZIP69	659068			SE3
-	PtrbZIP70	245573			
	PtrbZIP71	816720			
H2	OsbZIP80	Os07g03220			
	OsbZIP81	Os03g56010			
					SM1
	OsbZIP82	Os12g43790			
	OsbZIP83	Os03g47200		Allehonee	_
0 11	OsbZIP84	Os01g36220		AK110526	
~11	OsbZIP85	Os03g19370	100000000	AK109929	SM2
	OsbZIP86	Os05g03860	LIP19	X57325	
	OsbZIP87	Os12g37410	OBF1	AB185280	Y
	OsbZIP76	Os08g26880		AK100580	0
	OsbZIP77	Os09g13570		AK064903	6142
0 12	OsbZIP78	Os02g03960		AK070887	SM3
12	OsbZIP79				
	AtbZIP72	At5g07160			
-	PtrbZIP37	767814			
	PtrbZIP81	751080			
	PtrbZIP82	767813			
10	PtrbZIP89	777882			
0 13		111002			

Figure 3. Classification of bZIPs from Arabidopsis, black cottonwood and rice. Thirteen groups of homologues (A to L, and S) were defined through NJ phylogenetic analyses with the bZARP set (Figures S1 and S3). The organization into Possible Groups of Orthologues (PoGOs) was done by more refined NJ phylogenetic analyses inside each group of homologues, including also sequences from other eudicots and monocots. The alignment used for these analyses corresponds to a concatenated sequence of the group-specific conserved motifs identified employing MEME (http://meme.sdsc.edu/meme/website/intro.html; Figure 2). (\*) Represents genes that lack group-wise conserved motifs, thus they were included inside a PoGO according to their best hit to another bZIP. Because the relation of AtbZIP72, PtrbZIP37, 81, 82 and 89 could not be clarified, they were not included in any of the groups of homologous or orthologous genes. One Possible Group of Paralogues (PoGP I1) was found in Arabidopsis. Column 'Gene code' provides the gene identifiers for Arabidopsis, black cottonwood and rice bZIP sequences taken from TAIR (http://www.arabidopsis.org/), JGI (http://www.jgi.doe.gov/) or TIGR (http://www.tigr.org/), respectively. 'Synonym' indicates published and often cites names of bZIP genes. The GenBank accession numbers of nucleotide sequences are given. doi:10.1371/journal.pone.0002944.q003

proved unsuccessful, we propose that up to three additional eudicot-monocot PoGOs, besides S1, exist in Group S (as a minimal representation of the three possible monocot and eudicot PoGOs). The difficulty of organizing Group S bZIPs into PoGOs that comprise both eudicots and monocots sequences may reflect an increased evolutionary rate after their emergence. Rapid evolution can mainly be explained by relaxation of purifying selection or by positive selection. We used the Yang algorithm [73] to verify whether lineage-specific dN/dS ratios in Arabidopsis, black cottonwood and rice (the  $\omega$  parameter, [74,75]) of Group S were different from that of all other groups. The  $\omega$  value for Group S (0.12) was found to be significantly different from the average  $\omega$  calculated for all other groups (0.03, likelihood ratio test  $\chi^2_{df=1}$ , p < 0.01). Despite being under purifying selection ( $\omega < 1$ ), the value of  $\omega$  for Group S is four times higher than the average. Thus it can be concluded that purifying selection is relaxed in this group, explaining the higher rate of sequence divergence among its members. Low selective constraint (i.e., low purifying selection) is a hallmark of more recently duplicated genes and can be correlated with functional diversification [76]. The extensive amplification of Group S members in angiosperms (see below) further supports the notion that functional diversification partly related to the control of energy metabolism is operating among Group S genes.

In Group G, we observed one PoGO that is restricted to monocots (PoGO G4; Figure S10). This may be explained by gene gain at an early phase of monocot radiation, or alternatively by gene loss in the ancestor of the eudicot lineage. Our analysis also revealed the existence of a Possible Group of Paralogues (PoGP) restricted to Group I in Arabidopsis (PoGP I1, Figure S12). This PoGP most probably reflects a recent duplication event followed by rapid divergence in the Arabidopsis lineage. As PoGO G4 and PoGP I1 are restricted to distinct evolutionary lineages, they probably do not play essential (common) roles in angiosperms as a whole. This conclusion is supported by the fact that EmBP from maize and wheat, both assigned to PoGO G4, control reserve protein (prolamin) production [77] which can be considered a monocot-specific function.

Gene duplication is an important means of evolutionary diversification. Therefore, PoGOs that preferentially expanded during angiosperm evolution are expected to include genes that were particularly important for establishing angiosperm-specific physiological or functional characteristics. Of the 13 groups of homologous genes, Groups A, D, E, I and S contain more genes per PoGO than the average (approximately six genes per PoGO, Figure S17), indicating their preferential contribution to the evolution of adaptive characteristics in angiosperms. Interestingly, Groups A, D and S include genes for responses and adaptation to environmental factors (abiotic and biotic stresses in Groups A/S and D, respectively; Table S4) and the control of energy use (Group S; Table S4). These observations raise the possibility that genes of these groups were particularly important for the colonization of new habitats and consequently for the radiation and expansion of angiosperms (Text S1d). Additionally, some PoGOs have a conserved one-to-one gene relationship, indicating that their genes may play a pivotal role during development (Text S1e)

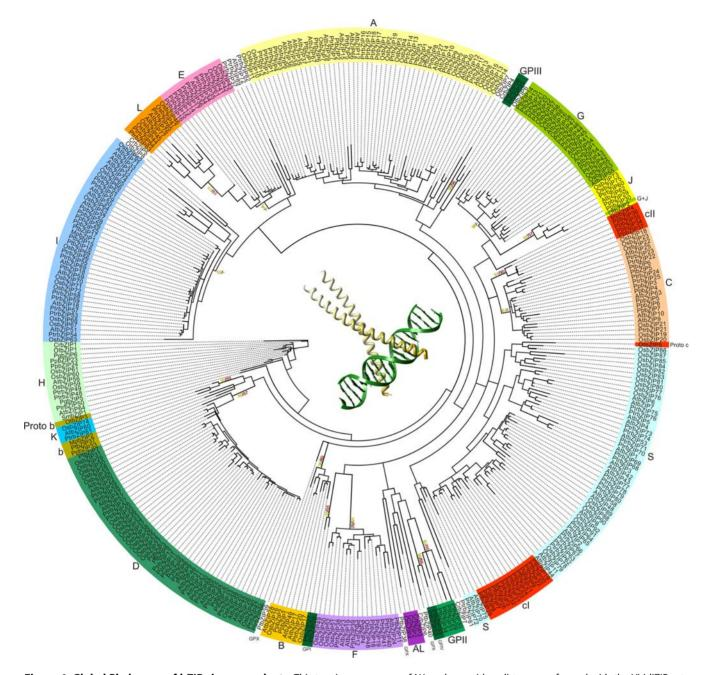
In summary, we propose the existence of 31 monocot-eudicot PoGOs in Groups A to L, one monocot-specific PoGO (G5), one PoGP (I1) in Arabidopsis, and possibly three PoGOs in Group S. The 34 PoGOs are likely to be related to 34 possible ancestral functions of bZIPs in angiosperms (Figure 3, and Text S1d).

# Tracing the Origin and Diversification of *bZIP* Genes in Green Plants

Based on the phylogenetic analyses and the bZIP gene structures from Arabidopsis, black cottonwood and rice, we propose a model for the evolution of angiosperm bZIPs (Figure 1A). This model proposes two large clades encompassing Groups A, D, F, G and J, and Groups B, C, E, H, I, K and L, respectively. Groups B, H and K, Groups E and L, and Groups D and F are sister groups, as evidenced by their bootstrap support. Furthermore, the conserved intron position in the bZIP domain shared by Groups A, D, G and J, as well as the one shared by Groups C, E, H, I, K and L (Figure S3) supports the hypothesis that these groups diverged from a common ancestor. We were not able to establish a clear relationship of Group S to any of the two larger groups. It may have an independent ancestral origin, constituting a third group, or may have evolved from one of the two large groups (Figure 1A).

To identify groups of homologues among the major eukaryotic lineages, i.e. animals, fungi, and plants, we performed a large-scale phylogenetic analysis using the conserved bZIP region of all bZIPs from Homo sapiens [78], Caenorhabditis elegans (http://www.wormbase. org/), Drosophila melanogaster [79], Saccharomyces cerevisiae (http:// mips.gsf.de/genre/proj/yeast/), A. thaliana and O. sativa. This analysis revealed that bZIPs of each of these lineages share only one common ancestor (data not shown) which is in accordance with the fact that only a single bZIP sequence is present in the primitive eukaryote Giardia lamblia [80,81], perhaps representing the bZIP gene content prior to the plant/animal/fungal separation [80]. The function of this unique ancestral gene may be related to unfolded protein (UPR) and oxidative stress responses (see below). Deep evolutionary analyses have also been performed for the homeodomain and MADS-box families and it appears that their member TFs derived from at least two genes present in the last common ancestor of the three eukarvotic kingdoms [19,82]. It has been proposed that one of the ancestral functions of the MIKC<sup>c</sup> class of MADS-box genes is an involvement in reproductive organ development [83,84]. Although this function appears to be conserved, it is still not clear whether it has a monophyletic origin.

We identified 7, 8, and 40 bZIP genes, respectively, in the genomes of the algae *Chlanydomonas reinhardtii* and *Ostreococcus tauri* and the moss *Physcomitrella patens* (however, a complete bZIP domain is missing in three of the moss proteins). Additionally, we identified bZIP sequences from assembled ESTs of species representing the most relevant divisions of the green plants from which sequences are available: four bZIP genes in the bryophyte *Marchantia polymorpha*, one each in the ferns *Selaginella moellendorffii* and *Adiantum capillus-veneris*, and 40 and nine, respectively, in the gymnosperms *Pinus taeda* and *Picea glauca* (Table S5). Although no complete genomic sequences were available for ferns or gymno-



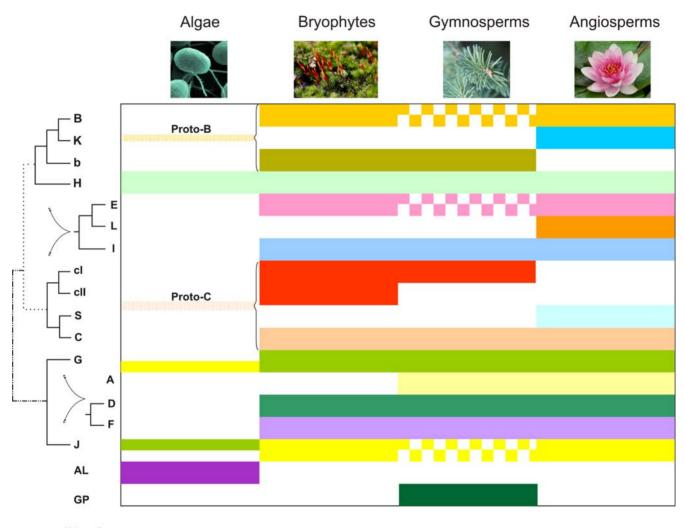
**Figure 4. Global Phylogeny of bZIPs in green plants.** This tree is a consensus of NJ analyses with p-distance performed with the ViridiZIP set. Bootstrap values in yellow were calculated from NJ analysis (PAM matrices, and with 44 and 60 amino acid alignments; only the highest bootstrap values are shown). Bootstrap values in red were calculated from ML analyses using the JTT+ $\Gamma$  evolutionary model (either with 44 or 60 amino acid alignments; only the highest bootstrap values are shown). GPX, GPI, GPII, GPII, GPIII, and GPIV indicate putative gymnosperm specific groups. Each group of homologues is colored following the same colour scheme used in Tables I and SV. The center of the tree depicts a typical bZIP dimer bound to DNA, representing the conserved bZIP domain (GCN4 from *Saccharomyces cerevisiae*; Protein Data Bank entry 2DGC). doi:10.1371/journal.pone.0002944.q004

sperms, a considerable number of ESTs is available for the latter. We assembled a set of 345 bZIPs from algae to angiosperms (ViridiZIP set) for phylogenetic analyses (Figures 1B, 1C and 4).

Our study revealed that Group H is the most conserved group of bZP homologues; members of this group are present in all green plant lineages. This observation is particularly interesting because Group H includes HY5 and HYH that are important regulators of light responses and anthocyanin biosynthesis (Table S4). We therefore propose that Hy5-like bZIPs control lightdependent processes in all green plants. Similar to bZIPs in Group H, DOF transcription factors involved in light responses (subfamily A) also appear to be well conserved, suggesting that genes involved in light-related functions are under strong selective constraints [85]. In Arabidopsis Hy5-mediated photomorphogenesis is negatively regulated by the E3 ubiquitin ligase Cop1, which ubiquitylates Hy5 protein leading to its degradation [86]. We detected Cop1-related proteins in Physcomitrella, in agreement with previous results, as well as the Cop1-interaction motif in Physcomitrella Hy5-like bZIPs, suggesting that the genetic toolkit for photomorphogenesis described in angiosperms is also present in mosses [87]. We also detected a single gene similar to *COP1* in Ostreococcus (ID 30007), but while in higher plants Cop1 protein contains a RING domain at the N-terminus, followed by multiple WD40 repetitions [88], this order is reversed in the Ostreococcus protein. Moreover, a Cop1 interaction site (Table S2) was not detected in the algal *HY5*-orthologues OtbZIP1 or CrbZIP1, or in any other green algae bZIP. Nevertheless, we found one Cop1-related protein in the red alga *Cyanidioschyzon merolae* (ID CMK039C; http://merolae.biol.s.u-tokyo.ac.jp/). Cop1-like proteins are also known in animals where they promote the degradation of the bZIP transcription factor c-Jun [88], suggesting

Copl-dependent protein degradation to be a regulatory scheme conserved in most eukaryotes.

Groups B, C, D, E, F, G, I and J were present in the most recent common ancestor (MRCA) of bryophytes and tracheophytes, indicating a functional connection to the colonization of the terrestrial environment (Figure 5). Some of these genes play a role in light responses (Group G), nitrogen/carbon balance control (Groups C and G), and ion responses (Group D), which are some of the important features that developed further in embryophytes (Table S4). Moreover, it appears that during the evolution from early land plants to angiosperms, Group D and I genes amplified



---- NJ +p-distance+gene structure

····· Gene structure

---- Most parsimonious relationship

----- Probable birth places

**Figure 5. Phylogenetic profile and structure of bZIPs in green plants.** Groups E, L and I belong to the same branch as Groups Proto-B, Proto-C and H but their exact position is not clear (Figure 1A). Similarly, Groups A, D and F do not have a clear position, though they belong to the same branch as Groups G and J (Figure 1A). The relation of Groups AL and GP to the other groups could not be established. bZIPs of the species studied here were grouped at the level of higher taxa, i.e., algae (represented by *C. reinhardtii* and *O. tauri*); bryophytes (*P. patens*); gymnosperms (*P. glauca* and *P. taeda*), and angiosperms (*O. sativa, A. thaliana* and *P. trichocarpa*). Solid boxes indicate that at least one bZIP was found for a given group of homologues in the respective taxon. Squared boxes indicate that homologous bZIP sequences were not yet observed in gymnosperms, possibly due to sampling limitations. Notably, however, sequences of the respective groups are conserved in bryophytes and angiosperms. Dashed lines with brackets shown in Groups Proto-B and Proto-C indicate that there is an orthologous bZIP in at least one of the algal species, although it does not strictly belong to any of the homologous groups. The half lines present in G and J indicate the presence of common orthologues in algae. Groups AL, GP, K, L and S appear to be lineage specific. doi:10.1371/journal.pone.0002944.g005

doi.10.1571/journal.pone.0002544.9005

more than genes of the other groups of homologues (5 to 10, and 4 to 11 genes in groups D and I, respectively), strongly suggesting that both groups were particularly important for this transition. Several Group D genes are involved in biotic stress responses (Table S4) indicating that improved pathogen defense was important for land plant evolution. Some bZIP genes of Group I control the expression of vascular genes (Table S4), which are central to vascular tissue development in tracheophytes.

Group A probably first appeared in the MRCA of spermatophytes and may thus be related to seed formation (Figure 5). As a matter of fact, Group A bZIPs often have functions in seed development, ABA responsiveness and fruit maturation (Table S4). Moreover, they are elements of ABA-dependent signaling pathways that coordinate responses to desiccation/dehydration and salt stress. ABA-mediated signaling is known in Physcomitrella [89,90], however, Group A bZIPs are not present in this organism (Figure 5), indicating a less developed ABA regulatory network (Text S1f).

According to our data Groups K, L and S are angiospermspecific (Figure 5). However, due to sampling limitations we can not formally exclude the possibility that these groups are also present in gymnosperms. Additionally, this analysis eliminates the hypothesis that Group S has an independent ancestral origin (Figures 1A and 1C).

We also detected Group NA, a possible group of homologues exclusively present in non-angiosperm plants (Figure S18, and Text S1g). This finding is intriguing as genes conserved in mosses and gymnosperms are expected to represent general plant functions. Group NA bZIPs may thus have lineage-specific roles unimportant for angiosperms; the reduction of a dominant gametophyte during angiosperm evolution combined with a concomitant gene loss is an example for this. Alternatively, gene loss could have played a key role in the acquisition of important features in angiosperms, as seen for *KNOX* genes [91]; or, the roles played by bZIPs of Group NA could have been taken over by non-related but functionally analogous genes (non-orthologous gene displacement).

#### Ancestral Relationships in Groups B and C

The above analysis in combination with detailed sequential NJ analyses restricted to algal, moss and/or Arabidopsis sequences revealed two new groups, i.e. Groups Proto-B and Proto-C (Figure 1B). Group Proto-C encompasses Group C (Figure 1A) and two new Groups, cI and cII that correspond to the sequences previously identified in Group NA (Figure S18). While cI appears to be restricted to bryophytes, cII is found up to gymnosperms, and C is present up to angiosperms (Figures 1C and 5). Notably, in all phylogenetic analyses Group S appeared to be more attracted by Groups C, cI and cII (Figures 1C, 4 and 5), suggesting it originated from Group Proto-C, probably by gene duplication followed by rapid evolution. This finding is supported by the observation that bZIPs tend to dimerize with more similar partners, e.g. AtbZIP10 (Group C) with AtbZIP53 (Group S) [34,92]. Additionally, members of Group C (AtbZIP63) and S (ATB2, GBF5, AtbZIP1 and AtbZIP53) participate in the control of energy metabolism and thus share similar functions (Table S4). Moreover, Group Proto-C possesses one *bZIP* gene, *OtbZIP5* from Ostreococcus, supporting the model that the biological functions played by bZIPs of Group C/S, such as oxidative stress responses associated with AtbZIP10 [40] and energy metabolism control mediated for example by GBF5 [41], are at least partially present in all green plants. Importantly, oxidative stress signaling involving bZIPs has been reported in yeast and men and thus appears to be conserved in all eukaryotes [93-97].

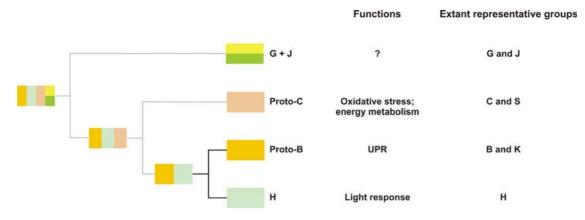
Group Proto-B consists of Group B, which includes members from bryophytes and angiosperms, a new group of homologues (Group b) that is apparently restricted to bryophytes and gymnosperms, and the Ostreococcus gene OtbZIP3 (Figures 1B, 4 and 5). Based on our initial phylogenetic analysis of angiosperm sequences (Figure 1A) and tree topology (Figures 1C and 4) we concluded that angiosperm-specific Group K is not only a sister group of B, but very likely also emerged from Proto-B. Members of Group K are likely to have a role in the unfolded protein response (UPR), a cellular process involving the endoplasmic reticulum (ER) that counteracts cellular stress when incorrectly folded proteins accumulate [43]. bZIPs involved in this response are known in mammals and yeast and thus appear to be conserved in many lineages [98,99]. Recently, Liu et al. [42] demonstrated a role of Arabidopsis AtbZIP17 (Group B) in the UPR pathway, supporting the hypothesis that Group K emerged from Group B, and that OtbZIP3 plays a similar role. Members of Groups B and K (like animal bZIP proteins involved in UPR) posses a trans-membrane domain for ER attachment (Table S2), but members of Group K lack the cleavage site recognized by the so-called site-1 protease (S1P). Most likely, the two groups function in different branches of the UPR pathway. Additionally, we looked for the presence of both trans-membrane and S1P interaction domains in other plant proteins. The trans-membrane domain is present in all Group B and K bZIPs from green plant lineages, whereas the S1P interaction domain was not found in some of them, perhaps due to missing sequence data.

Another important result of our analysis is that Ostreococcus sequences could be included, with significant bootstrap support, into Groups Proto-C (*OtbZIP5*) and Proto-B (*OtbZIP3*; Figure 1B). Moreover, Ostreococcus *OtbZIP2* was found to significantly cluster with Groups G and J, forming a new group named G+J (Figure 1B).

In conclusion, our results indicate that four Ostreococcus bZIPgenes can be assigned to Groups Proto-C (OtbZIP5), Proto-B (OtbZIP3), G+J (OtbZIP2), and H (OtbZIP1), defining four orthologous relationships between algal and five groups of homologues from terrestrial plants (Figure 6). This data suggests the presence of at least four founder genes in the MRCA of green plants. Our analysis also indicates that Groups H (including OtbZIP1 and CrbZIP1) and Proto-B (including OtbZIP3) originated from a common ancestral gene (Figure 1B). However, their relationship with Proto-C (OtbZIP5) and G+J (OtbZIP2), and the relationship of the four founder genes to the possible monophyletic origin of bZIPs in green plants could not be determined. The most parsimonious model that can explain the origin of the four ancestral bZIPs is shown in Figure 6. The assumption that Group Proto-C and Groups H/Proto-B share a common ancestral gene was inferred from the observation that angiosperm Groups C, B and H also cluster together (Figure 1A). Similarly, all DOF TFs appear to have originated from a single founder gene from subfamily A, which was present in the MRCA of green plants and might have played a role in light-regulated mechanisms [18]. In addition, MADS-box TYPE II (MIKC<sup>c</sup>) and HD-Zip class III TF families each emerged from a single founder gene present in the MRCA of streptophytes that was possibly involved in haploid reproductive cell differentiation [84] or control of apical growth [23,24], respectively.

#### **bZIP** Evolution in Plants

Our data show that Group C and B members are elements of the oxidative stress signaling and UPR pathways, respectively, which appear to be crucial in all eukaryotes. This observation and the likely monophyletic origin of bZIPs of the main eukaryotic lineages (plants, animals, and fungi) suggest that the common bZIP ancestor was a multifunctional regulatory factor. An important



**Figure 6. Most parsimonious model explaining the emergence of the four green plant founder** *bZIP* **genes.** The four founder genes (in Groups G+J, Proto-C, Proto-B and H) are derived from a unique ancestral gene common to all eukaryotes. Groups Proto-B and Proto-C most likely derived from a multifunctional UPR/oxidative stress gene. Groups Proto-B and H are sister groups and their relationship to Group Proto-C was found by analyzing angiosperm bZIPs (Figure 1A). Group G+J is the ancestral group of a large set of *bZIP* genes included in Groups A, D and F, but the ancestral function played by this group is still largely unknown. doi:10.1371/journal.pone.0002944.g006

consequence of this model is that Group H, which has a central role in light-mediated control, emerged from bZIPs of the oxidative stress and UPR regulatory modules. The integration of the branch leading to Group G+J, however, remains unclear which is partially due to the fact that functional information is limited and restricted to Group G that plays a role in light and ABA signaling.

From the extant algal sequences that do not cluster into any of the homologous groups of streptophytes, only a single group of homologues restricted to algae could be detected (Group AL; Figures 1C and 5). In most cases bZIP sequences from Chlamydomonas and Ostreococcus do not cluster together at all. This observation indicates that bZIPs evolved differently in the algal lineages, probably reflecting adaptations to different ecological niches; Chlamydomonas lives in fresh water, while Ostreococcus lives in sea water.

We estimated the number of bZIPs in the MRCA of all land plants (embryophytes), using the method of Hahn *et al.* [100]; the MRCA most likely had 64 bZIPs that expanded to 83 in the branch leading to seed plants. The rate of gene gain-loss,  $\lambda$ , in the seed plant lineage was found to be  $2.01 \times 10^{-3}$  per million years, which is similar to estimates for yeast (0.002) [100] and mammals (0.0016) [101]. We calculated expansions and contractions of the bZIP phylogenetic branches in the land plant lineage, using the estimated value for  $\lambda$ ; this revealed a significant expansion (p < 0.05) of the branch leading to the seed plant lineage. Finally, the evolution of the *b*ZIP gene family is well explained by the random birth-and-death model in seed plants, i.e., no significant expansions/contractions occurred preferentially in any specific PoGO or group of homologues (Figure S19, and Text S1h).

# Conclusions

In our analysis presented here we systematically classified bZIP TFs into PoGOs and considered existing knowledge about their biological functions to establish a robust methodology to reveal evolutionary relationships of this group of regulatory proteins. The moss Physcomitrella possesses almost five times more bZIP genes (37 genes, Table S5) than the alga Ostreococcus (8 genes), and half the number found in angiosperms (around 80 genes). Group A genes first appeared in the MRCA of spermatophytes and were recruited for seed development or germination but also to fine tune the responses to desiccation/dehydration and salt stress.

Groups K, L and S are seemingly exclusive to angiosperms. Unexpectedly, Groups K and S control processes conserved in all eukaryotes, i.e. UPR and energy homeostasis. This apparent paradox can be explained by the fact that both, Groups K and S derived from the functionally related Groups Proto-B and Proto-C, respectively, that emerged early on during green plant evolution. Group S amplification likely contributed to refining the regulatory circuit controlling the organism's energy status. The most strongly conserved group of homologues in algae and angiosperms is Group H which includes light control factors HY5 and HYH. Group H is representative of one of the four green plant founder bZIP genes. Our data thus establish the hypothesis that bZIP-controlled light responses of Group H emerged (through neofunctionalization) from a multifunctional ancestral gene of the UPR and oxidative stress response pathways (UPR/oxidative stress). The UPR/oxidative stress gene is also the ancestor of two other of the four founder genes, i.e. Groups Proto-B (UPR) and Proto-C (oxidative stress), which most likely diverged through subfunctionalization processes. The fourth founder gene, represented by Groups G and J, is the sister gene of the multifunctional UPR/oxidative stress gene. More functional data for Group Gand I-related bZIPs are required to further elaborate the model of green plant bZIP evolution.

#### **Materials and Methods**

# Datasets of **bZIP** Genes

We generated a bZIP dataset (Angiotot) representing an updated version of the ABZ data set [56]. Plant bZIP sequences were identified as described by Riaño-Pachón et al. [102]. The whole proteomes deduced from the completely sequenced genomes of the algae Ostreococcus tauri [68] and Chlamydomonas reinhardtii [67], the bryophyte Physcomitrella patens [69], and the angiosperm Populus trichocarpa [59] were downloaded from the Joint Genome Institute/Department of Energy (JGI/DOE; http://www.jgi.doe.gov/). Protein sequences for the angiosperm Arabidopsis Information Resource (TAIR; http://www.arabidopsis.org/), and from The J. Craig Venter Institute (http://www.tigr.org/) for the monocot Oryza sativa ssp. japonica [58].

Assembled ESTs from Marchantia polymorpha, Physcomitrella patens, Adiantum capillus-veneris, Selaginella moellendorffii, Picea glauca, Pinus taeda, Brassica napus, Glycine max, Heliathus annus, Medicago truncatula, Solanum lycopersicum, Solanum tuberosum, Hordeum vulgare, Saccharum ssp., Sorghum bicolor, Triticum aestivum and Zea mays were downloaded from the TIGR Plant Transcript Assemblies Database [103]. ESTs from Oryza sativa ssp. indica were downloaded from the Beijing Genomics Institute website (07.11.2006), and assembled into clusters using TGICL [104]. Additional rice bZIP sequences were obtained from the Full Length Rice cDNA Consortium [105]. Some sequences from completely sequenced genomes were re-annotated (Datasets S1 and S2), based on conserved protein motifs and gene structures of each family. The list of abbreviations of the organisms used is given in Table S6.

The tblastn program [106] was used to search for bZIP sequences in rice nucleotide databases (*Oryza sativa* ssp. *indica* [57]; Beijing Genomics Institute, http://btn.genomics.org.cn/rice, and *Oryza sativa* ssp. *japonica*; Syngenta, http://www.syngenta.com/; IRGSP, http://www.gramene.org/) using Angiotot as query. Sequences with an e-value  $<10^{-4}$  were selected to form a subset (SeqZIP), from which false positive hits, corresponding mainly to low complexity regions, and hits that we initially identified using the above procedure were excluded. To identify the open reading frame and gene structure of each SeqZIP sequence, pairwise blastx analyses against their respective Angiotot best hits were performed. Gene structures were defined based on the alignments obtained, the conserved positions of introns in homologous bZIP genes, and the presence of canonical splicing sites (GT-AG). The protocol used for bZIP identification is described in Figure S20.

The procedure used to identify bZIPs in EST datasets was identical to that used for genomic sequences, except that the estwisedb program of the Wise2 package [107] was included to identify the most likely reading frames and its bZIP domains in a given cluster.

#### Phylogenetic Analyses

Alignment of bZIP protein sequences was performed by ClustalX [108], using default parameters, and subsequently adjusted manually. The alignments used for the analyses within each group of homologues represent a concatenated sequence of the different conserved motifs found within each group (Figure 2). The phylogenetic analyses based on amino acid sequences were conducted using MEGA v3.1 [109] and PHYLIP v3.6 [110]. Unrooted phylogenetic tree topologies were reconstructed by Neighbor-Joining (NJ), the distances were obtained using a PAMlike distance matrix [111], or alternatively, using p-distances [112], and the re-sampling of the original bZIP set was a 1,000 bootstrap repetition. Maximum Likelihood (ML) analyses of the bZIP domain (44 and 60 amino acids) were carried out using RAxML [113] with the distances computed using the JTT+ $\Gamma$  evolutionary model [114], and a re-sampling of the original bZIP set of 500 bootstrap repetitions. Bayesian approaches were not employed as they often lead to very liberal estimates of branch confidence that can result in wrong topologies [115]. Additionally, phylogenetic trees for nucleotide sequences, corresponding to the conserved motifs used for proteins, were inferred by means of the maximum likelihood method available in PAUP 4b10 [116]. The TrN+ $\Gamma$ [117] model of sequence evolution was used. Model choice was performed in MODELTEST 3.6 [118] by the likelihood ratio test with significance level set at 1%. ML trees are available upon request. Branch lengths of the tree comprising all species analyzed were estimated by Maximum Likelihood in TREE-PUZZLE v5.2 [119], using the consensus topology inferred by NJ analysis with PAM-like distances. All sequences and alignments used in this study are available upon request.

#### Identification of Conserved Motifs

The putative complete sets of unique bZIPs from Chlamydomonas, Ostreococcus, Physcomitrella, black cottonwood, Arabidopsis and rice served as input for a conserved motif analysis performed with MEME (http://meme.sdsc.edu/meme/meme. html) [120]. Whole protein sequences were employed for this search. A given motif was allowed to appear at any number of repetitions, the maximum width of a motif was set to 80, and the maximum number of motifs was set to 20. The other parameters were used as default. In a complementary approach, each group of homologues was analyzed individually with the parameters described above.

# Phylogenetic Analyses and Identification of Possible Groups of Orthologoues (PoGOs)

The detailed evolutionary analysis of angiosperm bZIP sequence relationships within each group allowed the identification of PoGOs. A PoGO is defined by the following criteria: (i) members of a PoGO have a monophyletic origin, indicated by a bootstrap support greater than 50%; (ii) a PoGO possesses at least one representative gene each from *A. thaliana* and *O. sativa*, assuming that the putative complete sets of *bZIP* genes of these organisms were identified and no selective gene loss had occurred. In case a PoGO is found to be restricted to either monocots or eudicots, the presence of sequences from at least one other species of the same lineage in this PoGO is required; and (iii) the inferred phylogeny should be consistent with the known phylogeny of plant species [56].

#### Identification of Pseudogenes and Genomic Duplications

Search for pseudogenes in Chlamydomonas, Ostreococcus, black cottonwood, Arabidopsis and rice was performed by masking the genomic region for each identified bZIP. Blastx searches were performed against the masked sequences using the Angiotot bZIP database as query. A hit was considered as a pseudogene only if it possessed all or part of the bZIP domain; therefore all hits were compared against bZIP PFAM models [121] and manually cured, eliminating false positives. Genomic duplications in Arabidopsis were identified via "Paralogons in Arabidopsis thaliana" (http://wolfe.gen.tcd.ie/athal/dup) and 'MATDB: Segmental Duplications' from MIPS (Munich Information Center for Protein Sequences; http://www.mips.gsf.de/ projects/plants) (Table S7).

#### Analysis of Gene Family Expansion and Contraction

The evolution of rates of bZIP gene gain and loss along the history of green plants was analyzed by the method of Hahn et al. [100], implemented in CAFÉ [122]. The method models gene family evolution as a stochastic birth-and-death process implemented as a probabilistic graphical model that allows for the inference of the most likely family sizes in the common ancestors of every branching point. In this way one can test the null hypothesis of random change in the family size. To avoid incomplete sampling, only plants with fully sequenced genomes were analyzed. The algorithm developed by Hahn et al. uses a birthand-death parameter,  $\lambda$ , which was also estimated within CAFE. In addition to the parameter  $\lambda$ , CAFE needs divergence times to be entered along with the phylogeny of the organisms used. Since the inference of the size of gene families at deep evolutionary times is not reliable with any of the current methods available (Hahn, personal communication; [100]), we focused on land plants only. Tree topology and divergence times are shown in Figure S19. Significance of the contractions and expansions along branches was accessed by means of the three methodologies available in CAFE: branch cutting, likelihood ratio test, and Viterbi assignments [122].

#### Gene Expression Analysis

Absolute signal intensity values from Arabidopsis ATH1\_22K array (Affymetrix) was obtained through Meta-Analyzer from GENEVESTIGATOR (http://www.genevestigator.ethz.ch/) [123]. The developmental stages were as described by Boyes *et al.* [124]. Massively Parallel Signature Sequencing, MPSS, [125] was also verified for Arabidopsis and rice genes (Datasets S3 and S4).

# **Supporting Information**

**Figure S1** Definition of homologous gene groups A, D and F. This figure is a partial representation of the tree inferred from NJ analysis from the 258 non-redundant set of bZIPs from Arabidopsis, rice and black cottonwood using *p*-distance and 1000 bootstrap repetitions (indicated as percentages at the branch points). The alignment used corresponds to the minimum bZIP domain of 44 amino acids. Groups D and F are sister groups supported by a 50% bootstrap. Rice, black cottonwood and Arabidopsis sequences are represented in orange, dark blue and light blue, respectively.

Found at: doi:10.1371/journal.pone.0002944.s001 (1.01 MB TIF)

**Figure S2** Conserved intron position in the basic motif region of angiosperm bZIP transcription factors. The first leucine of the leucine zipper is highlighted in green, and the conserved asparagine of the basic motif is shown in red. According to the position of the introns, indicated by arrows, four different groups can be observed (1 to 4). bZIPs from Group L have a basic motif five amino acids shorter than that of the other bZIPs, and the conserved asparagine, shown in red, is substituted either by lysine (K) or arginine (R). In bold, the first amino acid after the intron. The *bZIP* genes used in this figure are: *AtbZIP24* (Group F), *AtbZIP45* (Group D), *AtbZIP39* (Group A), *AtbZIP54* (Group G), *AtbZIP62* (Group J), *AtbZIP31* (Group C), *AtbZIP56* (Group H), *AtbZIP76* (Group L), *AtbZIP70* (Group S), and *AtbZIP49* (Group B).

Found at: doi:10.1371/journal.pone.0002944.s002 (1.85 MB TIF)

**Figure S3** Unrooted phylogenetic tree inferred from a NJ analysis from a subset of 173 bZIPs of Arabidopsis, rice and black cottonwood using *p*-distance and 1000 bootstrap repetitions (indicated as percentages at the branches). The alignment used corresponds to the minimal bZIP domain extended by two leucine repetitions, totaling 60 amino acids. Groups B, K and H, as well as Groups E and L are sister groups supported by bootstrap analysis. Rice, black cottonwood and Arabidopsis sequences are represented in orange, dark blue and light blue, respectively.

Found at: doi:10.1371/journal.pone.0002944.s003 (1.11 MB TIF)

**Figure S4** Phylogenetic tree of monocot and eudicot bZIPs of Group A. The unrooted tree was inferred by a NJ analysis from distances calculated with the PAM distance matrix. The bootstrap values correspond to 1000 repetitions and are indicated as percentage in every branch. The amino acid alignment used to generate this tree corresponds to the bZIP domain plus the conserved motif A1 (Figure 2 and Table S2). Rice, black cottonwood and Arabidopsis sequences are represented in orange, dark blue and light blue, respectively. Other eudicot sequences are shown in green. The organism from which the remaining monocot and eudicot bZIPs originated is indicated by the last two letters in each sequence. Abbreviations are explained in Table S6.

Found at: doi:10.1371/journal.pone.0002944.s004 (1.28 MB TIF)

**Figure S5** Phylogenetic tree of Group B bZIPs from monocots and eudicots. An unrooted tree was inferred by a NJ analysis from distances obtained from the PAM distance matrix. The bootstrap values correspond to 1000 repetitions and are indicated as percentage in every branch. The amino acid alignment used to generate this tree corresponds to the bZIP domain plus the conserved motifs within this group (Figure 2 and Table S2). Rice, black cottonwood and Arabidopsis sequences are represented in orange, dark blue and light blue, respectively. Other monocot sequences are shown in red. The organism from which the remaining monocot and eudicot bZIPs originated is indicated by the last two letters in each sequence. Abbreviations are explained in Table S6.

Found at: doi:10.1371/journal.pone.0002944.s005 (0.31 MB TIF)

**Figure S6** Phylogenetic tree of Group C bZIPs from monocots and eudicots. An unrooted tree was inferred by a NJ analysis from distances calculated with the PAM distance matrix. The bootstrap values correspond to 1000 repetitions and are indicated as percentage in every branch. The amino acid alignment used to generate this tree corresponds to the bZIP domain plus the conserved motif within this group (Figure 2 and Table S2). Rice, black cottonwood and Arabidopsis sequences are represented in orange, dark blue and light blue, respectively. Other eudicot and monocot sequences are show in green and red, respectively. The organism from which the remaining monocot and eudicot bZIPs originated is indicated by the last two letters in each sequence. Abbreviations are explained in Table S6.

Found at: doi:10.1371/journal.pone.0002944.s006 (2.03 MB TIF)

**Figure S7** Phylogenetic tree of Group D bZIPs from monocots and eudicots. An unrooted tree was inferred by a NJ analysis from distances calculated with the PAM distance matrix. The bootstrap values correspond to 1000 repetitions and are indicated as percentage in every branch. The amino acid alignment used to generate this tree corresponds to the bZIP domain plus the conserved motifs within this group (Figure 2 and Table S2). Rice, black cottonwood and Arabidopsis sequences are represented in orange, dark blue and light blue, respectively. Other eudicot and monocot sequences are show in green and red, respectively. The organism from which the remaining monocot and eudicot bZIPs originated is indicated by the last two letters in each sequence. Abbreviations are explained in Table S6.

Found at: doi:10.1371/journal.pone.0002944.s007 (1.31 MB TIF)

**Figure S8** Phylogenetic tree of Group E bZIPs from monocots and eudicots. An unrooted tree was inferred by a NJ analysis from distances calculated with the PAM distance matrix. The bootstrap values correspond to 1000 repetitions and are indicated as percentage in every branch. The amino acid alignment used to generate this tree corresponds to the bZIP domain plus the conserved motifs within this group (Figure 2 and Table S2). Rice, black cottonwood and Arabidopsis sequences are represented in orange, dark blue and light blue, respectively. The organism from which the remaining monocot and eudicot bZIPs originated is indicated by the last two letters in each sequence. Abbreviations are explained in Table S6.

Found at: doi:10.1371/journal.pone.0002944.s008 (0.31 MB TIF)

**Figure S9** Phylogenetic tree of Group F bZIPs from monocots and eudicots. An unrooted tree was inferred by a NJ analysis from distances calculated with the PAM distance matrix. The bootstrap values correspond to 1000 repetitions and are indicated as percentage in every branch. The amino acid alignment used to generate this tree corresponds to the bZIP domain plus the conserved motif within this group (Figure 2 and Table S2). Rice,

black cottonwood and Arabidopsis sequences are represented in orange, dark blue and light blue, respectively. Other eudicot and monocot sequences are show in green and red, respectively. The organism from which the remaining monocot and eudicot bZIPs originated is indicated by the last two letters in each sequence. Abbreviations are explained in Table S6.

Found at: doi:10.1371/journal.pone.0002944.s009 (0.83 MB TIF)

**Figure S10** Phylogenetic tree of Group G bZIPs from monocots and eudicots. An unrooted tree was inferred by a NJ analysis from distances calculated with the PAM distance matrix. The bootstrap values correspond to 1000 repetitions and are indicated as percentage in every branch. The amino acid alignment used to generate this tree corresponds to the bZIP domain plus the conserved motifs within this group (Figure 2 and Table S2). Rice, black cottonwood and Arabidopsis sequences are represented in orange, dark blue and light blue, respectively. Other eudicot and monocot sequences are show in green and red, respectively. The organism from which the remaining monocot and eudicot bZIPs originated is indicated by the last two letters in each sequence. Abbreviations are explained in Table S6.

Found at: doi:10.1371/journal.pone.0002944.s010 (1.03 MB TIF)

**Figure S11** Phylogenetic tree of Group H bZIPs from monocots and eudicots. An unrooted tree was inferred by a NJ analysis from distances obtained from a PAM distance matrix. The bootstrap values correspond to 1000 repetitions and are indicated as percentage in every branch. The amino acid alignment used to generate this tree corresponds to the bZIP domain plus the conserved motif within this group (Figure 2 and Table S2). Rice, black cottonwood and Arabidopsis sequences are represented in orange, dark blue and light blue, respectively. Other eudicot and monocot sequences are show in green and red, respectively. The organism from which the remaining monocot and eudicot bZIPs originated is indicated by the last two letters in each sequence. Abbreviations are explained in Table S6.

Found at: doi:10.1371/journal.pone.0002944.s011 (0.85 MB TIF)

**Figure S12** Phylogenetic tree of Group I bZIPs from monocots and eudicots. An unrooted tree was inferred by a NJ analysis from distances obtained from a PAM distance matrix. The bootstrap values correspond to 1000 repetitions and are indicated as percentage in every branch. The amino acid alignment used to generate this tree corresponds to the bZIP domain plus the conserved motifs within this group (Figure 2 and Table S2). Rice, black cottonwood and Arabidopsis sequences are represented in orange, dark blue and light blue, respectively. Other eudicot sequences are show in green. The organism from which the remaining monocot and eudicot bZIPs originated is indicated by the last two letters in each sequence. Abbreviations are explained in Table S6.

Found at: doi:10.1371/journal.pone.0002944.s012 (1.12 MB TIF)

**Figure S13** Phylogenetic tree of Group J bZIPs from monocots and eudicots. An unrooted tree was inferred by a NJ analysis from distances obtained from a PAM distance matrix. The bootstrap values correspond to 1000 repetitions and are indicated as percentage in every branch. The amino acid alignment used to generate this tree corresponds to the bZIP domain plus the conserved motifs within this group (Figure 2 and Table S2). Rice, black cottonwood and Arabidopsis sequences are represented in orange, dark blue and light blue, respectively. The organism from which the remaining monocot and eudicot bZIPs originated is indicated by the last two letters in each sequence. Abbreviations are explained in Table S6.

Found at: doi:10.1371/journal.pone.0002944.s013 (0.14 MB TIF)

Figure S14 Phylogenetic tree of Group K bZIPs from monocots and eudicots. An unrooted tree was inferred by a NJ analysis from distances obtained from a PAM distance matrix. The bootstrap values correspond to 1000 repetitions and are indicated as percentage in every branch. The amino acid alignment used to generate this tree corresponds to the bZIP domain plus the conserved motif within this group (Figure 2 and Table S2). Rice, black cottonwood and Arabidopsis sequences are represented in orange, dark blue and light blue, respectively. Other eudicots and monocot sequences are show in green and red, respectively. The organism from which the remaining monocot and eudicot bZIPs originated is indicated by the last two letters in each sequence. Abbreviations are explained in Table S6.

Found at: doi:10.1371/journal.pone.0002944.s014 (0.82 MB TIF)

**Figure S15** Phylogenetic tree of Group L bZIPs from monocots and eudicots. An unrooted tree was inferred by a NJ analysis from distances obtained from a PAM distance matrix. The bootstrap values correspond to 1000 repetitions and are indicated as percentage in every branch. The amino acid alignment used to generate this tree corresponds to the bZIP domain plus the conserved motifs within this group (Figure 2 and Table S2). Rice, black cottonwood and Arabidopsis sequences are represented in orange, dark blue and light blue, respectively. The organism from which the remaining monocot and eudicot bZIPs originated is indicated by the last two letters in each sequence. Abbreviations are explained in Table S6.

Found at: doi:10.1371/journal.pone.0002944.s015 (0.47 MB TIF)

**Figure S16** Phylogenetic tree of Group S bZIPs from monocots and eudicots. An unrooted tree was inferred by a NJ analysis from distances obtained from a PAM distance matrix. The bootstrap values correspond to 1000 repetitions and are indicated as percentage in every branch. The amino acid alignment used to generate this tree corresponds to the bZIP domain. Rice, black cottonwood and Arabidopsis sequences are represented in orange, dark blue and light blue, respectively. Other eudicot and monocot sequences are show in green and red, respectively. The organism from which the remaining monocot and eudicot bZIPs originated is indicated by the last two letters in each sequence. Abbreviations are explained in Table S6.

Found at: doi:10.1371/journal.pone.0002944.s016 (2.04 MB TIF)

**Figure S17** Gene amplification pattern in each angiosperm group of bZIP homologues.

Found at: doi:10.1371/journal.pone.0002944.s017 (0.77 MB TIF)

**Figure S18** Identification of Groups cI and cII. Both trees are a partial representation of the whole tree obtained by NJ analyses. (A) In the initial phylogenetic analysis with the complete ViridiZIP set, we were able to identify two clusters of genes that did not posses any member from angiosperms; therefore, we called them NA (non-angiosperm). (B) Restricted analyses including bZIPs from algae and mosses uncovered the relationship of Groups NA and C; both groups share the same homologue in Ostreococcus (*OtbZIP5*), indicating it to be a common ancestor. Group NA was re-classified into Groups cI and cII. Their relation to members of Group NA shown in (A) is indicated by stars (\* for Group cII, or \*\* for Group cI). Groups cI, cII, C and OtbZIP5 form the Group Proto-C. The bootstrap support of each group is shown in the figure.

Found at: doi:10.1371/journal.pone.0002944.s018 (2.44 MB TIF)

**Figure S19** Evolution of the bZIP family of transcription factors in land plants. We estimated the birth-and-death parameter ( $\lambda$ ) using CAFE, as described in Materials and Methods. (A) The examined values of  $\lambda$  ranged from  $1.0 \times 10^{-4}$  to  $6.8 \times 10^{-3}$ . The log probabilities obtained for each assayed value are shown. The

shadowed region is displayed at a higher scale in the inset, where a peak at  $\lambda = 0.002011$  is observed. (B) Evolutionary relationships of land plants with divergence time points (Arabidopsis - black cottonwood, 100-120 million years ago (mya) (47); monocot eudicot, 140-150 mya (57); Physcomitrella - angiosperms, 450 mya (58)). Numbers at the branch end points indicate the numbers of bZIPs observed in the extant species. Numbers at the nodes represent the expected number of bZIPs in the ancestral species. Using the three methods available in CAFE, i.e., Viterbi assignments, branch cutting and likelihood ratio test, we identified branches deviating from the background model. According to all three methods, the branch leading to angiosperms significantly deviates from the null model (p < 0.05), which implies that there was a significant increase in the number of bZIPs in the lineage leading to that group. Similarly, the Viterbi and branch cutting methods identify the branch leading to bryophytes (Physcomitrella) exhibiting a significant reduction in the number of bZIPs  $(p \le 0.05)$ . Finally, we did not observe any significant deviation of the model for the extant group of angiosperms which can be interpreted as an even diffusion of the number of bZIPs in each branch. However, one cannot exclude the effect of natural selection in accounting for the differences that are nevertheless occurring. The increased number of bZIPs in the branch leading to angiosperms might be, at least partly, related to the several genome-wide duplication events that took place in the history of that lineage.

Found at: doi:10.1371/journal.pone.0002944.s019 (1.62 MB TIF)

**Figure S20** Scheme of the pipeline for bZIP identification in genomic sequences and ESTs. (I) Input genomic and EST sequences are compared by tblastn with the Angiotot protein dataset, generating a group of sequences that putatively code for bZIPs (SeqZIP). (II) Manual curation allowed subtracting sequences already present in Angiotot (redundancies) and false positives, which mainly correspond to low-complexity sequences. (III) The remaining sequences (true positives) are compared by tblastx against the best hit from Angiotot obtained in step I, allowing to identify the most probable ORF, and in the case of genomic sequences, to identify their gene structure, taking into account conserved intron positions and the presence of canonic splicing sites (GT-AG).

Found at: doi:10.1371/journal.pone.0002944.s020 (0.75 MB TIF)

**Table S1**Comparison between bZIPs reported in this manuscript and in Nijhawan et al. (2008)

Found at: doi:10.1371/journal.pone.0002944.s021 (0.04 MB XLS)

**Table S2**Conserved motifs in bZIP PoGOs.Found at: doi:10.1371/journal.pone.0002944.s022 (0.01 MB PDF)

#### References

- 1. Meshi T, Iwabuchi M (1995) Plant transcription factors. Plant Cell Physiol 36: 1405–1420.
- Beckett D (2001) Regulated assembly of transcription factors and control of transcription initiation. J Mol Biol 314: 335–352.
- Wray GA, Hahn MW, Abouheif E, Balhoff JP, Pizer M, et al. (2003) The evolution of transcriptional regulation in eukaryotes. Mol Biol Evol 20: 1377–1419.
- Warren AJ (2002) Eukaryotic transcription factors. Curr Opin Struct Biol 12: 107–114.
- Wingender E, Chen X, Fricke E, Geffers R, Hehl R, et al. (2001) The TRANSFAC system on gene expression regulation. Nucleic Acids Res 29: 281–283.
- Riechmann JL, Ratcliffe OJ (2000) A genomic perspective on plant transcription factors. Curr Opin Plant Biol 3: 423–434.
- Hsia CC, McGinnis W (2003) Evolution of transcription factor function. Curr Opin Genet Dev 13: 199–206.
- Chen K, Rajewsky N (2007) The evolution of gene regulation by transcription factors and microRNAs. Nat Rev Genet 8: 93–103.

**Table S3** Accession numbers and classification into groups of homologues of non-sequenced angiosperms.

Found at: doi:10.1371/journal.pone.0002944.s023 (0.03 MB PDF)

**Table S4**Biological functions of genes in PoGOs.Found at: doi:10.1371/journal.pone.0002944.s024 (0.02 MB PDF)

**Table S5**Classification of non-angiosperm bZIPs.

Found at: doi:10.1371/journal.pone.0002944.s025 (0.02 MB XLS)

**Table S6**Organism abbreviations.

Found at: doi:10.1371/journal.pone.0002944.s026 (0.03 MB XLS)

**Table S7** Gene pairs resulting from segmental duplications of the Arabidopsis genome.

Found at: doi:10.1371/journal.pone.0002944.s027 (0.03 MB DOC)

**Dataset S1** Re-annotated nucleotide sequences from rice and black cottonwood.

Found at: doi:10.1371/journal.pone.0002944.s028 (0.02 MB TXT)

**Dataset S2** Re-annotated amino acid sequences from rice and black cottonwood.

Found at: doi:10.1371/journal.pone.0002944.s029 (0.01 MB TXT)

**Dataset S3** MPSS Expression data for bZIP genes from rice. Found at: doi:10.1371/journal.pone.0002944.s030 (0.02 MB PDF)

**Dataset S4** MPSS Expression data for bZIP genes from Arabidopsis.

Found at: doi:10.1371/journal.pone.0002944.s031 (0.01 MB PDF)

**Text S1** Supporting texts including further results and discussion. Found at: doi:10.1371/journal.pone.0002944.s032 (0.06 MB DOC)

#### Acknowledgments

We thank Amanda Bortolini Silveira (Universidade Estadual de Campinas, Brazil) for nuclear localisation experiments on Group L bZIPs, and Stefanie Hartmann (University of Potsdam) for critical comments on our manuscript, Liam Childs (MPI of Molecular Plant Physiology, Potsdam) for improving our English and the two reviewers for their helpful comments on the manuscript.

#### **Author Contributions**

Conceived and designed the experiments: LGGC CGS RVRVdS MV. Performed the experiments: LGGC DMRP RVRVdS. Analyzed the data: LGGC DMRP CGS MV. Contributed reagents/materials/analysis tools: BMR. Wrote the paper: LGGC DMRP BMR MV.

- Lawton-Rauh A (2003) Evolutionary dynamics of duplicated genes in plants. Mol Phylogenet Evol 29: 396–409.
- Levine M, Tjian R (2003) Transcription regulation and animal diversity. Nature 424: 147–151.
- Shiu SH, Shih MC, Li WH (2005) Transcription factor families have much higher expansion rates in plants than in animals. Plant Physiol 139: 18–26.
- Riaño-Pachón DM, Corrêa LGG, Trejos-Espinosa R, Mueller-Roeber B (2008) Green transcription factors: a chlamydomonas overview. Genetics 179: 31–39.
- Irish VF (2003) The evolution of floral homeotic gene function. Bioessays 25: 637–646.
- Garcia-Fernandez J (2005) The genesis and evolution of homeobox gene clusters. Nat Rev Genet 6: 881–892.
- Deppmann CD, Acharya A, Rishi V, Wobbes B, Smeckens S, et al. (2004) Dimerization specificity of all 67 B-ZIP motifs in *Arabidopsis thaliana*: a comparison to Homo sapiens B-ZIP motifs. Nucleic Acids Res 32: 3435–3445.
- Floyd SK, Bowman JL (2007) The ancestral developmental tool kit of land plants. Int J Plant Sci 168: 1–35.

- Bowman JL, Floyd SK, Sakakibara K (2007) Green genes-comparative genomics of the green branch of life. Cell 129: 229–234.
- Moreno-Risueno MA, Martinez M, Vicente-Carbajosa J, Carbonero P (2007) The family of DOF transcription factors: from green unicellular algae to vascular plants. Mol Genet Genomics 277: 379–390.
- Derelle R, Lopez P, Le GH, Manuel M (2007) Homeodomain proteins belong to the ancestral molecular toolkit of eukaryotes. Evol Dev 9: 212–219.
- Martinez-Castilla LP, Alvarez-Buylla ER (2003) Adaptive evolution in the Arabidopsis MADS-box gene family inferred from its complete resolved phylogeny. Proc Natl Acad Sci U S A 100: 13407–13412.
- Parenicova L, de Folter S, Kieffer M, Horner DS, Favalli C, et al. (2003) Molecular and phylogenetic analyses of the complete MADS-box transcription factor family in Arabidopsis: new openings to the MADS world. Plant Cell 15: 1538–1551.
- Zhang Y, Wang L (2005) The WRKY transcription factor superfamily: its origin in eukaryotes and expansion in plants. BMC Evol Biol 5: 1.
- Prigge MJ, Clark SE (2006) Evolution of the class III HD-Zip gene family in land plants. Evol Dev 8: 350–361.
- Floyd SK, Zalewski CS, Bowman JL (2006) Evolution of class III homeodomain-leucine zipper genes in streptophytes. Genetics 173: 373–388.
- Hurst HC (1995) Transcription factors 1: bZIP proteins. Protein Profile 2: 101–168.
- Walsh J, Waters CA, Freeling M (1998) The maize gene liguleless2 encodes a basic leucine zipper protein involved in the establishment of the leaf bladesheath boundary. Genes Dev 12: 208–218.
- Chuang CF, Running MP, Williams RW, Meyerowitz EM (1999) The PERIANTHIA gene encodes a bZIP protein involved in the determination of floral organ number in Arabidopsis thaliana. Genes Dev 13: 334–344.
- Abe M, Kobayashi Y, Yamamoto S, Daimon Y, Yamaguchi A, et al. (2005) FD, a bZIP protein mediating signals from the floral pathway integrator FT at the shoot apex. Science 309: 1052–1056.
- Silveira AB, Gauer L, Tomaz JP, Cardoso PR, Carmello-Guerreiro S, et al. (2007) The Arabidopsis AtbZIP9 protein fused to the VP16 transcriptional activation domain alters leaf and vascular development. Plant Sci 172: 1148–1156.
- Shen H, Cao K, Wang X (2007) A conserved proline residue in the leucine zipper region of AtbZIP34 and AtbZIP61 in *Arabidopsis thaliana* interferes with the formation of homodimer. Biochem Biophys Res Commun 362: 425–430.
- Yin Y, Zhu Q, Dai S, Lamb C, Beachy RN (1997) RF2a, a bZIP transcriptional activator of the phloem-specific rice tungro bacilliform virus promoter, functions in vascular development. EMBO J 16: 5247–5259.
- Fukazawa J, Sakai T, Ishida S, Yamaguchi I, Kamiya Y, et al. (2000) Repression of shoot growth, a bZIP transcriptional activator, regulates cell elongation by controlling the level of gibberellins. Plant Cell 12: 901–915.
- Ciceri P, Locatelli F, Genga A, Viotti A, Schmidt RJ (1999) The activity of the maize Opaque2 transcriptional activator is regulated diurnally. Plant Physiol 121: 1321–1328.
- Weltmeier F, Ehlert A, Mayer CS, Dietrich K, Wang X, et al. (2006) Combinatorial control of Arabidopsis proline dehydrogenase transcription by specific heterodimerisation of bZIP transcription factors. EMBO J 25: 3133–3143.
- Zhang B, Foley RC, Singh KB (1993) Isolation and characterization of two related Arabidopsis ocs-element bZIP binding proteins. Plant J 4: 711–716.
- Despres C, DeLong C, Glaze S, Liu E, Fobert PR (2000) The Arabidopsis NPR1/NIM1 protein enhances the DNA binding activity of a subgroup of the TGA family of bZIP transcription factors. Plant Cell 12: 279–290.
- Pontier D, Miao ZH, Lam E (2001) Trans-dominant suppression of plant TGA factors reveals their negative and positive roles in plant defense responses. Plant J 27: 529–538.
- Niggeweg R, Thurow C, Kegler C, Gatz C (2000) Tobacco transcription factor TGA2.2 is the main component of as-1-binding factor ASF-1 and is involved in salicylic acid- and auxin-inducible expression of as-1-containing target promoters. J Biol Chem 275: 19897–19905.
- Thurow C, Schiermeyer A, Krawczyk S, Butterbrodt T, Nickolov K, et al. (2005) Tobacco bZIP transcription factor TGA2.2 and related factor TGA2.1 have distinct roles in plant defense responses and plant development. Plant J 44: 100–113.
- Kaminaka H, Nake C, Epple P, Dittgen J, Schutze K, et al. (2006) bZIP10-LSD1 antagonism modulates basal defense and cell death in Arabidopsis following infection. EMBO J 25: 4400–4411.
- Baena-Gonzalez E, Rolland F, Thevelein JM, Sheen J (2007) A central integrator of transcription networks in plant stress and energy signalling. Nature 448: 938–943.
- Liu JX, Srivastava R, Che P, Howell SH (2007) Salt stress responses in Arabidopsis utilize a signal transduction pathway related to endoplasmic reticulum stress signaling. Plant J 51: 897–909.
- Iwata Y, Koizumi N (2005) An Arabidopsis transcription factor, AtbZIP60, regulates the endoplasmic reticulum stress response in a manner unique to plants. Proc Natl Acad Sci U S A 102: 5280–5285.
- Finkelstein RR, Lynch TJ (2000) Abscisic acid inhibition of radicle emergence but not seedling growth is suppressed by sugars. Plant Physiol 122: 1179–1186.
- Uno Y, Furihata T, Abe H, Yoshida R, Shinozaki K, et al. (2000) Arabidopsis basic leucine zipper transcription factors involved in an abscisic acid-dependent

signal transduction pathway under drought and high-salinity conditions. Proc Natl Acad Sci U S A 97: 11632–11637.

- Niggeweg R, Thurow C, Weigel R, Pfitzner U, Gatz C (2000) Tobacco TGA factors differ with respect to interaction with NPR1, activation potential and DNA-binding properties. Plant Mol Biol 42: 775–788.
- Nieva C, Busk PK, Dominguez-Puigianer E, Lumbreras V, Testillano PS, et al. (2005) Isolation and functional characterisation of two new bZIP maize regulators of the ABA responsive gene rab28. Plant Mol Biol 58: 899–914.
- Wellmer F, Kircher S, Rugner A, Frohnmeyer H, Schafer E, et al. (1999) Phosphorylation of the parsley bZIP transcription factor CPRF2 is regulated by light. J Biol Chem 274: 29476–29482.
- Osterlund MT, Hardtke CS, Wei N, Deng XW (2000) Targeted destabilization of HY5 during light-regulated development of Arabidopsis. Nature 405: 462–466.
- Ulm R, Baumann A, Oravecz A, Mate Z, Adam E, et al. (2004) Genome-wide analysis of gene expression reveals function of the bZIP transcription factor HY5 in the UV-B response of Arabidopsis. Proc Natl Acad Sci U S A 101: 1397–1402.
- Satoh R, Fujita Y, Nakashima K, Shinozaki K, Yamaguchi-Shinozaki K (2004) A novel subgroup of bZIP proteins functions as transcriptional activators in hypoosmolarity-responsive expression of the *ProDH* gene in Arabidopsis. Plant Cell Physiol 45: 309–317.
- Lara P, Onate-Sanchez L, Abraham Z, Ferrandiz C, Diaz I, et al. (2003) Synergistic activation of seed storage protein gene expression in Arabidopsis by ABI3 and two bZIPs related to OPAQUE2. J Biol Chem 278: 21003–21011.
- Vettore AL, Yunes JA, Cord NG, da Silva MJ, Arruda P, et al. (1998) The molecular and functional characterization of an Opaque2 homologue gene from Coix and a new classification of plant bZIP proteins. Plant Mol Biol 36: 249–263.
- Arabidopsis Genome Iniciative (2000) Analysis of the genome sequence of the flowering plant Arabidopsis thaliana. Nature 408: 796–815.
- Jakoby M, Weisshaar B, Droge-Laser W, Vicente-Carbajosa J, Tiedemann J, et al. (2002) bZIP transcription factors in Arabidopsis. Trends Plant Sci 7: 106–111.
- Vincentz M, Bandeira-Kobarg C, Gauer L, Schlogl P, Leite A (2003) Evolutionary pattern of angiosperm bZIP factors homologous to the maize Opaque2 regulatory protein. J Mol Evol 56: 105–116.
- Yu J, Hu S, Wang J, Wong GK, Li S, et al. (2002) A draft sequence of the rice genome (*Oryza sativa* L. ssp. *indica*). Science 296: 79–92.
- Goff SA, Ricke D, Lan TH, Presting G, Wang R, et al. (2002) A draft sequence of the rice genome (*Oryza sativa* L. ssp. *japonica*). Science 296: 92–100.
- Tuskan GA, Difazio S, Jansson S, Bohlmann J, Grigoriev I, et al. (2006) The genome of black cottonwood, *Populus trichocarpa* (Torr. & Gray). Science 313: 1596–1604.
- Bennetzen J (2002) The rice genome. Opening the door to comparative plant biology. Science 296: 60–63.
- Pennacchio LA (2003) Insights from human/mouse genome comparisons. Mamm Genome 14: 429–436.
- Vincentz M, Cara FA, Okura VK, da Silva FR, Pedrosa GL, et al. (2004) Evaluation of monocot and eudicot divergence using the sugarcane transcriptome. Plant Physiol 134: 951–959.
- Tatusov RL, Koonin EV, Lipman DJ (1997) A genomic perspective on protein families. Science 278: 631–637.
- Adams KL (2007) Evolution of duplicate gene expression in polyploid and hybrid plants. J Hered 98: 136–141.
- Rijpkema AS, Gerats T, Vandenbussche M (2007) Evolutionary complexity of MADS complexes. Curr Opin Plant Biol 10: 32–38.
- Woolfe A, Elgar G (2007) Comparative genomics using Fugu reveals insights into regulatory subfunctionalization. Genome Biol 8: R53.
- Merchant SS, Prochnik SE, Vallon O, Harris EH, Karpowicz SJ, et al. (2007) The Chlamydomonas genome reveals the evolution of key animal and plant functions. Science 318: 245–250.
- Derelle E, Ferraz C, Rombauts S, Rouze P, Worden AZ, et al. (2006) Genome analysis of the smallest free-living eukaryote Ostreococcus tauri unveils many unique features. Proc Natl Acad Sci U S A 103: 11647–11652.
- Rensing SA, Lang D, Zimmer AD, Terry A, Salamov A, et al. (2008) The Physcomitrella genome reveals evolutionary insights into the conquest of land by plants. Science 319: 64–69.
- Corrêa LGG (2004) Análise Filogenética de Fatores de Transcrição bZIP em Angiospermas. (Phylogenetic analyses of bZIP transcription factors in angiosperms) [dissertation]. Universidade Estadual de Campinas, Campinas, Brazil.
- Nijhawan A, Jain M, Tyagi AK, Khurana JP (2008) Genomic survey and gene expression analysis of the basic leucine zipper transcription factor family in rice. Plant Physiol 146: 333–350.
- Thornton JW, DeSalle R (2000) Gene family evolution and homology: genomics meets phylogenetics. Annu Rev Genomics Hum Genet 1: 41–73.
- 73. Yang Z (1998) Likelihood ratio tests for detecting positive selection and application to primate lysozyme evolution. Mol Biol Evol 15: 568–573.
- Kellogg EA (2004) Evolution of developmental traits. Curr Opin Plant Biol 7: 92–98.
- Nam J, Kim J, Lee S, An G, Ma H, et al. (2004) Type I MADS-box genes have experienced faster birth-and-death evolution than type II MADS-box genes in angiosperms. Proc Natl Acad Sci U S A 101: 1910–1915.

- Lynch M, Katju V (2004) The altered evolutionary trajectories of gene duplicates. Trends Genet 20: 544–549.
- Carlini LE, Ketudat M, Parsons RL, Prabhakar S, Schmidt RJ, et al. (1999) The maize EmBP-1 orthologue differentially regulates opaque2-dependent gene expression in yeast and cultured maize endosperm cells. Plant Mol Biol 41: 339–349.
- Vinson C, Myakishev M, Acharya A, Mir AA, Moll JR, et al. (2002) Classification of human B-ZIP proteins based on dimerization properties. Mol Cell Biol 22: 6321–6335.
- Fassler J, Landsman D, Acharya A, Moll JR, Bonovich M, et al. (2002) B-ZIP proteins encoded by the Drosophila genome: evaluation of potential dimerization partners. Genome Res 12: 1190–1200.
- Deppmann CD, Alvania RS, Taparowsky EJ (2006) Cross-species annotation of basic leucine zipper factor interactions: Insight into the evolution of closed interaction networks. Mol Biol Evol 23: 1480–1492.
- Best AA, Morrison HG, McArthur AG, Sogin ML, Olsen GJ (2004) Evolution of eukaryotic transcription: insights from the genome of *Giardia lamblia*. Genome Res 14: 1537–1547.
- Alvarez-Buylla ER, Pelaz S, Liljegren SJ, Gold SE, Burgeff C, et al. (2000) An ancestral MADS-box gene duplication occurred before the divergence of plants and animals. Proc Natl Acad Sci U S A 97: 5328–5333.
- Singer SD, Krogan NT, Ashton NW (2007) Clues about the ancestral roles of plant MADS-box genes from a functional analysis of moss homologues. Plant Cell Rep 26: 1155–1169.
- Tanabe Y, Hasebe M, Sekimoto H, Nishiyama T, Kitani M, et al. (2005) Characterization of MADS-box genes in charophycean green algae and its implication for the evolution of MADS-box genes. Proc Natl Acad Sci U S A 102: 2436–2441.
- Shigyo M, Tabei N, Yoneyama T, Yanagisawa S (2007) Evolutionary processes during the formation of the plant-specific Dof transcription factor family. Plant Cell Physiol 48: 179–185.
- Holm M, Ma LG, Qu LJ, Deng XW (2002) Two interacting bZIP proteins are direct targets of COP1-mediated control of light-dependent gene expression in Arabidopsis. Genes Dev 16: 1247–1259.
- Richardt S, Lang D, Reski R, Frank W, Rensing SA (2007) PlanTAPDB, a phylogeny-based resource of plant transcription-associated proteins. Plant Physiol 143: 1452–1466.
- Yi C, Deng XW (2005) COP1 from plant photomorphogenesis to mammalian tumorigenesis. Trends Cell Biol 15: 618–625.
- Kamisugi Y, Cuming AC (2005) The evolution of the abscisic acid-response in land plants: comparative analysis of group 1 *LEA* gene expression in moss and cereals. Plant Mol Biol 59: 723–737.
- Marella HH, Sakata Y, Quatrano RS (2006) Characterization and functional analysis of ABSCISIC ACID INSENSITIVE3-like genes from *Physcomitrella patens*. Plant J 46: 1032–1044.
- Singer SD, Ashton NW (2007) Revelation of ancestral roles of KNOX genes by a functional analysis of Physcomitrella homologues. Plant Cell Rep 26: 2039–2054.
- Vinson C, Acharya A, Taparowsky EJ (2006) Deciphering B-ZIP transcription factor interactions in vitro and in vivo. Biochim Biophys Acta 1759: 4–12.
- Lawrence CL, Maekawa H, Worthington JL, Reiter W, Wilkinson CR, et al. (2007) Regulation of *Schizosaccharomyces pombe* Atfl protein levels by Stylmediated phosphorylation and heterodimerization with Pcr1. J Biol Chem 282: 5160–5170.
- Rodrigues-Pousada CA, Nevitt T, Menezes R, Azevedo D, Pereira J, et al. (2004) Yeast activator proteins and stress response: an overview. FEBS Lett 567: 80–85.
- Jaiswal AK (2004) Nrf2 signaling in coordinated activation of antioxidant gene expression. Free Radic Biol Med 36: 1199–1207.
- Warabi E, Takabe W, Minami T, Inoue K, Itoh K, et al. (2007) Shear stress stabilizes NF-E2-related factor 2 and induces antioxidant genes in endothelial cells: role of reactive oxygen/nitrogen species. Free Radic Biol Med 42: 260–269.
- Makino C, Sano Y, Shinagawa T, Millar JB, Ishii S (2006) Sin1 binds to both ATF-2 and p38 and enhances ATF-2-dependent transcription in an SAPK signaling pathway. Genes Cells 11: 1239–1251.
- Yoshida H, Haze K, Yanagi H, Yura T, Mori K (1998) Identification of the cisacting endoplasmic reticulum stress response element responsible for transcriptional induction of mammalian glucose-regulated proteins. Involvement of basic leucine zipper transcription factors. J Biol Chem 273: 33741–33749.

- Cox JS, Walter P (1996) A novel mechanism for regulating activity of a transcription factor that controls the unfolded protein response. Cell 87: 391–404.
- Hahn MW, De Bie T, Stajich JE, Nguyen C, Cristianini N (2005) Estimating the tempo and mode of gene family evolution from comparative genomic data. Genome Res 15: 1153–1160.
- Demuth JP, Wade MJ (2007) Maternal expression increases the rate of bicoid evolution by relaxing selective constraint. Genetica 129: 37–43.
- Riaño-Pachón DM, Ruzicic S, Dreyer I, Mueller-Roeber B (2007) PlnTFDB: an integrative plant transcription factor database. BMC Bioinformatics 8: 42.
  Childs KL, Hamilton JP, Zhu W, Ly E, Cheung F, et al. (2007) The TIGR
- Plant Transcript Assemblies database. Nucleic Acids Res 35: D846–D851. 104. Pertea G, Huang X, Liang F, Antonescu V, Sultana R, et al. (2003) TIGR
- Gene Indices clustering tools (TGICL): a software system for fast clustering of large EST datasets. Bioinformatics 19: 651–652.
- 105. Kikuchi S, Satoh K, Nagata T, Kawagashira N, Doi K, et al. (2003) Collection, mapping, and annotation of over 28,000 cDNA clones from japonica rice. Science 301: 376–379.
- Altschul SF, Gish W, Miller W, Myers EW, Lipman DJ (1990) Basic local alignment search tool. J Mol Biol 215: 403–410.
- Birney E, Clamp M, Durbin R (2004) GeneWise and Genomewise. Genome Res 14: 988–995.
- Thompson JD, Gibson TJ, Plewniak F, Jeanmougin F, Higgins DG (1997) The CLUSTAL\_X windows interface: flexible strategies for multiple sequence alignment aided by quality analysis tools. Nucl Acids Res 25: 4876–4882.
- Kumar S, Tamura K, Nei M (2004) MEGA3: Integrated software for Molecular Evolutionary Genetics Analysis and sequence alignment. Brief Bioinform 5: 150–163.
- Felsenstein J (1989) PHYLIP Phylogeny Inference Package (Version 3.2). Cladistics 5: 164–166.
- Dayhoff MO, Schwartz RC, Orcutt BC (1978) A model of evolutionary change in proteins. In: Dayhoff MO, ed. Atlas of protein sequence and structure. Silver Spring, MD: National Biomedical Research Fundation Silver. pp 301–310.
- 112. Nei M, Kumar S (2000) Molecular Evolution and Phylogenetics. New York: Oxford University Press.
- Stamatakis A (2006) RAxML-VI-HPC: maximum likelihood-based phylogenetic analyses with thousands of taxa and mixed models. Bioinformatics 22: 2688–2690.
- Jones DT, Taylor WR, Thornton JM (1992) The rapid generation of mutation data matrices from protein sequences. Comput Appl Biosci 8: 275–282.
- Suzuki Y, Glazko GV, Nei M (2002) Overcredibility of molecular phylogeneies obtained by Bayesian phylogenetics. Proc Natl Acad Sci U S A 99: 16138–16143.
- 116. Swofford DL (2003) PAUP\*. Phylogenetic Analysis Using Parsimony (\*and Other Methods). Sinauer Associates).
- Tamura K, Nei M (1993) Estimation of the number of nucleotide substitutions in the control region of mitochondrial DNA in humans and chimpanzees. Mol Biol Evol 10: 512–526.
- Posada D, Crandall KA (1998) MODELTEST: testing the model of DNA substitution. Bioinformatics 14: 817–818.
- Schmidt HA, Strimmer K, Vingron M, von Haeseler A (2002) TREE-PUZZLE: maximum likelihood phylogenetic analysis using quartets and parallel computing. Bioinformatics 18: 502–504.
- Bailey TL, Elkan C (1995) The value of prior knowledge in discovering motifs with MEME. Proc Int Conf Intell Syst Mol Biol 3: 21–29.
- 121. Finn RD, Mistry J, Schuster-Bockler B, Griffiths-Jones S, Hollich V, Lassmann T, et al. (2006) Pfam: clans, web tools and services. Nucleic Acids Res 34: D247–D251.
- 122. De Bie T, Cristianini N, Demuth JP, Hahn MW (2006) CAFE: a computational tool for the study of gene family evolution. Bioinformatics 22: 1269–1271.
- Zimmermann P, Hirsch-Hoffmann M, Hennig L, Gruissem W (2004) GENEVESTIGATOR. Arabidopsis microarray database and analysis toolbox. Plant Physiol 136: 2621–2632.
- 124. Boyes DC, Zayed AM, Ascenzi R, McCaskill AJ, Hoffman NE, et al. (2001) Growth stage-based phenotypic analysis of Arabidopsis: a model for high throughput functional genomics in plants. Plant Cell 13: 1499–1510.
- 125. Brenner S, Johnson M, Bridgham J, Golda G, Lloyd DH, et al. (2000) Gene expression analysis by massively parallel signature sequencing (MPSS) on microbead arrays. Nat Biotechnol 18: 630–634.