Exploiting saliency for object segmentation from image level labels

Seong Joon Oh Rodrigo Benenson Anna Khoreva Zeynep Akata Mario Fritz Bernt Schiele

> Max Planck Institute for Informatics Saarland Informatics Campus Saarbrücken, Germany

{ joon, benenson, khoreva, akata, mfritz, schiele}@mpi-inf.mpg.de

Abstract

There have been remarkable improvements in the semantic labelling task in the recent years. However, the state of the art methods rely on large-scale pixel-level annotations. This paper studies the problem of training a pixel-wise semantic labeller network from image-level annotations of the present object classes. Recently, it has been shown that high quality seeds indicating discriminative object regions can be obtained from image-level labels. Without additional information, obtaining the full extent of the object is an inherently ill-posed problem due to co-occurrences. We propose using a saliency model as additional information and hereby exploit prior knowledge on the object extent and image statistics. We show how to combine both information sources in order to recover 80% of the fully supervised performance – which is the new state of the art in weakly supervised training for pixel-wise semantic labelling.

1. Introduction

Semantic image labelling provides a rich information about scenes, but comes at the cost of requiring pixel-wise labelling to generate training data. The accuracy of convnet-based models the correlates strongly with the amount of available training data. Collecting and annotating data has become a bottleneck for progress. This problem has raised interest in exploring partially supervised data or different means of supervision, which represents different tradeoffs between annotation efforts and yield in terms of supervision signal for the learning task. For tasks such as semantic segmentation there is a need to investigate what is the minimal supervision needed to reach quality comparable to the fully supervised case.

A reasonable starting point considers that all training images have image-level labels to indicate the presence or







(a)image labels (b)saliency training image

(c)our result test image

Figure 1: We train a semantic labelling network with (a) image-level labels and (b) saliency masks, to generate (c) a pixel-wise labelling of object classes at test time.

absence of the classes of interest. The weakly supervised learning problem can be seen as a specific instance of learning from constraints [38, 47]. Instead of explicitly supervising the output, the available labels provide a constraint on the desired output. If an image label is absent, no pixel in the image should take that label; if an image label is present at least in one pixel the image must take that label. However, the objects of interest are rarely single pixel. Thus to enforce larger output regions size, shape, or appearance priors are commonly employed (either explicitly or implicitly).

Another reason for exploiting priors, is the fact that the task is fundamentally ambiguous. Strongly co-occurring categories (such as train and rails, sculls and oars, snow-bikes and snow) cannot be separated without additional information. Because additional information is needed to solve the task, previous work have explored different avenues, including class-specific size priors [31], crawling additional images [33, 46], or requesting corrections from a human judge [17, 37].

Despite these efforts, the quality of the current best results on the task seems to level out at $\sim 75\%$ of the fully supervised case. Therefore, we argue that additional information sources have to be explored to complement the image level label supervision – in particular addressing the

inherent ambiguities of the task. In this work, we propose to exploit class-agnostic saliency as a new ingredient to train for class-specific pixel labelling; and show new state of the art results on Pascal VOC 2012 semantic labelling with image label supervision.

We decompose the problem of object segmentation from image labels into two separate ones: finding the object location (any point on the object), and finding the object's extent. Finding the object extent can be equivalently seen as finding the background area in an image.

For object location we exploit the fact that image classifiers are sensitive to the discriminative areas of an image. Thus training using the image labels enables to find high confidence points over the objects classes of interest (we call these "object seeds"), as well as high confidence regions for background. A classifier however will struggle to delineate the fine details of an object instance, since these might not be particularly discriminative.

For finding the object extent, we exploit the fact that a large portion of photos aim at capturing a subject. Using class-agnostic object saliency we can find the segment corresponding to some of the detected object seeds. Albeit saliency is noisy, it provides information delineating the object extent beyond what seeds can indicate. Our experiment show that this is an effective source of additional information. Our saliency model is itself trained from bounding box annotations only. At no point of our pipeline accurate pixel-wise annotations are used.

In this paper we provide an analysis of the factors that influence the seeds generation, explore the utility of saliency for the task, and report best known results both when using image labels only and image labels with additional data. In summary, our contributions are:

- We propose an effective method for combining seed and saliency for the task of weakly supervised semantic segmentation. Our method achieves the best performance among the known works that utilise image level supervision with or without additional external data.
- We compare recent seed methods side by side, and analyse the importance of saliency towards the final quality.

Section 3 presents our overall architecture, section 4 investigates suitable object seeds, and section 5 describes how we use saliency to guide the convnet training. Finally section 6 discusses the experimental setup, and presents our key results.

2. Related work

The last years have seen a renewed interest on weakly supervised training. For semantic labelling, different forms of supervision have been explored: image labels [32, 31, 30, 33, 46, 18], points [3], scribbles [47, 24], and bounding boxes [9, 30, 16]. In this work we focus on image labels as the main form of supervision.

Object seeds. Multiple works have considered using a trained classifier (from image level labels) to find areas of the image that belong to a given class, without necessarily enforcing to cover the full object extent (high precision, low recall). Starting from simple strategies such as "probing classifier with different image areas occluded" [50], or back-propagating the class score gradient on the image [41]; significantly more involved strategies have been proposed, mainly by modifying the back-propagation strategy [43, 51, 40], or by solving a per-image optimization problem [6]. All these strategies provide some degree of empirical success but lack a clear theoretical justification, and tend to have rather noisy outputs.

Another approach considers modifying the classifier training procedure so as to have it generate object masks as byproduct of a forward-pass. This can be achieved by adding a global a max-pooling [33] or mean-pooling layer [54] in the last stages of the classifier.

In this work we provide an empirical comparison of existing seeders, and explore variants of the mean-pooling approach [54] (section 4).

Pixel labelling from image level supervision. Initial work approached this problem by adapting multiple-instance learning [32] and expectation-maximization techniques [30], to the semantic labelling case. Without additional priors only poor results are obtained. Using superpixels to inform about the object shape helps [33, 47] and so does using priors on the object size [31]. [18] carefully uses CRFs to propagate the seeds across the image during training, while [36] exploits segment proposals for this.

Most methods compared propose each a new procedure to train a semantic labelling convnet. One exception is [40] which shows competitive performance by using an improved form of guided back-propagation [43].

Recognizing the ill-posed nature of the problem, [17] and [37] propose to collect user-feedback as additional information to guide the training of a segmentation convnet.

The closest work to our approach is [46], which also uses saliency as a cue to improve weakly supervised semantic segmentation. There are however a number of differences. First, they use a curriculum learning to expose the segmentation convnet first with simple images, and later with more complex ones. We do not need such curriculum, yet reach better results. Second, they use a manually crafted classagnostic saliency method, while we use a deep learning based one (which provides better cues). Third, their training procedure uses $\sim 40 \mathrm{k}$ additional images of the classes of interest crawled from the web; we do not use such classapecific external data. Fourth, we report significantly better

results, showing in better light the potential of saliency as additional information to guide weakly supervised semantic object labelling.

The seminal work [45] proposed to use "objectness" map from bounding boxes to guide the semantic segmentation task. By using bounding boxes, these maps end up being diffuse; in contrast, our saliency map has sharp object boundaries, thus giving better information to guide the semantic labeller.

Detection boxes from image level supervision. Detecting object boxes from image labels has similar challenges than pixel labelling. The object location and extent need to be found. State of the art techniques for this task [4, 44, 15] learn to re-score detection proposals using two stream architectures that once trained separate "objectness" scores from class scores. These architecture echo with our approach, where the seeds provide information about the class scores at each pixel (albeit with low recall for foreground classes), and the saliency output provides a per-pixel (class agnostic) "objectness" score.

Saliency. Image saliency has multiple connotations, it can refer to a spatial probability map of where a person might look first [48], a probability map of which object a person might look at first [23], or a binary mask segmenting the one object a person is most likely to look first [5, 39]. We employ the latter definition in this paper. Note that this notion is class-agnostic, and refers more the composition of the image, than the specific object category.

Like most computer vision areas, hand-crafted methods [14, 28, 8] have now been surpassed by convnet based approaches [53, 22, 21] for object saliency. In this paper we use saliency as an ingredient: improved saliency models would lead to improved results for our method. We describe in section 6.1 our saliency model design, trained itself in a weakly supervised fashion from bounding boxes.

Semantic labelling. Even when pixel-level annotations are provided (fully supervised case), the task of semantic labelling is far from being solved. Multiple convnet architectures have been proposed, including recurrent networks [34], encoder-decoders [29, 1], up-sampling layers [27], using skip layers [2], or dilated convolutions [7, 49], to name a few. Most of them build upon classification architectures such as VGG [42] or ResNet [13]. For comparison with previous work, our experiments are based on the popular DeepLab [7] architecture.

3. Guided Segmentation architecture

While previous work has emphasised using sophisticated training losses, or more involved architectures, we focus on saliency as an effective prior knowledge, and thus keep our architecture simple.

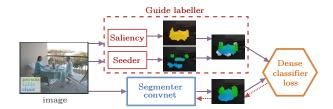


Figure 2: High level Guided Segmentation architecture.

We approach the image-level supervised semantic segmentation problem via a system with two modules (see figure 2), we name this architecture "Guided Segmentation". Given an image and image-level labels, the "guide labeller" module combines cues from a seeder (§4) and saliency (§5) sub-modules, producing a rough segmentation mask (the "guide"). Then a segmenter convnet is trained using the produced guide mask as supervision. In this architecture the segmentation convnet is trained in a fully-supervised procedure, using the traditional per pixel softmax cross-entropy loss.

In sections 4 and 5 we explain how we build our guide labeller, by first generating seeds (discriminative areas of objects of interest), and then extending them to better cover the full object extents.

4. Finding goods seeds

There has been recent burst of approaches to localise objects from a classifier. Some approaches rely on image gradients from a trained classifier [41, 43, 51], while the others propose to train a global average pooling (GAP) based architectures as a classifier [54]. All the classifier based localisation variants have a fundamental limitation in that there exists a mismatch between the training objective (image classification) and the desired output: the object locations. Nonetheless, they have proved to be effective.

In this section, we review the localisation approaches side by side and compare their empirical performances. We report experimental results of different GAP architectures [54, 18, 7], where we show that good architectural components for a classifier or segmenter may not lead to a good GAP architecture.

4.1. GAP

GAP, or global average pooling layer, can be inserted in the last or penultimate layer of a fully convolutional architecture to turn it into a classifier. The resulting architecture is then trained with a classification loss, and at test time the activation maps before the global average pooling layer have been shown to contain localisation information [54].

In our analysis, we consider four different fully convolutional architectures with a GAP layer: GAP-LowRes, GAP-HighRes, GAP-DeepLab, and GAP-ROI. A high-level

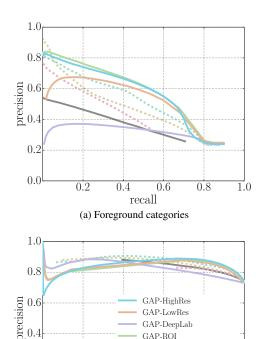


Figure 3: Comparing seeds techniques. Precision-recall curves.

(b) Background category

recall

0.4

GAP-ROI

Excitation Backprop Gradient Backprop

Centre mean shape baseline

0.8

1.0

Guided Backprop

0.6

overview of architectural differences is introduced in table 1, and the full architectural details are provided in the supplementary materials section B. GAP-LowRes [54] is essentially a fully convolutional version of VGG-16 [42]. GAP-HighRes is inspired by [18] and has 2 times higher output resolution than GAP-LowRes. GAP-DeepLab is a the art semantic segmenter DeepLab with a GAP layer over the dense score output. The main difference between GAP-HighRes and GAP-DeepLab is the presence of dilated convolutions, used to significantly enlarge the field of view in DeepLab. Finally, we consider GAP-ROI as a variant of GAP-HighRes where we use region of interest pooling to replace sliding window convolutions in the last layers of VGG-16 (details in supplementary materials section B). GAP-ROI is meant to be functionally equivalent to GAP-HighRes, but with a slight structural variation. As we will see in the next section, this affects GAP behaviour's.

4.2. Empirical study

0.4

0.2

0.2

Evaluation. We evaluate each method on the validation set of the Pascal VOC 2012 [11] segmentation benchmark. We measure the foreground and background precision-recall curves for each variant. In the foreground case, we compute

| GAP | -LowRes | -HighRes | -ROI | -DeepLab |
|------------|---------|----------|--------------|------------------|
| | [54] | [18] | | [7] |
| high res. | Х | ✓ | ✓ | √ |
| dil. conv. | X | × | X | \checkmark |
| ROI pool | × | × | \checkmark | × |
| mP | 76.5 | 80.7 | 80.8 | 57.7 |
| mAP | 88.0 | 87.0 | 87.2 | 92.7 |

Table 1: Architectural comparisons with respect to output resolution, use of dilated convolutions, and region of interest pooling. Mean precision (mP, see text for definition) and classification mean Average Precision (mAP) results are reported.

the mean precision and recall over the 20 Pascal categories. The curves are shown in figure 3.

We define mean precision (mP) as a summary metric for the localisation metrics, which averages the foreground precision at 20% recall and the background precision at 80% recall; $mP=\frac{\Pr{erc_{Fg@20\%}+\Pr{erc_{Bg@80\%}}}}{2}.$ Intuitively, for the FG region we only need a small discriminative region, as saliency will fill in the extent; we thus care about precision at $\sim 20\%$ recall. On the other hand, BG is more diverse and usually takes a larger region; we thus care about precision at $\sim 80\%$ recall. Since we care about both, we simply take the average (as is the case for the mAP metric). This metric has shown a good correlation with the final performance in our preliminary experiments.

We also measure the classification performance in the standard mean average precision (mAP) metric. Note that seeders are provided with the input image and its ground truth image-level labels.

We compare the GAP architectures against the backpropagation family: Vanilla, Guided, and Excitation backpropagation [41, 43, 51], as well as the centre mean shape baseline, which is a no-image content baseline which predicts an average mask of the all ground truth class instances.

Implementation details. We train all four GAP network variants for multi-label image classification over the trainaug set of Pascal VOC 2012. At test time, we take the output per-class heatmaps before the GAP layer and normalise them through dividing by the maximal per-class scores.

For the back-propagation based methods, we use a VGG-16 [42] classifier network that has also been trained on the "trainaug" set of Pascal VOC 2012 (10 582 images in total). We take the maximal absolute gradient value among the RGB channels on each pixel as the localisation signal (following [41]) and apply Gaussian smoothing. As final postprocessing we apply dense CRF [19] to further smooth the seeder output while respecting object boundaries.

In both GAP and backprop variants, we mark as background the pixels where all per-class score values are bellow a given threshold τ , and remaining pixels take the argmax class label.

The convnet training details are in the supplementary materials section **F**.

Results. Refer to figure 3 for the precision-recall curves. GAP variants in general are better localisers than the backprop variants. We note that the Guided backprop gives highest precision at a very low recall regime ($\sim 5\%$), but we find the recall to be too low to be useful. Among the GAP methods, GAP-HighRes and GAP-ROI give high precision over a most of the recall range. Note that the GAP results depends heavily on the architecture used. For example, GAP-DeepLab shows a significantly lower quality than any other GAP variants (despite being the best classifier).

The network matters for GAP. Table 1 shows a more detailed view of the GAP results. Despite all architectures being based on VGG-16 the mP results have high fluctuations (GAP-HighRes: 80.7 mP, GAP-DeepLab: 57.7 mP), while there is no such dramatic effect in the performance as classifiers (mAP). It is striking that GAP-DeepLab is the best classifier, while giving the lowest performance in localisation when trained with GAP. Thus better classifiers (even based on a semantic labelling network) do not automatically make better seeders.

Along the architectural component dimensions, we observe that a higher resolution network performs better as a seeder than their lower resolution counterpart (GAP-HighRes versus GAP-LowRes), while using a larger field of view through dilated convolutions hurts the GAP performance (GAP-HighRes versus GAP-DeepLab). We observe on-par performances between GAP-HighRes and GAP-ROI.

In the rest of the paper, we use GAP-HighRes as the seeder module. In [18], foreground and background seeds are handled via to different mechanisms, in our experiments we simply treat all the non-foreground region as background.

5. Finding the object extent

Having generated a set of seeds indicating discriminative object areas, the guide labeller needs to find the extent of the object instances (§3).

Without any prior knowledge, it is very hard, if not impossible, to learn the extent of objects only from images and image-level labels only. Image-level labels only convey information about commonly occurring patterns that are present in images with positive tags and absent in images with negative tags. The system is thus susceptible to strong inter-class co-occurrences (e.g. train with rail), as well as systematic part occlusions (e.g. feet).

CRF and CRFLoss. A traditional approach to make labels match object boundaries is to solve a CRF inference prob-

lem [20, 19] over the image grid; where pair-wise terms relate to the object boundaries. CRF can be applied at three stages: (1) on the seeds (crf-seed), (2) as a loss function during segmenter convnet training (crf-loss) [18], and (3) as a post-processing at test time (crf-postproc). We have experimented with multiple combinations of those (see supplementary materials section C).

Albeit some gains are observed, these are inconsistent. For example GAP-HighRes and GAP-ROI provide near identical classification and seeding performance (see table 1), yet using the same CRF setup will provide +13 mIoU percent points in one, but only +7 pp on the other. In comparison our saliency approach will provide +17 mIoU and +18 mIoU for these two networks respectively (see below).

5.1. Saliency

We propose to use object saliency to extract information about the object extent. We work under the assumption that a large portion of the dataset are intentional photographies, which is the case for most datasets crawled from the web such as Pascal [11] and Coco [25]. If the image contains a single label "dog", chances are that the image is about a dog, and that the salient object of the image is a dog. We use a convnet based saliency estimator (detailed in section 6.1) which adds the benefit of translation invariance. If two locally salient dogs appear in the image, both will be labelled as foreground.

When using saliency to guide semantic labelling at least two difficulties need to be handled. For one, saliency per-se does not segment object instances. In the example figure 4a, the person-bike is well segmented, but person and bike are not separated. Yet the ideal Guide labeller (fig. 2) should give different labels to these two objects. The second difficulty, clearly visible in the examples of figure 4, is that the salient object might not belong to a category of interest (shirt instead of person in fig. 4b) or that the method fails to identify any salient region at all (figure 4c).

We measure the saliency quality when compared to the ground truth foreground on Pascal VOC 2012 validation set. Albeit our convnet saliency model is better than hand-crafted methods [14, 52], in the end only about 20% of images have reasonably good (IoU > 0.6) foreground saliency quality. Yet, as we will see in section 6, this bit of information is already helpful for the weakly supervised learning task.

Crucially, our saliency system is trained on images containing diverse objects (hundreds of categories), the object categories are treated as "unknown", and to ensure clean experiments we handicap the system by removing any instance of Pascal categories in the object saliency training set. Our saliency model captures a general notion of plausible foreground objects and background areas (more details in section 6.1).



Figure 4: Example of our saliency map results on Pascal VOC 2012 data.




Figure 5: Example of saliency results on its training data. We use MSRA box annotations to train a weakly supervised saliency model. Note that the MSRA subset employed does not contain Pascal categories.

On every Pascal training image, we obtain a class-agnostic foreground/background binary mask from our saliency model, and high precision/low recall class-specific image labels from the seeds model (section 4). We want to combine them in such a way that seed signals are well propagated throughout the foreground saliency mask. We consider two baselines strategies to generate guide labels using saliency but no seeds (\mathcal{G}_0 and \mathcal{G}_1), and then discuss how we combine saliency with seeds (\mathcal{G}_2).

- \mathcal{G}_0 **Random class assignment.** Given a saliency mask, we assign all foreground pixels to a class randomly picked from the ground truth image labels. If a single "dog" label is present, then all foreground pixels are "dog". Two labels are present ("dog, cat"), then all pixels are either dog or cat.
- \mathcal{G}_1 **Per-connected component classification.** Given a saliency mask, we split it in components, and assign a separate label for each component. The per-component labels are given using a full-image classifier trained using the image labels (classifier details in section 6.1). Given a connected component mask R_i^{fg} (with pixel values 1: foreground, 0: background), we compute the classifier scores when feeding the original image (I), and when feeding an image with background zeroed $(I \odot R_i^{fg})$. Region R_i^{fg} will be labelled with the ground truth class with the greatest positive score difference before and after zeroing.
- \mathcal{G}_2 **Propagating seeds.** Here, instead of assigning the label per connected component R_i^{fg} using a classifier, we instead

use the seed labels. We also treat the seeds as a set of connected components (seed R_j^s). Depending on how the seeds and the foreground regions intersect, we decide the label for each pixel in the guide labeller output.

Our fusion strategy uses five simple ideas. 1) We treat the seeds as reliable small size point predictors of each object instance, but that might leak outside of the object. 2) We assume the saliency might trigger on objects that are not part of the classes of interest. 3) A foreground connected component R_i^{fg} should take the label of the seed touching it, 4) If two (or more) seeds touch the same foreground component, then we want to propagate all the seed labels inside it. 5) When in doubt, mark as ignore. The details for the corner cases are provided in the supplementary material section E.

Figure 6 provides example results of the different guide strategies. For additional qualitative examples of seeds, saliency foreground, and generated labels, see figure 7. With our guide strategies \mathcal{G}_0 , \mathcal{G}_1 , and \mathcal{G}_2 at hand, we now proceed to empirically evaluate them in section 6.

6. Experiments

Sections 6 and 6.1 provide the details of the evaluation and our implementation. Section 6.2 compares our different guide strategies amongst each other, and section 6.3 compares with previous work on weakly supervised semantic labelling from image-level labels.

Evaluation. We evaluate our image-level supervised semantic segmentation system on the PASCAL VOC 2012 segmentation benchmark [11]. We report all the intermediate results on the validation set (1 449 images) and only report the final system result on the test set (1 456 images). Evaluation metric is the standard mean intersection-over-union (mIoU) measure.

6.1. Implementation details

For training "Seeder" and "Segmenter" networks, we use the ImageNet [10] pretrained models for initialisation and fine-tune on the Pascal VOC 2012 *trainaug* set (10 582 images), an extension of the original train set (1 464 images) [11, 12]. This is the same procedure used by previous work on fully [7] and weakly supervised learning [18].

Seeder. Results in tables 2 and 3 are obtained using GAP-HighRes (see §4), trained for image classification on















(b) Ground truth

Figure 6: Guide labelling strategies example results. The image, its labels ("bicycle, chair"), seeds, and saliency map are their input. White overlay indicates "ignore" pixel label.

the Pascal trainaug set. The test time foreground threshold τ is set to 0.2, following the previous literature [54, 18].

 \mathcal{G}_1 Classifier. The guide labeller strategy \mathcal{G}_1 uses an image classifier trained on Pascal trainaug set. We use the VGG-16 architecture [42] with a multi-label loss.

Saliency. Following [53, 22, 21] we re-purpose a semantic labelling network for the task of class-agnostic saliency. We train a DeepLab-v2 ResNet network [7] over a subset of MSRA [26], a saliency dataset with *class agnostic* bounding box annotations. We constrain the training only to data samples of non-Pascal categories. Thus, the saliency model does not leverage class specific features when Pascal images are fed. Out of 25k MSRA images, 11 041 are selected after filtering.

MRSA provides bounding boxes (from multiple annotators) of the main salient element of each image. To train the saliency model to output pixel-wise masks, we follow [16]. We generate segments from the MSRA boxes by applying grabcut over the average box annotation, and use these as supervision for the DeepLab model. The model is trained as a binary semantic labeller for foreground and background regions. The trained model generates masks like the ones shown in figure 5. Although having been trained with images with single salient objects, due to its convolutional nature the network can predict multiple salient regions in the Pascal images (as shown in figure 7).

At test time, the saliency model generates a heatmap of foreground probabilities. We take pixels with $\geq 50\%$ of the maximal foreground probability as our saliency foreground

Segmenter. For comparison with previous work we use the DeepLabv1-LargeFOV [7] architecture as our segmenter convnet. The network is trained on Pascal trainaug set with 10 582 images, using the output of the guide labeller (§2), which uses only the image and presence-absence tags of the 20 Pascal categories as supervision. The network is trained for 8k iterations.

Following the standard DeepLab procedure, at test time we up-sample the output to the original image resolution and apply the dense CRF inference [19]. Unless stated otherwise, we use the CRF parameters used for DeepLabv1-LargeFOV [7].

Additional training details and hyper-parameters are given in the supplementary materials section F.

6.2. Ingredients study

Table 2 compares different guide strategies \mathcal{G}_0 , \mathcal{G}_1 , \mathcal{G}_2 , and oracle versions of \mathcal{G}_2 . The first row shows the result of training our segmenter using the seeds directly as guide labels. This leads to poor quality (38.7 mIoU). The "Supervision" column shows recall and precision for foreground and background of the guide labels themselves (training data for the segmenter). We can see that the seeds alone have low recall for the foreground (37%). In comparison, using saliency only, \mathcal{G}_0 reaches significantly better results, due to the guide labels having higher foreground recall (52%, while keeping a comparable precision).

Adding a classifier on top of the saliency $(\mathcal{G}_0 \to \mathcal{G}_1)$ provides only a negligible improvement (45.8 \rightarrow 46.2). This can be attributed the fact that many Pascal images contain only a single foreground class, and that the classifier might have difficulties recognizing the masked objects. Interestingly, when using a similar classifier to generate seeds instead of scoring the image $(\mathcal{G}_1 \to \mathcal{G}_2)$ we gain 5 pp (percent points, $46.2 \rightarrow 51.2$). This shows that the details of how a classifier is used can make a large difference.

Table 2 also reports a saliency oracle case on top of \mathcal{G}_2 . If we use the ground truth annotation to generate an ideal saliency mask we see a significant improvement over \mathcal{G}_2 $(51.2 \rightarrow 56.9)$. This shows that the quality of saliency is an important ingredient, and that there is room for further gains.

6.3. Results

Table 3 compares our results with previous related work. We group results by methods that only use ImageNet pre-training and image-level labels (I, P, E; see legend table 3), and methods that use additional data or userinputs. Here our \mathcal{G}_0 and \mathcal{G}_2 results include a CRF postprocessing (crf-postproc). We also experimented with crf-loss but did not find a parameter set that provided improved results.

We see that the guide strategies \mathcal{G}_0 , which uses saliency and random ground-truth label, reaches competitive per-

| Method | Seeds | Sali- | Supervision | | | | val. set |
|-----------------|--------------|--------------|-------------|----|--------|----|----------|
| | Seeds | ency | Fg P/R | | Bg P/R | | mIoU |
| Seeds only | √ | × | 69 | 37 | 81 | 95 | 38.7 |
| \mathcal{G}_0 | × | \checkmark | 65 | 52 | 65 | 52 | 45.8 |
| \mathcal{G}_1 | × | \checkmark | 75 | 51 | 75 | 51 | 46.2 |
| \mathcal{G}_2 | \checkmark | \checkmark | 73 | 59 | 87 | 95 | 51.2 |
| Saliency orac | le √ | √ | 89 | 91 | 100 | 99 | 56.9 |

Table 2: Comparison of different guide labeller variants. Pascal VOC 2012 validation set results, without CRF post-processing. Fg/Bg P/R: are foreground/background precision and recall of the guide labels. Discussion in §6.2.

| | | | val. set | test | set |
|-------------------|-----------------|------------------|----------|-------------|------|
| Method | | Data | mIoU | mIoU | FS% |
| | MIL-FCN[32] | I+P | 25.0 | 25.6 | 36.5 |
| > | CCNN [31] | I+P | 35.3 | 35.6 | 50.6 |
| Image labels only | WSSL[30] | I+P | 38.2 | 39.6 | 56.3 |
| els (| MIL+Seg[33] | $I+E_{760k}$ | 42.0 | 40.6 | 57.8 |
| lab | DCSM[40] | I+P | 44.1 | 45.1 | 64.2 |
| ge | CheckMask [37] | I+P | 46.6 | - | - |
| lma | SEC [18] | I+P | 50.7 | 51.7 | 73.5 |
| | AF-ss[36] | I+P | 51.6 | - | - |
| | Seeds only | I+P | 39.8 | - | - |
| on | CCNN [31] | I+P+Z | - | 45.1 | 64.2 |
| nati | STC [46] | I+P+S+ E_{40k} | 49.8 | 51.2 | 72.8 |
| information | CheckMask [37] | I+P+ μ | 51.5 | - | - |
| | MicroAnno[17] | I+P+ μ | 51.9 | 53.2 | 75.7 |
| More | \mathcal{G}_0 | I+P+S | 48.8 | - | - |
| Σ | \mathcal{G}_2 | I+P+S | 55.7 | 56.7 | 80.6 |
| | DeepLabv1 | $I+P_{full}$ | 67.6 | 70.3 | 100 |

Table 3: Comparison of state of the art methods, on Pascal VOC 2012 val. and test set. FS%: fully supervised percent. Ingredients: I: ImageNet classification pre-training, P: Pascal image level tags, P_{full} : fully supervised case (pixel wise labels), E_n : n extra images with image level tags, S: saliency, Z: per-class size prior, μ : human-in-the-loop microannotations.

formance compared to methods using I+P only. This shows that saliency by itself is already a strong cue. Our guide strategy \mathcal{G}_2 (which uses seeds and saliency) obtains the best reported results on this task¹. We even improve over other methods using saliency (STC) or using additional human annotations (MicroAnno, CheckMask). Compared to a fully supervised DeepLabv1 model, our results reach 80% of the fully supervised quality.

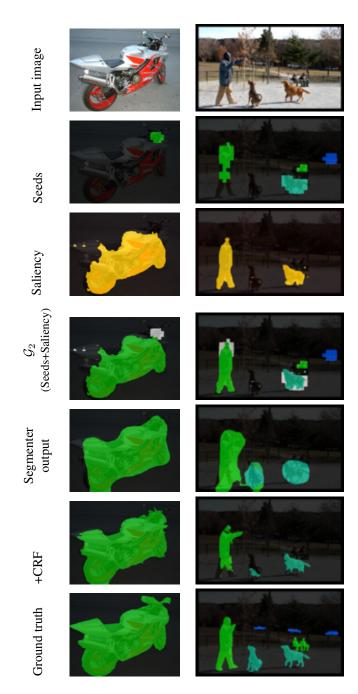


Figure 7: Qualitative examples of the different stages of our system. Additional examples in the supplementary materials figures 12 and 13.

7. Conclusion

We have addressed the problem of training a semantic segmentation convnet from image labels. Image labels alone can provide high quality seeds, or discriminative object regions, but learning the full object extents is a hard problem. We have shown that saliency is a viable option for

¹[36] also reports 54.3 validation set results, however we do not consider these results comparable since they use the MCG scores [35], which are trained on the ground truth Pascal segments.

feeding the object extent information.

The proposed Guided Segmentation architecture (§3), where the "guide labeller" combines cues from the seeds and saliency, can successfully train a segmentation convnet to achieve the state of the art performance. Our weakly supervised results reach 80% of the fully supervised case.

We expect that a deeper understanding of the seeder methods and improvements on the saliency model can lead to further improvements.

Acknowledgements

This research was supported by the German Research Foundation (DFG CRC 1223).

References

- [1] V. Badrinarayanan, A. Kendall, and R. Cipolla. Segnet: A deep convolutional encoder-decoder architecture for image segmentation. *arXiv*, abs/1511.00561, 2015. 3
- [2] A. Bansal, X. Chen, B. Russell, A. Gupta, and D. Ramanan. Pixelnet: Towards a general pixel-level architecture. arXiv preprint arXiv:1609.06694, 2016.
- [3] A. Bearman, O. Russakovsky, V. Ferrari, and L. Fei-Fei. What's the point: Semantic segmentation with point supervision. *arXiv preprint arXiv:1506.02106*, 2015. 2
- [4] H. Bilen and A. Vedaldi. Weakly supervised deep detection networks. In *CVPR*, 2016. 3
- [5] A. Borji, M.-M. Cheng, H. Jiang, and J. Li. Salient object detection: A benchmark. *TIP*, 2015. 3
- [6] C. Cao, X. Liu, Y. Yang, Y. Yu, J. Wang, Z. Wang, Y. Huang, L. Wang, C. Huang, W. Xu, D. Ramanan, and T. Huang. Look and think twice: Capturing top-down visual attention with feedback convolutional neural networks. In *ICCV*, 2015. 2
- [7] L.-C. Chen, G. Papandreou, I. Kokkinos, K. Murphy, and A. L. Yuille. Deeplab: Semantic image segmentation with deep convolutional nets, atrous convolution, and fully connected crfs. *arXiv:1606.00915*, 2016. 3, 4, 6, 7, 11, 12, 13, 14
- [8] M.-M. Cheng, N. J. Mitra, X. Huang, P. H. S. Torr, and S.-M. Hu. Global contrast based salient region detection. *PAMI*, 2015. 3
- [9] J. Dai, K. He, and J. Sun. Boxsup: Exploiting bounding boxes to supervise convolutional networks for semantic segmentation. In *ICCV*, 2015.
- [10] J. Deng, W. Dong, R. Socher, L.-J. Li, K. Li, and L. Fei-Fei. ImageNet: A Large-Scale Hierarchical Image Database. In CVPR09, 2009. 6

- [11] M. Everingham, L. Van Gool, C. K. I. Williams, J. Winn, and A. Zisserman. The PASCAL Visual Object Classes Challenge 2012 (VOC2012) Results. http://www.pascalnetwork.org/challenges/VOC/voc2012/workshop/index.html. 4, 5, 6
- [12] B. Hariharan, P. Arbeláez, L. Bourdev, S. Maji, and J. Malik. Semantic contours from inverse detectors. In *ICCV*, 2011. 6
- [13] K. He, X. Zhang, S. Ren, and J. Sun. Deep residual learning for image recognition. In *CVPR*, 2016. 3
- [14] H. Jiang, J. Wang, Z. Yuan, Y. Wu, N. Zheng, and S. Li. Salient object detection: A discriminative regional feature integration approach. In CVPR, 2013. 3, 5
- [15] V. Kantorov, M. Oquab, M. Cho, and I. Laptev. Contextlocnet: Context-aware deep network models for weakly supervised localization. In ECCV, 2016. 3
- [16] A. Khoreva, R. Benenson, J. Hosang, M. Hein, and B. Schiele. Weakly supervised semantic labelling and instance segmentation. *arXiv* preprint *arXiv*:1603.07485, 2016. 2, 7
- [17] A. Kolesnikov and C. Lampert. Improving weakly-supervised object localization by micro-annotation. In *BMVC*, 2016. 1, 2, 8
- [18] A. Kolesnikov and C. H. Lampert. Seed, expand and constrain: Three principles for weakly-supervised image segmentation. In *European Conference on Computer Vision (ECCV)*. Springer, 2016. 2, 3, 4, 5, 6, 7, 8, 11, 12, 14
- [19] P. Krähenbühl and V. Koltun. Efficient inference in fully connected crfs with gaussian edge potentials. In *NIPS*. 2011. 4, 5, 7, 11
- [20] J. D. Lafferty, A. McCallum, and F. C. N. Pereira. Conditional random fields: probabilistic models for segmenting and labeling sequence data. In *ICML*, 2001. 5
- [21] G. Li and Y. Yu. Deep contrast learning for salient object detection. In *CVPR*, 2016. 3, 7
- [22] X. Li, L. Zhao, L. Wei, M. H. Yang, F. Wu, Y. Zhuang, H. Ling, and J. Wang. Deepsaliency: Multi-task deep neural network model for salient object detection. *TIP*, 2016. 3, 7
- [23] Y. Li, X. Hou, C. Koch, J. M. Rehg, and A. L. Yuille. The secrets of salient object segmentation. In *CVPR*, 2014. 3
- [24] D. Lin, J. Dai, J. Jia, K. He, and J. Sun. Scribble-sup: Scribble-supervised convolutional networks for semantic segmentation. In *CVPR*, 2016. 2

- [25] T. Lin, M. Maire, S. Belongie, J. Hays, P. Perona, D. Ramanan, P. Dollár, and C. L. Zitnick. Microsoft coco: Common objects in context. In ECCV, 2014. 5
- [26] T. Liu, Z. Yuan, J. Sun, J. Wang, N. Zheng, X. Tang, and H.-Y. Shum. Learning to detect a salient object. IEEE Transactions on Pattern analysis and machine intelligence, 33(2):353–367, 2011. 7
- [27] J. Long, E. Shelhamer, and T. Darrell. Fully convolutional networks for semantic segmentation. In *CVPR*, 2015. 3
- [28] R. Margolin, A. Tal, and L. Zelnik-Manor. What makes a patch distinct? In *CVPR*, 2013. 3
- [29] H. Noh, S. Hong, and B. Han. Learning deconvolution network for semantic segmentation. In *ICCV*, 2015. 3
- [30] G. Papandreou, L. Chen, K. Murphy, , and A. L. Yuille. Weakly- and semi-supervised learning of a dcnn for semantic image segmentation. In *ICCV*, 2015. 2, 8
- [31] D. Pathak, P. Kraehenbuehl, and T. Darrell. Constrained convolutional neural networks for weakly supervised segmentation. In *ICCV*, 2015. 1, 2, 8
- [32] D. Pathak, E. Shelhamer, J. Long, and T. Darrell. Fully convolutional multi-class multiple instance learning. In *ICLR workshop*, 2015. 2, 8
- [33] P. Pinheiro and R. Collobert. From image-level to pixel-level labeling with convolutional network. In *CVPR*, 2015. 1, 2, 8
- [34] P. O. Pinheiro and R. Collobert. Recurrent convolutional neural networks for scene labeling. In *ICML*, 2014. 3
- [35] J. Pont-Tuset, P. Arbeláez, J. Barron, F. Marques, and J. Malik. Multiscale combinatorial grouping for image segmentation and object proposal generation. *arXiv* preprint arXiv:1503.00848, 2015. 8
- [36] X. Qi, Z. Liu, J. Shi, H. Zhao, and J. Jia. Augmented feedback in semantic segmentation under image level supervision. In *ECCV*, 2016. 2, 8
- [37] F. Saleh, M. S. A. Akbarian, M. Salzmann, L. Petersson, S. Gould, and J. M. Alvarez. Built-in foreground/background prior for weakly-supervised semantic segmentation. In *ECCV*, 2016. 1, 2, 8
- [38] I. Shcherbatyi and B. Andres. Convexification of learning from constraints. In *GCPR*, 2016. 1
- [39] J. Shi, Q. Yan, L. Xu, and J. Jia. Hierarchical image saliency detection on extended cssd. *PAMI*, 2016. 3
- [40] W. Shimoda and K. Yanai. Distinct class-specific saliency maps for weakly supervised semantic segmentation. In *ECCV*, 2016. 2, 8

- [41] K. Simonyan, A. Vedaldi, and A. Zisserman. Deep inside convolutional networks: Visualising image classification models and saliency maps. In *ICLR Workshop*, 2014. 2, 3, 4
- [42] K. Simonyan and A. Zisserman. Very deep convolutional networks for large-scale image recognition. In *ICLR*, 2015. 3, 4, 7, 14
- [43] J. Springenberg, A. Dosovitskiy, T. Brox, and M. Riedmiller. Striving for simplicity: The all convolutional net. In *ICLR workshop*, 2015. 2, 3, 4
- [44] E. Teh, M. Rochan, and Y. Wang. Attention networks for weakly supervised object localization. In *BMVC*, 2016. 3
- [45] A. Vezhnevets, V. Ferrari, and J. Buhmann. Weakly supervised semantic segmentation with a multi-image model. In *ICCV*, 2011. 3
- [46] Y. Wei, X. Liang, Y. Chen, X. Shen, M.-M. Cheng, Y. Zhao, and S. Yan. Stc: A simple to complex framework for weakly-supervised semantic segmentation. *arXiv* preprint arXiv:1509.03150, 2015. 1, 2, 8
- [47] J. Xu, A. Schwing, and R. Urtasun. Learning to segment under various forms of weak supervision. In *CVPR*, 2015. 1, 2
- [48] K. Yamada, Y. Sugano, T. Okabe, Y. Sato, A. Sugimoto, and K. Hiraki. Can saliency map models predict human egocentric visual attention? In ACCV, 2010. 3
- [49] F. Yu and V. Koltun. Multi-scale context aggregation by dilated convolutions. In *ICLR*, 2016. 3
- [50] M. D. Zeiler and R. Fergus. Visualizing and understanding convolutional networks. In *ECCV*, 2014. 2
- [51] J. Zhang, Z. Lin, J. Brandt, X. Shen, and S. Sclaroff. Top-down neural attention by excitation backprop. In ECCV, 2016. 2, 3, 4
- [52] J. Zhang, S. Sclaroff, Z. Lin, X. Shen, B. Price, and R. Měch. Minimum barrier salient object detection at 80 fps. In *IEEE International Conference on Com*puter Vision(ICCV), 2015. 5
- [53] R. Zhao, W. Ouyang, H. Li, and X. Wang. Saliency detection by multi-context deep learning. In CVPR, 2015. 3, 7
- [54] B. Zhou, A. Khosla, L. A., A. Oliva, and A. Torralba. Learning Deep Features for Discriminative Localization. *CVPR*, 2016. 2, 3, 4, 7, 11, 14

Supplementary Materials

A. Content

This document contains the following additional details:

- GAP
 - Architecture details for GAP-LowRes, GAP-HighRes, GAP-DeepLab, GAP-ROI.
 - Training details.
 - Qualitative results.
- CRF experiments and CRF parameters used.
- More qualitative results of our saliency model.
- Details of \mathcal{G}_2 guide labeller rules, and more qualitative examples of \mathcal{G}_0 , \mathcal{G}_1 , and \mathcal{G}_2 strategies.
- Convnet training details for Seeder, Classifier, and Segmenter networks.
- Additional qualitative examples like figure 7 in the main paper.

B. GAP

B.1. Network details

See table 6 for the details of the GAP networks used. For GAP-ROI, we insert the GAP layer after the final linear layer, instead of after the penultimate layer as suggested by [54]. We note that the resulting functions are identical (and hence the forward and backward passes): GAP is a linear sum over the spatial dimensions, and the final layer performs a linear combination over the channel dimensions, so they can be swapped without changing the function. Also in practice, we find that there is only negligible difference in performance between the variants.

B.2. Training GAP

All GAP network variants are trained with stochastic gradient descent (SGD) with minibatch size 15, momentum 0.9, weight decay 5×10^{-4} , and base learning rate 0.001, decreased by the factor of 10 at every 2000 iterations. The training stops at 8000 iterations.

B.3. Qualitative examples

See figure 8 for qualitative examples. We observe that GAP-LowRes, GAP-HighRes, and GAP-ROI show qualitatively similar results, while GAP-DeepLab has significantly low quality with repeating patterns in the output. The output suggests that the learned filters have repeating patterns modulo ≈ 12 output pixels, which is the width of the dilated filters in DeepLab-LargeFOV [7] on conv5 features.

C. CRF

See table 4 for the segmenter performance after applying different combinations of CRF units, crf-seed, crf-loss, and crf-postproc. Combination of crf-loss and crf-postproc on the GAP-HighRes seed gives 50.4 mIoU, giving 12.9 mIoU boost over the vanilla seed. However, we do not see such a gain when either the CRF parameters or the seed type is changed. When CRF parameters are changed from v_1 to v_2 , both of which are reasonable choices (see §C.1), we lose 5.2 mIoU. When the seed type is changed from GAP-HighRes to GAP-ROI, we lose 5.4 mIoU. The 12.9 mIoU boost thus seems fragile.

Our saliency-based model, on the other hand, gives a consistent ≥ 4 mIoU gain over the best CRF combination, regardless of the seed type used, showing superiority over CRF both in terms of performance and stability. It is possible to combine crf-loss and saliency, but our preliminary experiments show that it hurts the performance of the saliency-only case. Thus, crf-loss is excluded from our final model.

See table 5 for all the combinations considered in our experiments.

C.1. CRF parameters

Throughout the paper, we use the CRF parameters from the DeepLab-LargeFOV model [7], unless stated otherwise. The parameters are given by $w^{(1)}=4$, $\theta_{\alpha}=121$, and $\theta_{\beta}=5$ for the appearance kernel, and $w^{(2)}=3$ and $\theta_{\gamma}=3$ for the smoothness kernel, following the notation of equation 3 in [19]. For compatibility, we always use the Potts model: $\mu(x_i,x_j)=1_{x_i=x_j}$.

For some experiments, we also use parameters from [18], which uses $w^{(1)}=10$, $\theta_{\alpha}=80$, and $\theta_{\beta}=13$ for the appearance kernel, and $w^{(2)}=3$ and $\theta_{\gamma}=3$ for the smoothness kernel.

D. Saliency

See figure 9 for more examples of the MSRA training samples for our weakly supervised saliency model. Samples corresponding to Pascal categories are excluded from the training.

See figure 10 for qualitative examples of our saliency model on the Pascal images. We observe that the saliency model does fail in examples usually when the central salient object is not Pascal category, or when the scene is cluttered.

E. \mathcal{G}_2 guide labeller algorithm

We introduce details of the algorithm for \mathcal{G}_2 strategy of combining seed and saliency signals (§5.3 of the main paper). As mentioned in the main paper, we follow five simple ideas:

Table 4: Results of the CRF variants on Pascal 2012 validation. v_1 , v_2 : CRF parameters from [18] and [7] respectively.

| Seed method | crf | | | val. set | |
|-------------|---------------------------|-------------------|------------------------------|----------|-----------------|
| | -seed | -loss | -postproc | mIoU | $\Delta m Io U$ |
| GAP-HighRes | Х | Х | Х | 37.5 | -12.9 |
| | X | \checkmark_{v1} | \checkmark_{v1} | 50.4 | 0 |
| | X | \checkmark_{v2} | \checkmark_{v2} | 45.2 | -5.2 |
| | | Saliency | $_{'}\colon \mathcal{G}_{2}$ | 55.2 | +4.8 |
| GAP-ROI | Х | Х | Х | 37.6 | -12.8 |
| | X | \checkmark_{v1} | \checkmark_{v1} | 45.0 | -5.4 |
| | Saliency: \mathcal{G}_2 | | | 54.6 | +4.2 |

Table 5: Extension of table 4 showing all the combinations considered.

| Seed method | crf | | | val. set | |
|-------------|-------------------|-------------------|--------------------|----------|-----------------|
| | -seed | -loss | -postproc | mIoU | $\Delta m Io U$ |
| GAP-HighRes | Х | Х | × | 37.5 | -12.9 |
| | × | \checkmark_{v1} | \checkmark_{v1} | 50.4 | 0 |
| | × | \checkmark_{v1} | × | 46.4 | -4.0 |
| | × | X | \checkmark_{v1} | 45.5 | -4.9 |
| | × | \checkmark_{v2} | \checkmark_{v2} | 45.2 | -5.2 |
| | \checkmark_{v1} | X | × | 33.0 | -17.4 |
| | | Saliency | $:\mathcal{G}_{2}$ | 55.2 | +4.8 |
| GAP-ROI | Х | Х | × | 37.6 | -12.8 |
| | × | \checkmark_{v1} | \checkmark_{v1} | 45.0 | -5.4 |
| | × | \checkmark_{v2} | \checkmark_{v2} | 44.2 | -6.2 |
| | | Saliency | $:\mathcal{G}_{2}$ | 54.6 | +4.2 |

- 1. We treat seeds as reliable small size point predictors of each object instance.
- 2. We assume the saliency might trigger on objects that are not part of the classes of interest.
- 3. If a seed touches a connected component R_i^{fg} , it should take the label of the seed.
- 4. If two (or more) seeds touch the same foreground component, then we want to propagate all the seed labels inside it.
- 5. When in doubt, mark as ignore.

The detailed procedure is given as follows.

We compute the set of connected components of the saliency foreground mask with area $\geq 1\%$ of the image size, $\{R_i^{fg}\}_i$, and similarly for the set of connected components of the seeds, $\{R_j^s\}_j$. For each R_i^{fg} , we assign a ground truth label on it depending on how many foreground seed categories it intersects with:

- 0 category: R_i^{fg} is then either a false positive from the saliency (e.g. salient object that is not part of the classes of interest), or a false negative from the seeds. We don't commit to any of those cases by marking with "ignore" label.
- ullet 1 category: R_i^{fg} is delineating the full extent of the instance for the seed. Put the class label from the seed.
- ≥ 2 categories: R_i^{fg} is a combination of instances from multiple classes. Use dense CRF inference inside R_i^{fg} , with unaries set by the seed(s), to assign precise pixel-wise labels in R_i^{fg} .

After assigning pixel-wise labels on each R_i^{fg} , we perform the following operations regarding the seed connected components R_i^s :

• When a seed R_j^s intersects with some R_i^{fg} , but is not strictly covered by R_i^{fg} , we put "ignore" labels on the seed region bleeding out of R_i^{fg} , assuming that the saliency mask provides a better delineation of the object.

- If a seed R^s_j touches two or more foreground regions, it will propagate its label to all of them.
- Whenever there is an isolated seed R^s_j not intersecting
 with any R^{fg}_i, we treat it as a reliable foreground prediction missed by saliency, and include it in the final
 guide labelling.

See figure 11 for the qualitative examples of guide labelling strategies, \mathcal{G}_0 , \mathcal{G}_1 , and \mathcal{G}_2 . Note that \mathcal{G}_2 produces much more precise labelling with the access to rich localisation information from the seeds.

F. Convnet training details

Saliency. The network is DeepLab-v2 ResNet, and follows the training procedure for DeepLab-v2 ResNet in [7].

Segmenter. The network is DeepLab-v1, and is trained with stochastic gradient descent (SGD) with minibatch size 15, momentum 0.9, weight decay 5×10^{-4} , and base learning rate 0.001, decreased by the factor of 10 at every 2 000 iterations. The training stops at 8 000 iterations.

Classifiers. All classifiers discussed in the paper are VGG-16 trained with stochastic gradient descent (SGD) with minibatch size 40, momentum 0.9, weight decay 5×10^{-4} , and base learning rate 0.001, decreased by the factor of 10 at every 5 000 iterations. The training stops at 30 000 iterations.

G. Qualitative examples

See figure 12 and 13 for more qualitative examples of the seeds, saliency, \mathcal{G}_2 guide labeller output, and Guided Segmentation trained results on the training set. Seeds have high precision and low recall. The saliency foreground mask gives a pixel-wise class-agnostic object extent information. \mathcal{G}_2 guide labeller combines both sources to generate an accurate class-wise guide labelling. The generated guide labelling can still be noisy especially if the quality of the saliency mask is low. However, the segmenter convnet averages out the noisy supervision to produce more precise predictions. CRF post-processing further refines the predictions.

Table 6: Detailed architecture of the GAP networks. Triplets denote (channel, height, width) for the input and output data, and (output channel dim, kernel height, kernel width) for the layer parameters. st =stride and dil =width of dilated convolution, with default values 1 for both, unless otherwise stated.

| Layers | VGG-16 | GAP-LowRes | GAP-HighRes | GAP-ROI | GAP-DeepLab |
|---------------------------|--------------------|---------------------------------------|---------------------------------------|-----------------------|--|
| | [42] | [54] | [18] | | [7] |
| input (C, H, W) | (3, 224, 224) | (3, 321, 321) | (3, 321, 321) | (3, 321, 321) | (3, 321, 321) |
| $2 \times \mathtt{conv1}$ | (64, 3, 3) | Same as | Same as | Same as | Same as |
| | $\mathtt{pad}=1$ | VGG-16 | VGG-16 | VGG-16 | VGG-16 |
| pool1 | (-,2,2) | Same as | Same as | Same as | (-,3,3) |
| | $\mathtt{pad} = 0$ | VGG-16 | VGG-16 | VGG-16 | $\mathtt{st}=2,\mathtt{pad}=1$ |
| $2 \times \mathtt{conv2}$ | (128, 3, 3) | Same as | Same as | Same as | Same as |
| | $\mathtt{pad} = 1$ | VGG-16 | VGG-16 | VGG-16 | VGG-16 |
| pool2 | (-,2,2) | Same as | Same as | Same as | (-,3,3) |
| | $\mathtt{pad} = 0$ | VGG-16 | VGG-16 | VGG-16 | $\mathtt{st} = 2, \mathtt{pad} = 1$ |
| $3 	imes 	exttt{conv3}$ | (256, 3, 3) | Same as | Same as | Same as | Same as |
| | pad = 1 | VGG-16 | VGG-16 | VGG-16 | VGG-16 |
| pool3 | (-,2,2) | Same as | Same as | Same as | (-,3,3) |
| - | pad = 0 | VGG-16 | VGG-16 | VGG-16 | $\mathtt{st}=1,\mathtt{pad}=1$ |
| $3 	imes \mathtt{conv4}$ | (512, 3, 3) | Same as | Same as | Same as | Same as |
| | pad = 1 | VGG-16 | VGG-16 | VGG-16 | VGG-16 |
| pool4 | (-,2,2) | Same as | None | None | (-,3,3) |
| | $\mathtt{pad} = 0$ | VGG-16 | | | $\mathtt{st}=1,\mathtt{pad}=1$ |
| $3 	imes \mathtt{conv5}$ | (512, 3, 3) | Same as | Same as | Same as | (512, 3, 3) |
| | pad = 1 | VGG-16 | VGG-16 | VGG-16 | $\mathtt{dil}=2,\mathtt{pad}=2$ |
| pool5 | (-,2,2) | None | None | ROI-pool | None |
| | $\mathtt{pad} = 0$ | | | 3×3 windows | |
| fc6 | (4096, 7, 7) | (1024, 3, 3) | (1024, 3, 3) | (1024, 1, 1) | (1024, 3, 3) |
| | pad = 0 | pad = 1 | pad = 1 | pad = 0 | $\mathtt{dil} = 12, \mathtt{pad} = 12$ |
| fc7 | (4096, 1, 1) | None | (1024, 3, 3) | (1024, 1, 1) | (1024, 1, 1) |
| | pad = 0 | | $\mathtt{pad} = 1$ | pad = 0 | pad = 0 |
| GAP | None | GAP | GAP | None (used after fc8) | GAP |
| fc8 | (20, 1, 1) | Same as | Same as | Same as | Same as |
| | $\mathtt{pad} = 0$ | VGG-16 | VGG-16 | VGG-16 | VGG-16 |
| output heatmap | (20, 1, 1) | (20, 21, 21) | (20,41,41) | (20, 41, 41) | (20, 41, 41) |
| | | · · · · · · · · · · · · · · · · · · · | · · · · · · · · · · · · · · · · · · · | | |




Figure 8: Qualitative examples of GAP output for GAP-LowRes, GAP-HighRes, GAP-DeepLab, and GAP-ROI. Note that all of them, except for GAP-DeepLab, are qualitatively similar. For GAP-DeepLab, we observe repeating patterns of certain stride. Examples are chosen at random.

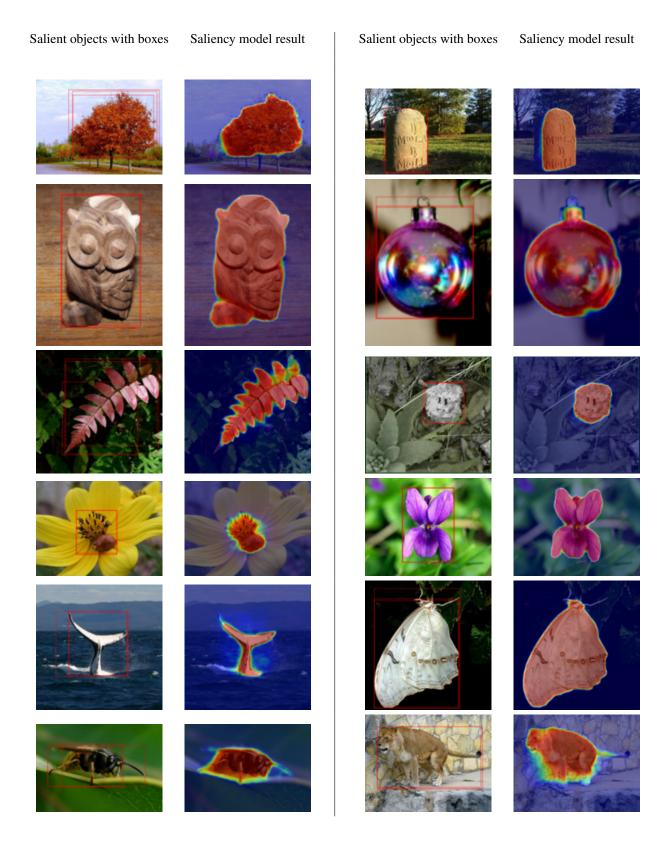


Figure 9: Extension of figure 5 in the main paper. Examples of saliency results on its training data. We use MSRA box annotations to train a weakly supervised saliency model. Note that the MSRA subset employed is not biased towards the Pascal categories. Examples are chosen at random.




Figure 10: Extension of figure 4 in the main paper. Example of saliency results on Pascal images. We note that the saliency often fails when the central, salient objects are non-Pascal or when the scene is cluttered. Examples are chosen at random.




Figure 11: Extension of figure 6 in the main paper. Example results for three different guide labelling strategies, \mathcal{G}_0 , \mathcal{G}_1 , and \mathcal{G}_2 . The image, its image labels, seeds, and saliency map are their input. White labels indicate "ignore" regions. Note that \mathcal{G}_0 and \mathcal{G}_1 give qualitatively similar results, while \mathcal{G}_2 produces much more precise labelling by exploiting rich localisation information from the seeds. Examples are chosen at random.




Figure 12: Extension of figure 7 in the main paper. Qualitative examples of the different stages of the Guided Segmentation system on the training images. White labels are "ignore" regions. Seeds have high precision and low recall; combined with saliency foreground mask using \mathcal{G}_2 guide labeller, object extents are recovered. The generated guide labelling can still be noisy; however, the segmenter convnet can average out the noise to produce more precise predictions. CRF post-processing further refines the predictions.

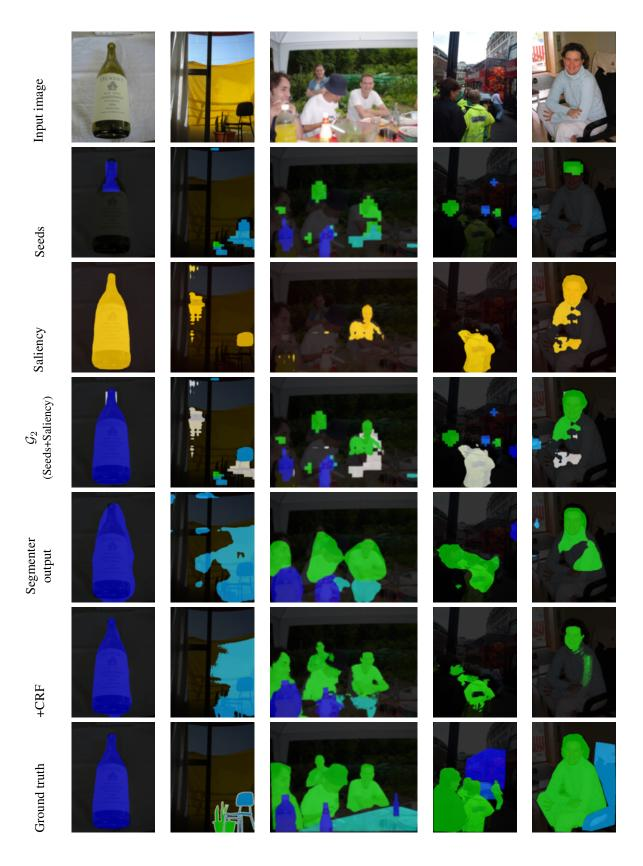


Figure 13: Extension of figure 7 in the main paper. More qualitative examples of the different stages of the Guided Segmentation system on the training images. White labels are "ignore" regions. Seeds have high precision and low recall; combined with saliency foreground mask using \mathcal{G}_2 guide labeller, object extents are recovered. The generated guide labelling can still be noisy; however, the segmenter convnet can average out the noise to produce more precise predictions. CRF post-processing further refines the predictions.