

SimNP: Learning Self-Similarity Priors Between Neural Points

Christopher Wewer¹ Eddy Ilg² Bernt Schiele^{1,2} Jan Eric Lenssen¹

¹Max Planck Institute for Informatics, Saarland Informatics Campus, Germany ²Saarland University, Saarland Informatics Campus, Germany

{cwewer, jlenssen}@mpi-inf.mpg.de



a) Neural Point Representation

b) Single-view reconstruction comparison.

Figure 1: a) We present **SimNP**, a renderable neural point radiance field that learns category-level self-similarities from data by connecting neural points to embeddings via optimized bipartite attention scores. b) The learned self-similarities can be used to transfer details from single- or few-view observations to unobserved, similar and symmetric parts of objects.

Abstract

Existing neural field representations for 3D object reconstruction either (1) utilize object-level representations, but suffer from low-quality details due to conditioning on a global latent code, or (2) are able to perfectly reconstruct the observations, but fail to utilize object-level prior knowledge to infer unobserved regions. We present SimNP, a method to learn category-level self-similarities, which combines the advantages of both worlds by connecting neural point radiance fields with a category-level self-similarity representation. Our contribution is two-fold. (1) We design the first neural point representation on a category level by utilizing the concept of coherent point clouds. The resulting neural point radiance fields store a high level of detail for locally supported object regions. (2) We learn how information is shared between neural points in an unconstrained and unsupervised fashion, which allows to derive unobserved regions of an object during the reconstruction process from given observations. We show that SimNP is able to outperform previous methods in reconstructing symmetric unseen object regions, surpassing methods that build upon category-level or pixel-aligned radiance fields, while providing semantic correspondences between instances.

1. Introduction

The human visual system succeeds in deriving 3D representations of objects just from incomplete 2D observations. Key to this ability is that given observations are successfully complemented by previously learned information about the 3D world. Replicating this ability has been a longstanding goal in computer vision.

Since the task of reconstructing complete objects relies on generalization from a set of known examples, deep learning is an intuitive solution. The common approach is to use large amounts of data to train a category-level model [35, 41, 54, 29, 13, 26, 25, 22, 31, 9, 44, 57] and let the reconstruction process combine observations with the prior knowledge learned from data, which we refer to as the *data prior*. Notably, this introduces an inherent trade-off between contributions of the data prior and the observations.

On one extreme of the spectrum, NeRF-like methods [32, 55, 4] do not use a data prior at all. With a high number of observations and an optimization process, they are able to nearly perfectly reconstruct novel views of scenes and objects. However, this renders them incapable of deriving unseen regions. On the other extreme of the spectrum are methods that learn the full space of radiance or

signed distance functions belonging to a specific object category, such as SRN [41] and DeepSDF [35]. While these methods succeed in learning a complete representation of objects on an abstract level, they fail to represent individual details and the reconstruction process often performs retrieval from the learned data prior [42]. A similar behaviour has also been observed for generative models based on GANs [6] or diffusion [2], which yield visually impressive results but still diverge from given observations.

The key challenge lies in combining the strengths of the methods from both ends of the spectrum. While one can perform a highly detailed reconstruction of the visible regions, the object model should allow to reuse this information in unseen regions. To this end, it is important to know that most objects show many structured self-similarities, often arising from different types of symmetries, such as point/plane symmetries or more general variants. None of the current approaches try to explicitly learn such self-similarities to perform better inference.

This is where SimNP comes in. We propose a better data prior vs. observation trade-off by combining the best of both worlds: (1) a category-level data prior encoding self-similarities on top of a (2) local representation with test-time optimization. Instead of learning the *full* space of radiance functions for a given category, we move to learning a data prior one level of abstraction higher, i.e., we learn *how information can be shared* between local object regions. This enables us to learn characteristic self-similarity patterns from training data, which are used to propagate information from visible to invisible parts during inference.

As learning a representation for category-level self-similarities implies modeling relationships between local regions of objects, a key observation in this work is that neural point representations are especially well-suited to describe such relationships. Besides their capacity to capture high-frequency patterns, the underlying sparse point cloud allows for explicit formulations of similarities.

In summary, the contributions of our work are:

- 1. We present the first generalizable neural point radiance field for representation of objects categories.
- 2. We propose a simple but effective mechanism that learns general similarities between local object regions in an unconstrained and unsupervised fashion.
- 3. We show that our model improves upon state of the art in reconstructing unobserved regions from a single image and by outperforming existing two-view methods by a large margin. At the same time, it is more efficient in training and rendering.

2. Related Work

Reconstruction from Observations Only While 3D reconstruction has traditionally been dominated by multi-

stage pipelines [38, 39], NeRF-like approaches [32, 55, 4] revolutionized novel view synthesis by using a volumetric density representation in continuous 3D space. Although such approaches can achieve very accurate reconstructions, they only work for the visible regions and require a large number of input views.

Reconstruction with Data Priors To reduce the number of input views required for the reconstruction, many ways to leverage data priors have been proposed.

Pixel-Aligned methods such as PixelNeRF [54] leverage image-based rendering and use features that represent data priors obtained from CNNs [47, 45] or vision transformers [29] trained on large amounts of data. The feature for a 3D location in space is then derived from the associated local 2D image features. Methods specialized on multi-view input additionally utilize Multi-View Stereo (MVS) [7, 10, 23]. FE-NVS [17] uses an autoencoder-like architecture with a 2D and 3D U-Net. Voxel-Based approaches use an MLP taking in a local latent code [5, 30] to learn a data prior of geometry and appearance for a single voxel. Point-Based approaches [1, 37, 52] first obtain a point cloud from an RGB-D sensor or with MVS, and then initialize features for the points from CNNs similar as in image-based rendering. In contrast to the above, our method introduces a combined global and local representation. The local features of our approach can be optimized during test time and are propagated to unobserved regions via our learned category-specific attention.

Reconstruction with Object-Level Data Priors Early works for 3D reconstruction from single or few images leverage voxel grids [11, 16, 49]. However, while being able to reconstruct complete objects, for the latter it was shown that they do not actually perform reconstruction but image classification [42] and are therefore on the far end of data prior in the data prior vs. observation trade-off.

Some approaches model objects via 3D point clouds [13, 26, 25] but do not model surfaces and appearance. More recently, approaches that model a continuous representation of 3D space with MLPs were proposed. Scene Representation Networks [41] (SRN) model the scene as a continuous feature field in 3D space. Implicit representations of surfaces were introduced in DeepSDF [35] and Occupancy Networks [31, 9]. While these approaches can be extended to model the appearance on the surfaces [53, 34], recent approaches leverage neural radiance fields [22]. All of the mentioned models can be parameterized by a global latent code to model a distribution over objects as an objectlevel data prior. However, since prior and representation are global, the reconstructions usually lack details. In contrast, our method learns a global geometry prior with local appearance features enabling higher frequency details. We are

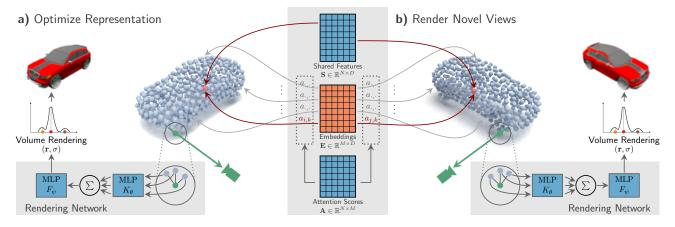


Figure 2: **Overview of SimNP.** Our method is a category-level, coherent neural point radiance field, where points are connected to embedding vectors \mathbf{E} via learnable attention scores \mathbf{A} . The representation can be rendered using ray marching and a neural renderer. (a) During training, all parameters (\blacksquare , \blacksquare) are optimized using multi-view supervision. Networks, features \mathbf{S} , and scores are shared over the category (\blacksquare), while embeddings are instance-specific (\blacksquare). During inference, only embeddings \mathbf{E} (\blacksquare) are optimized from observations. In case of similar points i, j (e.g., those shown in red), the network learned $a_{i,k} \approx a_{j,k} \ \forall k$ during training. Thus, supervision from one side means only one of points i and j needs to be visible to infer the value of embedding k. (b) Given optimized embeddings, we can render the object from novel views.

the first to introduce a point-based neural radiance field representation on object level.

Modeling Self-Similarity and Symmetry To our knowledge, learning general self-similarities of 3D structures is a novel concept and has not been explored before. However, many early works proposed to use or recover predefined symmetries to obtain improved reconstructions [43, 33, 14, 20, 15, 27, 3, 40, 36, 8], which can be seen as a specific instance of self-similarity. More recent work performs reconstruction of a single instance by jointly optimizing the position and orientation of a symmetry plane [21] or providing the symmetry as input [28]. Modeling plane or rotational symmetry is also common in object reconstruction in the wild [51, 50, 24, 46]. However, the constraints are only used for training and not for inference. In contrast to all of the above, SimNP learns arbitrary self-similarities from data without supervision.

VisionNeRF [29] extends PixelNeRF [54] with a Vision Transformer (ViT) [12], which is able to globally propagate features among different rays. Therefore, one can argue that the transformer is able to learn category-level symmetries, but only implicitly, and only in 2D pixel space. In contrast, SimNP operates directly in 3D and learns local self-similarity relationships explicitly, which improves reconstructions of symmetric parts, as our results show.

3. Self-Similarity Priors between Neural Points

In this section, we present SimNP. An overview is shown in Figure 2. At the heart of our method is a neural point

representation that is comprised of a point cloud with attached feature vectors $\mathcal{P} = (\mathbf{P}, \mathbf{S}, \mathbf{F})$ with point positions $\mathbf{P} \in \mathbb{R}^{N \times 3}$ and two sets of point features $\mathbf{S} \in \mathbb{R}^{N \times D}$ and $\mathbf{F} \in \mathbb{R}^{N \times D}$. The point features \mathbf{S} are shared across the whole category and encode a point identity, while features \mathbf{F} and positions \mathbf{P} are individual for each instance, encoding local density and radiance. Features \mathbf{F} are not explicitly stored but derived from embeddings \mathbf{E} (c.f. Sec. 3.1). Note that we require our point clouds to be *coherent*, meaning that over different instances of one category, a single point with index i describes roughly the same part of the object, e.g., the area around the right rear mirror of a car.

Overview. The neural points are connected to a large set of embeddings **E** via bipartite attention scores **A** representing our category-level self-similarity, which is further detailed in Section 3.1. The neural point cloud can be volumetrically rendered from arbitrary views by using a network to decode color and density as described in Section 3.2. We employ the autodecoder framework [35], finding the optimal embeddings via optimization in training and inference, which is explained in Section 3.3. After assuming given point clouds for the introduction of our neural point radiance field, we cover the coherent point cloud prediction from single images independently in Section 3.4.

3.1. Representing Category-Level Self-Similarity

We learn self-similarity by learning how information can be shared between coherent neural points. There are two characteristics why neural point clouds are a well-suited representation for learning such explicit self-similarities: (1) They disentangle *where* the geometry is (represented by **P**) from *how* it looks (represented by **F**) and (2) they provide a discrete sampling of local parts that stays coherent across different instances due to this disentanglement. Since, with coherent point clouds, category-level self-similarities are invariant to variations in point location, similarities can be formulated on top of the neural point features **F**, independent of individual instances of **P**.

Formally, we store local density and radiance information in a larger number of embeddings $\mathbf{E} \in \mathbb{R}^{M \times D}$ and connect these to our neural points by

$$\mathbf{F} = \operatorname{softmax}(\mathbf{A}) \cdot \mathbf{E},\tag{1}$$

where $\mathbf{A} \in \mathbb{R}^{N \times M}$ are learnable attention scores between N points and M embeddings. The matrix \mathbf{A} is shared across the whole category and encodes the category-level self-similarity prior. It learns to connect two object points to the same embeddings, if they are similar and share information (see also Figure 2). Then, during reconstruction with single or few views, it is sufficient if an embedding receives gradients from only one of the connected points.

3.2. Neural Point Rendering

Rendering a neural point cloud $\mathcal{P}=(\mathbf{P},\mathbf{S},\mathbf{F})$ follows a ray casting approach with a single message passing step from neural points to ray samples, similar to that of Point-NeRF [52]. We cast rays through each pixel and sample points along the rays. An inherent advantage of point-based neural fields is that ray samples which are not in the vicinity of any neural points can be discarded before neural network application, which increases performance in contrast to dense approaches.

The rendering network consists of two MLPs, a kernel MLP K_{θ} describing local patches around each neural point, and a rendering MLP F_{ψ} producing density and radiance from aggregated features. Given a ray sample point $\mathbf{x} \in \mathbb{R}^3$, an intermediate feature vector \mathbf{h} is computed as

$$\mathbf{h} = \frac{1}{W} \sum_{i \in \mathcal{N}(\mathbf{x})} w(\mathbf{x}, \mathbf{p}_i) \cdot K_{\theta}(\mathbf{x} - \mathbf{p}_i, \mathbf{f}_i, \mathbf{s}_i), \quad (2)$$

where $\mathcal{N}(\mathbf{x})$ contains the indices of the k-nearest neural points (k=8 in our case) of \mathbf{x} from \mathbf{P} within a radius r. w is a weight based on inverse point distance:

$$w(\mathbf{x}, \mathbf{p}_i) = \frac{1}{\|\mathbf{x} - \mathbf{p}_i\|_2}$$
(3)

and W is the sum of weights in the neighborhood. Then, the final radiance ${\bf r}$ and density σ are obtained as

$$(\mathbf{r}, \sigma) = F_{\psi}(\mathbf{h}, \mathbf{d}) \tag{4}$$

based on features **h** and view direction $\mathbf{d} \in \mathbb{R}^3$. For computing $\mathcal{N}(\mathbf{x})$ we created a custom PyTorch extension that implements an efficient, batch-wise voxel grid for ray sample k-nn queries in CUDA. The module is based on the Point-NeRF code [52] and will be made publicly available with the rest of the code.

Note that the rendering network is purely local, only receiving relative coordinates between ray samples and neural points. Thus, it is only able to learn a local surface model during training and no global, category-level information. The shared features **S** are a key ingredient in this formulation. In our studies, we found that they help to train a high-quality category-level neural point renderer and that they represent a density/radiance template of the category. We refer to the supplemental material for further discussion.

3.3. Training and Inference

For training and inference, we adopt the autodecoder framework [35, 5], thus, optimizing embeddings using gradient descent instead of predicting them using an encoder. Recent research has shown that approaches based on such test-time optimization have better capabilities when it comes to accurately representing the given observation [52].

As input during training, we assume multi-view renderings of a large set of objects, including camera poses for each view. For simplicity, we omit camera poses from the following formulations. Let $\mathbf{V} = f_{\theta,\psi}(\mathbf{P},\mathbf{S},\mathbf{A},\mathbf{E})$ denote the function that renders an image \mathbf{V} from a neural point cloud with positions \mathbf{P} , embeddings \mathbf{E} , attention scores \mathbf{A} , and shared features \mathbf{S} from a given camera pose.

Training Given a dataset $\{(\mathbf{P}_i, \mathbf{I}_{i,j})\}_{i=j=1}^{K,W}$ of K objects of one category with coherent point clouds \mathbf{P}_i , and W renderings $\{\mathbf{I}_{i,j}\}_{j=1}^{W}$ from random views for each object i, our training procedure jointly optimizes embeddings \mathbf{E}_i (omitted here for simplicity), attention scores \mathbf{A} , shared point features \mathbf{S} , and rendering network parameters θ, ψ :

$$\hat{\mathbf{A}}, \hat{\mathbf{S}}, \hat{\theta}, \hat{\psi} = \underset{\mathbf{A}, \mathbf{S}, \theta, \psi}{\operatorname{arg \, min}} \sum_{i,j} \mathcal{L} \left(f_{\theta, \psi}(\mathbf{P}_i, \mathbf{S}, \mathbf{A}, \mathbf{E}_i), \mathbf{I}_{i,j} \right),$$
(5)

where \mathcal{L} is chosen as *Mean Squared Error (MSE)*. After training, we freeze point renderer parameters $(\hat{\theta}, \hat{\psi})$, shared features $\hat{\mathbf{S}}$ and category-level symmetries $\hat{\mathbf{A}}$, which are used to guide gradients to the correct embeddings during test-time optimization.

Inference During inference, we assume that the camera pose is known. Given one or multiple views $\{\mathbf{I}_j\}_{j=1}^W$ and the coherent point cloud \mathbf{P} , we can find embeddings $\hat{\mathbf{E}}$ by test-time optimization:

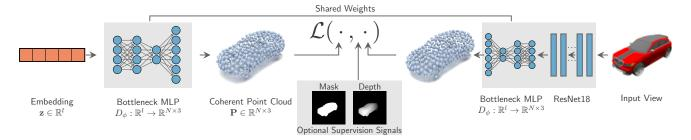


Figure 3: **Coherent point cloud prediction.** An MLP with bottleneck is used to enforce the point cloud to be constructed as a low-rank deformation of a template (second to last layer output). During training, all trainable parameters (,) are optimized using ground-truth point cloud supervision. During inference, the embedding z () can be optimized using different supervision signals: a ResNet predicting a point cloud from single image, mask, or depth.

$$\hat{\mathbf{E}} = \underset{\mathbf{E}}{\operatorname{arg\,min}} \sum_{i} \mathcal{L}\left(f_{\hat{\theta}, \hat{\psi}}(\mathbf{P}, \hat{\mathbf{S}}, \hat{\mathbf{A}}, \mathbf{E}), \mathbf{I}_{i}\right). \tag{6}$$

Afterwards, the example can be rendered from other views.

3.4. Coherent Point Clouds from Single Image

Until now, coherent point clouds were assumed as given for the sake of simplicity. Still, they also have to be obtained from a single image during test time and are a crucial part of our method. We separate the point cloud prediction from the rest of SimNP such that it can be tackled independently. Note that we do not optimize point positions based on rendering losses.

The full architecture for point cloud prediction is shown in Figure 3. Just like for our rendering branch, we follow the autodecoder framework in order to allow for flexible supervision at test time. However, unlike the local neural point features for capturing fine details, we opt for a global representation of the point cloud in form of a single learnable latent code $\mathbf{z} \in \mathbb{R}^l$. During training, we optimize these embeddings jointly together with an MLP decoder $D_\phi:\mathbb{R}^l\to\mathbb{R}^{N\times 3}$ predicting the neural point coordinates in canonical space, given by the normalized orientation and position of ShapeNet objects. The output of the second to last layer is a low-dimensional bottleneck in order to serve as a low-rank representation of a high-dimensional point template from $\mathbb{R}^{N\times 3}$ [18]. The global representation together with this low-rank regularization allows us to always obtain coherent point clouds irrespective of the final supervision signal.

Given point clouds $\{\mathcal{P}_i\}_{i=1}^K$ of training examples, we train D_{ϕ} and latent codes $\{\mathbf{z}_i\}_{i=1}^K$ to minimize the 3D Chamfer Distance (CD):

$$\mathcal{L}_{CD} = \sum_{i=1}^{K} \text{CD}(D_{\phi}(\mathbf{z}_{i}), \mathcal{P}_{i}). \tag{7}$$

As one form of point cloud supervision during test time, we jointly train a ResNet18 [19] encoder with the image,

segmentation mask, and camera ray encodings [48] as input to predict the same point cloud after decoding with D_{ϕ} , by minimizing the MSE. At test time, we optimize the latent codes while keeping encoder and decoder fixed. At first sight, it may seem counterintuitive to bring back an encoder into the autodecoder framework. However, by parameterizing the latent code directly, we gain flexibility regarding additional supervisory signals.

Two optional sources of additional point cloud supervision at test time are the segmentation mask and a depth map, *e.g.*, captured by an RGB-D camera. For the mask, we use a 2D Chamfer loss between its pixel coordinates and the 2D projection of the point cloud. Depth maps can be utilized by projecting the individual depth samples into the world frame and employing an asymmetric 3D Chamfer loss, i.e., minimizing the distance between each sample and its nearest point in the point cloud. Note that although occluded points from the perspective of the depth map are not explicitly supervised by this optional loss, they are still optimized implicitly because of our global latent representation.

Besides leveraging these additional forms of data, testtime optimization of the point cloud is directly compatible with multi-view supervision. Given multiple views, the parameterized latent code **z** fuses the point clouds predicted individually for each image by the encoder. The following experimental results demonstrate that our neural point representation can benefit significantly from flexible point cloud supervision at test time.

4. Experiments and Results

In this section, we describe experiments made with SimNP and present our results. The goal of the experiments is to provide evidence for the following statements: SimNP (1) improves on previous approaches in reconstructing unseen symmetric object parts (c.f. Section 4.2), (2) learns correct self-similarities that respect symmetries of the object category (c.f. Section 4.3), (3) provides a meaningful representation that can be used for interpolation

		1 Input View			1 Input View (Sym.)			2 Input Views		
Cat.	Method	PSNR↑	SSIM↑	LPIPS↓	PSNR↑	SSIM↑	LPIPS↓	PSNR↑	SSIM↑	LPIPS↓
Cars	SRN [41]	22.22	0.893	0.107	22.05	0.893	0.106	24.82	0.920	0.093
	PixelNeRF [54]	<u>23.17</u>	0.905	0.112	22.42	0.895	0.122	25.67	0.935	0.083
	CodeNeRF ¹ [22]	23.80	0.91	0.106	1	1	1	<u>25.71</u>	0.93	0.099
	FE-NVS ² [17]	22.83	0.906	0.099	2	2	2	24.64	0.927	0.085
	VisionNeRF [29]	22.88	0.908	0.085	22.07	0.898	0.091	3	3	3
	Ours	23.00	0.911	0.081	22.67	0.910	0.084	26.69	0.948	0.055
	Ours + GT PC	23.69	0.920	0.077	23.31	0.916	0.080	27.29	0.953	0.051
Chairs	SRN [41]	22.32	0.904	0.092	22.11	0.901	0.095	25.72	0.935	0.072
	PixelNeRF [54]	23.72	0.913	0.101	23.15	0.906	0.109	26.21	0.941	0.070
	CodeNeRF ¹ [22]	23.66	0.90	0.136	1	1	1	25.63	0.91	0.129
	FE-NVS ² [17]	23.21	0.920	0.077	2	2	2	25.25	0.940	0.065
	VisionNeRF [29]	24.48	0.930	0.077	23.88	0.925	0.085	3	3	3
	Ours	23.46	0.918	0.081	23.03	0.912	0.088	27.36	0.953	0.057
	Ours + GT PC	25.80	0.940	0.071	25.24	0.934	0.077	28.43	0.961	0.053

Table 1: **Novel view synthesis on ShapeNet cars and chairs.** Our approach achieves state-of-the-art or competitive performance in single-view reconstruction and outperforms previous baselines by a large margin in the two-view setting. While PixelNeRF achieves a higher PSNR with single-view input, it can be seen that their results are blurry (*c.f.* Fig. 4a). Additionally to the standard setup, (Sym.) provides results on all target views that show mostly the opposite object side to the input view. We show results of our method using point cloud supervision (**Ours + GT PC**) at test time. These results are only to identify the gap induced by errors in point cloud prediction. The results shown in the rest of the paper use the **Ours** setup.

(c.f. Section 4.4), (4) is a very efficient approach (c.f. Section 4.5), and (5) is compatible with test-time pose optimization (c.f. Section 4.6). We provide additional results in the appendix, such as more qualitative results, ablation studies, and an analysis of our point cloud prediction.

4.1. Experimental Setup

We conduct experiments for category-specific novel view synthesis, given one or two input views. We make use of the ShapeNet dataset provided by SRN [41], which comprises 3514 cars and 6591 chairs split into training, validation, and test sets. Each training instance has been rendered from 50 random camera locations on a sphere around the object. The test sets have 704 and 1318 examples, respectively, all with the same 251 views from an Archimedean spiral and the same lighting as during training. As done by all baselines, view 64 and additionally view 104 are used as input for single- and two-view experiments. The image resolution is 128×128 . We use PSNR, SSIM, and LPIPS [56] to compare our approach with SRN [41], PixelNeRF [54], FE-NVS [17], and VisionNeRF [29].

We use 512/4096 points and 512/128 32-dim. embeddings per object. The shared features are of dimensionality 64. After separate pretraining of the point cloud prediction, we train for 0.9/1.2M iterations. At test time, the instance-specific parameters are optimized for 10k iterations each. Please refer to the suppl. mat. for additional information.

4.2. Single- and Two-View Reconstruction

Table 1 summarizes our quantitative results. We leverage three different test-time optimization setups. In our main setup (**Ours**), we use the ResNet and the mask for test time optimization of point clouds to ensure a fair comparison with previous approaches. This setup is used for all comparisons and qualitative results shown. Furthermore, we report results using ground-truth point clouds (**Ours + GT PC**) and provide results with additional ground-truth depth supervision in the supplement.

In single-view reconstruction of cars, SimNP outperforms the state-of-the-art in SSIM and LPIPS. We attribute the small PSNR advantage of PixelNeRF to the blurriness of its reconstructions visible in Fig. 4a, which is confirmed by higher LPIPS. Also, we outperform PixelNeRF in inferring symmetric regions, as we show in columns 3-6 in Table 1 and in Figure 4b. SRN lacks details due to its global representation. PixelNeRF's reconstructions are overly-blurry in unseen regions, because pixel-aligned features are shared along the same rays of the input view without respecting the category-level self-similarities. VisionNeRF is not able to consistently transfer uncommon local color variations to symmetric object regions, which indicates a too strong

¹CodeNeRF [22] does not provide trained models. Note that the input views differ from the usual setup.

²FE-NVS [17] does not have public code. Thus, shown numbers are taken from the paper/from authors, where available. SRN, PixelNeRF and VisionNeRF are evaluated using the PixelNeRF calc_metrics script.

³VisionNeRF [29] not applicable for multiple input views.

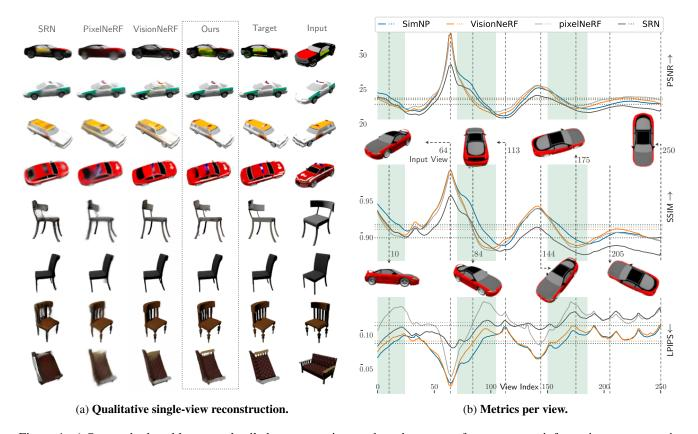


Figure 4: **a)** Our method enables more detailed reconstructions and can better transfer appearance information to symmetric regions compared to SRN, PixelNeRF, and VisionNeRF. **b)** We show metric comparisons for each target view in the 251-view SRN test spiral for single-view reconstruction of cars. As visible, our overall better performance can be attributed to views showing regions symmetric to the input view (green areas and example views 10, 84, 175). Also, the related object-level method SRN shows rather flat curves indicating a weak adaptation to observations. This is not the case for SimNP.

global prior. In contrast, as visible from Figure 4a and Figure 1, our approach correctly transfers local patterns by leveraging learned category-level self-similarities. As visible from Figure 4b and columns 3-6 in Table 1, it significantly outperforms all baselines for views on regions with symmetric counterparts in the input image.

Compared to cars, the chairs category exhibits a larger variety in geometry but less texture details, leading to a smaller advantage through the self-similarity prior. Still, SimNP performs competitively compared to the baselines. Moreover, our strong results under the assumption of a given ground-truth point cloud (last rows in Table 1) indicate further potential of our method in combination with an improved point cloud prediction.

In the two-view setting, our approach surpasses previous methods by a large margin on both categories. Here, the benefit comes not only from modeling self-similarities but also from our local point-based representation. The results show that it is better suited for fusing multiple observations than pixel-aligned methods, while at the same time being able to fit details. Looking at the qualitative results in Fig. 5,

we can observe detailed reconstructions. In Tab. 2, we compare different two view setup against each other. The *same side* setup, which does observe one side of the object with two views, already clearly improves the results.

4.3. Learned Self-Similarities

As SimNP learns category-level self-similarities explicitly, we can directly inspect them to gain more insights. For visualizing the attention between neural points and embeddings, we proceed as follows. The rendering network computes weights between ray samples and neural points (see Eq. 3). By treating these weights just like RGB channels during ray marching, we obtain the influence of each neural point on each pixel. Finally, we multiply the learned category-level attention scores of a single embedding to the respective neural point influence, resulting in the self-similarity visualizations given in Figure 6. We describe the visualization procedure in detail in the supplemental material. Although we use as many embeddings as neural points (for cars) such that the attention could learn a one-to-one mapping, the representation learns to share information

Cat.	View Idx.	PSNR↑	SSIM↑	LPIPS↓
Cars	single view (64)	23.00	0.911	0.081
	2 v. close (63,64)	23.39	0.916	0.078
	2 v. same side (44,64)	25.76	0.938	0.064
	2 v. opposite (64,104)	26.69	0.948	0.055
Chairs	single view (64)	23.46	0.918	0.081
	2 v. close (63,64)	24.24	0.924	0.077
	2 v. same side (44,64)	26.50	0.944	0.064
	2 v. opposite (64,104)	27.36	0.953	0.057

Table 2: **Effect of input views.** We evaluate different two view setups, comparing two very close views, 2 views from the same side of the object (approx. 90 degrees apart) and 2 views from opposite sides of the object. It can be seen that even if one side of the object is not seen (same side setup), the results improve strongly with 2 views.



Figure 5: **Two-view reconstruction.** SimNP learns a high-quality 3D object representation given only two input views.

between similar points. Further, we observe that the connections for all embeddings are symmetric with respect to a reflection plane, indicating that the method successfully learned a prior about the plane symmetry of each category.

4.4. Meaningful Representation Space

Figure 7 provides results for interpolating the point cloud latent code and/or the embeddings of two instances obtained by multi-view fitting. SimNP learns a meaningful, disentan-




Figure 6: **Attention visualization.** We render the influence of four different embeddings per category (one per column) on each ray, and visualize them on eight different examples. It becomes evident that embeddings specialize on self-similar local areas, *e.g.*, wheels, or front lights. All embeddings show plane symmetric patterns, showing that our method recovers the symmetry of the category.

gled representation space allowing for smooth shape and/or appearance transitions from one object to another. This is in contrast to pixel-aligned methods, which are not suited for interpolation. As an example, Fig. 8 shows a comparison with VisionNeRF, for which interpolation of the intermediate feature maps results in pixel space interpolation.

4.5. Efficient Representation

SimNP renders a frame in 59ms, which is more than an order of magnitude faster than the pixel-aligned methods PixelNeRF (2.116s) and VisionNeRF (2.700s). We cannot fairly compare against FE-NVS, as no public code is available. The evaluation they provide in the paper is using amortized rendering, which is not comparable, as it only




Figure 7: **Disentangled interpolation.** Our point-based representation disentangles the basic shape from appearance. Point cloud latent code **z** and embeddings **E** can be interpolated independently resulting in a smooth shape and/or appearance transition between different objects.



Figure 8: **Interpolation comparison.** Unlike VisionNeRF, which sticks to interpolation in pixel space for views similar to the input perspective, SimNP enables semantically meaningful interpolation like SRN but with more details.

works on many views simultaneously. However, we suspect that their method is also very fast. We train our method on a single A40 GPU for ≈ 1.6 days. In comparison, SRN and PixelNeRF take 6 days on an RTX 8000 or Titan RTX, respectively, FE-NVS 2.5 days on $30\ V100$, and VisionNeRF around 5 days on $16\ A100\ GPUs$, according to the authors. Overall, our method is very efficient with resource-efficient training and fast rendering that shows potential to be applied to larger scale reconstruction in future work.

4.6. Pose Optimization

To alleviate the assumption of a known camera pose at test time, we investigate optimization of camera parameters. More precisely, for each test example, we initialize eight evenly distributed camera locations on the sphere around

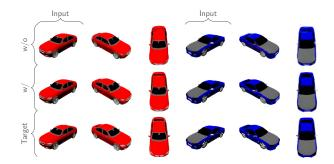


Figure 9: **Pose Optimization.** SimNP is compatible with camera pose optimization. The figure compares single-view reconstruction results with and without given camera pose.

the object. The rotation matrix is always defined by the z-axis pointing towards the sphere center and the y-axis pointing upwards. At test time, we first initialize the point cloud latent using an encoder without ray encodings. Then, the pose in form of the camera location on the sphere is optimized by minimizing the Chamfer loss between the mask's pixel coordinates and the 2D projection of the point cloud. Lastly, we further finetune the point cloud with the Chamfer loss and optimize the embeddings for reconstruction of the input image. We select the pose that leads to the best reconstruction based on LPIPS against the single input image. Fig. 9 shows a comparison given vs. optimized camera pose. We achieve competitive performance (0.116 LPIPS) compared with CodeNeRF (0.114) without camera poses.

5. Conclusion

We presented SimNP, the first object-level representation based on neural radiance fields, utilizing shared attention scores to learn category-specific self-similarities. Our method reaches state-of-the-art quality in single- and two-view reconstruction, while being highly efficient. Overall, it achieves a better *data prior vs. observation trade-off*. The improvements can be contributed to (1) leveraging a local neural point radiance field for the representation of object categories and (2) correctly propagating information between similar regions.

Limitations and Future Work The main limitation of SimNP is the assumption of a canonical space with ground-truth point clouds during training, which prohibits direct application on in-the-wild datasets. Therefore, an improved point cloud prediction in camera frame could be an exciting path for future work. Furthermore, we believe that it is promising to relax the point identities and to apply our self-similarity priors on a scene level to obtain large-scale, prior-driven reconstruction.

References

- Kara-Ali Aliev, Artem Sevastopolsky, Maria Kolos, Dmitry Ulyanov, and Victor Lempitsky. Neural point-based graphics. In European Conference on Computer Vision (ECCV), 2020.
- [2] Titas Anciukevicius, Zexiang Xu, Matthew Fisher, Paul Henderson, Hakan Bilen, Niloy J. Mitra, and Paul Guerrero. RenderDiffusion: Image diffusion for 3D reconstruction, inpainting and generation. arXiv pre-print, 2022.
- [3] François ARJ, Medioni GG, and Waupotitsch R. Mirror symmetry: 2-view stereo geometry. In *Image and Vision Computing*, 2003.
- [4] Jonathan T. Barron, Ben Mildenhall, Matthew Tancik, Peter Hedman, Ricardo Martin-Brualla, and Pratul P. Srinivasan. Mip-NeRF: A multiscale representation for antialiasing neural radiance fields. 2021.
- [5] Rohan Chabra, Jan E. Lenssen, Eddy IIg, Tanner Schmidt, Julian Straub, Steven Lovegrove, and Richard Newcombe. Deep local shapes: Learning local SDF priors for detailed 3D reconstruction. In European Conherence on Computer Vision (ECCV), 2020.
- [6] Eric R. Chan, Connor Z. Lin, Matthew A. Chan, Koki Nagano, Boxiao Pan, Shalini De Mello, Orazio Gallo, Leonidas Guibas, Jonathan Tremblay, Sameh Khamis, Tero Karras, and Gordon Wetzstein. Efficient geometry-aware 3D generative adversarial networks. In Conference on Computer Vision and Pattern Recognition (CVPR), 2022.
- [7] Anpei Chen, Zexiang Xu, Fuqiang Zhao, Xiaoshuai Zhang, Fanbo Xiang, Jingyi Yu, and Hao Su. MVSNeRF: Fast generalizable radiance field reconstruction from multi-view stereo. *Int. Conference on Computer Vision (ICCV)*, 2021.
- [8] Xin Chen, Yuwei Li, Xi Luo, Tianjia Shao, Jingyi Yu, Kun Zhou, and Youyi Zheng. Autosweep: Recovering 3d editable objects from a single photograph. In *ACM Trans. Gr.*, 2018.
- [9] Zhiqin Chen and Hao Zhang. Learning implicit fields for generative shape modeling. In *Conference on Computer Vision and Pattern Recognition (CVPR)*, 2019.
- [10] Julian Chibane, Aayush Bansal, Verica Lazova, and Gerard Pons-Moll. Stereo radiance fields (SRF): Learning view synthesis from sparse views of novel scenes. In *Conference* on Computer Vision and Pattern Recognition (CVPR). IEEE, 2021.
- [11] Christopher B Choy, Danfei Xu, JunYoung Gwak, Kevin Chen, and Silvio Savarese. 3D-R2N2: A unified approach for single and multi-view 3d object reconstruction. In European Conference on Computer Vision (ECCV), 2016.
- [12] Alexey Dosovitskiy, Lucas Beyer, Alexander Kolesnikov, Dirk Weissenborn, Xiaohua Zhai, Thomas Unterthiner, Mostafa Dehghani, Matthias Minderer, Georg Heigold, Sylvain Gelly, Jakob Uszkoreit, and Neil Houlsby. An image is worth 16x16 words: Transformers for image recognition at scale. In *Int. Conference on Learning Representations* (*ICLR*), 2021.
- [13] Haoqiang Fan, Hao Su, and Leonidas Guibas. A point set generation network for 3d object reconstruction from a single image. In *Conference on Computer Vision and Pattern Recognition (CVPR)*, 2017.

- [14] Roger Fawcett, Andrew Zisserman, and Michael Brady. Extracting structure from an affine view of a 3d point set with one or two bilateral symmetries. In *Image and Vision Computing*.
- [15] Alexandre François, Gérard Medioni, and Roman Waupotitsch. Reconstructing mirror symmetric scenes from a single view using 2-view stereo geometry. In ICPR: Proceedings of the 16th International Conference on Pattern Recognition, 2002.
- [16] Rohit Girdhar, David F. Fouhey, Mikel D. Rodriguez, and Abhinav Kumar Gupta. Learning a predictable and generative vector representation for objects. 2016.
- [17] Pengsheng Guo, Miguel Angel Bautista, Alex Colburn, Liang Yang, Daniel Ulbricht, Joshua M. Susskind, and Qi Shan. Fast and explicit neural view synthesis. In Winter Conference on Applications of Computer Vision (WACV), 2022.
- [18] Shreyas Hampali, Sayan Deb Sarkar, Mahdi Rad, and Vincent Lepetit. Keypoint transformer: Solving joint identification in challenging hands and object interactions for accurate 3d pose estimation. In Conference on Computer Vision and Pattern Recognition (CVPR), 2022.
- [19] Kaiming He, Xiangyu Zhang, Shaoqing Ren, and Jian Sun. Deep Residual Learning for Image Recognition. In Conference on Computer Vision and Pattern Recognition (CVPR), 2016.
- [20] Du Q. Huynh. Affine reconstruction from monocular vision in the presence of a symmetry plane. In *Int. Conference on Computer Vision (ICCV)*, 1999.
- [21] Eldar Insafutdinov, Dylan Campbell, João F Henriques, and Andrea Vedaldi. SNeS: Learning probably symmetric neural surfaces from incomplete data. In *European Conhference on Computer Vision (ECCV)*, 2022.
- [22] Wonbong Jang and Lourdes Agapito. Codenerf: Disentangled neural radiance fields for object categories. In *Int. Con*ference on Computer Vision (ICCV), 2021.
- [23] M. Johari, Y. Lepoittevin, and F. Fleuret. GeoNeRF: Generalizing nerf with geometry priors. In Conference on Computer Vision and Pattern Recognition (CVPR), 2022.
- [24] Angjoo Kanazawa, Shubham Tulsiani, Alexei A. Efros, and Jitendra Malik. Learning category-specific mesh reconstruction from image collections. In European Conherence on Computer Vision (ECCV), 2018.
- [25] Roman Klokov, Edmond Boyer, and Jakob Verbeek. Discrete point flow networks for efficient point cloud generation. In European Configerence on Computer Vision (ECCV), 2020.
- [26] Andrey Kurenkov, Jingwei Ji, Animesh Garg, Viraj Mehta, JunYoung Gwak, Chris Choy, and Silvio Savarese. Deform-Net: Free-form deformation network for 3D shape reconstruction from a single image. 2018.
- [27] Kevin Köser, Christopher Zach, and Marc Pollefeys. Dense 3d reconstruction of symmetric scenes from a single image. In *Proceedings of the 33rd international conference on Pattern recognition*, 2011.
- [28] Xingyi Li, Chaoyi Hong, Yiran Wang, Zhiguo Cao, Ke Xian, and Guosheng Lin. Symmnerf: Learning to explore symmetry prior for single-view view synthesis. In *Proceedings of the Asian Conference on Computer Vision (ACCV)*, pages 1726–1742, December 2022.

- [29] Kai-En Lin, Lin Yen-Chen, Wei-Sheng Lai, Tsung-Yi Lin, Yi-Chang Shih, and Ravi Ramamoorthi. Vision transformer for NeRF-based view synthesis from a single input image. In Winter Conference on Applications of Computer Vision (WACV), 2023.
- [30] Lingjie Liu, Jiatao Gu, Kyaw Zaw Lin, Tat-Seng Chua, and Christian Theobalt. Neural sparse voxel fields. In Int. Conference on Neural Information Processing Systems (NIPS), 2020.
- [31] Lars Mescheder, Michael Oechsle, Michael Niemeyer, Sebastian Nowozin, and Andreas Geiger. Occupancy networks: Learning 3d reconstruction in function space. In *Conference* on Computer Vision and Pattern Recognition (CVPR), 2019.
- [32] Ben Mildenhall, Pratul P. Srinivasan, Matthew Tancik, Jonathan T. Barron, Ravi Ramamoorthi, and Ren Ng. NeRF: Representing scenes as neural radiance fields for view synthesis. In *European Conherence on Computer Vision* (ECCV), 2020.
- [33] Andrew Zisserman Mukherjee, Dipti Prasad and Michael Brady. Shape from symmetry: Detecting and exploiting symmetry in affine images. In *Philosophical Transactions: Physical Sciences and Engineering*, 1995.
- [34] Michael Niemeyer, Lars Mescheder, Michael Oechsle, and Andreas Geiger. Differentiable volumetric rendering: Learning implicit 3d representations without 3d supervision. In *Conference on Computer Vision and Pattern Recognition* (CVPR), 2020.
- [35] Jeong Joon Park, Peter Florence, Julian Straub, Richard Newcombe, and Steven Lovegrove. DeepSDF: Learning continuous signed distance functions for shape representation. In *Conference on Computer Vision and Pattern Recognition (CVPR)*, 2019.
- [36] Cody J. Phillips, Matthieu Lecce, and Kostas Daniilidis. Seeing glassware: from edge detection to pose estimation and shape recovery. In *Robotics: Science and Systems*, 2016.
- [37] Ruslan Rakhimov, Andrei-Timotei Ardelean, Victor Lempitsky, and Evgeny Burnaev. NPBG++: Accelerating neural point-based graphics. In *Conference on Computer Vision and Pattern Recognition (CVPR)*, 2022.
- [38] Johannes Lutz Schönberger and Jan-Michael Frahm. Structure-from-motion revisited. In Conference on Computer Vision and Pattern Recognition (CVPR), 2016.
- [39] Johannes Lutz Schönberger, Enliang Zheng, Marc Pollefeys, and Jan-Michael Frahm. Pixelwise view selection for unstructured multi-view stereo. In European Conference on Computer Vision (ECCV), 2016.
- [40] Sudipta N. Sinha, Krishnan Ramnath, and Richard Szeliski. Detecting and reconstructing 3d mirror symmetric objects. In European Confirence on Computer Vision (ECCV), 2012.
- [41] Vincent Sitzmann, Michael Zollhöfer, and Gordon Wetzstein. Scene representation networks: Continuous 3D-structure-aware neural scene representations. In Int. Conference on Neural Information Processing Systems (NIPS), 2019.
- [42] Maxim Tatarchenko, Stephan R. Richter, Rene Ranftl, Zhuwen Li, Vladlen Koltun, and Thomas Brox. What do single-view 3d reconstruction networks learn? In Confer-

- ence on Computer Vision and Pattern Recognition (CVPR), 2019.
- [43] Sebastian Thurn and Ben Wegbreit. Shape from symmetry. In *Int. Conference on Computer Vision (ICCV)*, 2005.
- [44] Garvita Tiwari, Dimitrije Antic, Jan Eric Lenssen, Nikolaos Sarafianos, Tony Tung, and Gerard Pons-Moll. Pose-ndf: Modeling human pose manifolds with neural distance fields. In European Conference on Computer Vision (ECCV), October 2022.
- [45] Alex Trevithick and Bo Yang. Grf: Learning a general radiance field for 3d scene representation and rendering. In Int. Conference on Computer Vision (ICCV), 2021.
- [46] Shubham Tulsiani, Nilesh Kulkarni, and Abhinav Gupta. Implicit mesh reconstruction from unannotated image collections. In *arXiv pre-print*, 2020.
- [47] Qianqian Wang, Zhicheng Wang, Kyle Genova, Pratul Srinivasan, Howard Zhou, Jonathan T. Barron, Ricardo Martin-Brualla, Noah Snavely, and Thomas Funkhouser. Ibrnet: Learning multi-view image-based rendering. In Conference on Computer Vision and Pattern Recognition (CVPR), 2021.
- [48] Daniel Watson, William Chan, Ricardo Martin Brualla, Jonathan Ho, Andrea Tagliasacchi, and Mohammad Norouzi. Novel view synthesis with diffusion models. In Int. Conference on Learning Representations (ICLR), 2023.
- [49] Jiajun Wu, Chengkai Zhang, Tianfan Xue, William T. Freeman, and Joshua B. Tenenbaum. Learning a probabilistic latent space of object shapes via 3d generative-adversarial modeling. In *Int. Conference on Neural Information Processing Systems (NIPS)*, 2016.
- [50] Shangzhe Wu, Ameesh Makadia, Jiajun Wu, Noah Snavely, Richard Tucker, and Angjoo Kanazawa. De-rendering the world's revolutionary artefacts. In Conference on Computer Vision and Pattern Recognition (CVPR), 2021.
- [51] Shangzhe Wu, Christian Rupprecht, and Andrea Vedaldi. Unsupervised learning of probably symmetric deformable 3d objects from images in the wild. In Conference on Computer Vision and Pattern Recognition (CVPR), 2020.
- [52] Qiangeng Xu, Zexiang Xu, Julien Philip, Sai Bi, Zhixin Shu, Kalyan Sunkavalli, and Ulrich Neumann. Point-NeRF: Point-based neural radiance fields. In Conference on Computer Vision and Pattern Recognition (CVPR), 2022.
- [53] Lior Yariv, Yoni Kasten, Dror Moran, Meirav Galun, Matan Atzmon, Basri Ronen, and Yaron Lipman. Multiview neural surface reconstruction by disentangling geometry and appearance. In *Int. Conference on Neural Information Process*ing Systems (NIPS), 2020.
- [54] Alex Yu, Vickie Ye, Matthew Tancik, and Angjoo Kanazawa. pixelNeRF: Neural radiance fields from one or few images. In Conference on Computer Vision and Pattern Recognition (CVPR), 2021.
- [55] Kai Zhang, Gernot Riegler, Noah Snavely, and Vladlen Koltun. Nerf++: Analyzing and improving neural radiance fields. arXiv pre-print, 2020.
- [56] Richard Zhang, Phillip Isola, Alexei A. Efros, Eli Shechtman, and Oliver Wang. The unreasonable effectiveness of deep features as a perceptual metric. In *Conference on Computer Vision and Pattern Recognition (CVPR)*, June 2018.

[57] Keyang Zhou, Bharat Lal Bhatnagar, Jan Eric Lenssen, and Gerard Pons-Moll. Toch: Spatio-temporal object-to-hand correspondence for motion refinement. In *European Conference on Computer Vision (ECCV)*. Springer, October 2022.