Designing Decision Support Systems Using Counterfactual Prediction Sets

Eleni Straitouri and Manuel Gomez Rodriguez

Max Planck Institute for Software Systems {estraitouri, manuel}@mpi-sws.org

Abstract

Decision support systems for classification tasks are predominantly designed to predict the value of the ground truth labels. However, since their predictions are not perfect, these systems also need to make human experts understand when and how to use these predictions to update their own predictions. Unfortunately, this has been proven challenging. In this context, it has been recently argued that an alternative type of decision support systems may circumvent this challenge. Rather than providing a single label prediction, these systems provide a set of label prediction values constructed using a conformal predictor, namely a prediction set, and forcefully ask experts to predict a label value from the prediction set. However, the design and evaluation of these systems have so far relied on stylized expert models, questioning their promise. In this paper, we revisit the design of this type of systems from the perspective of online learning and develop a methodology that does not require, nor assumes, an expert model. Our methodology leverages the nested structure of the prediction sets provided by any conformal predictor and a natural counterfactual monotonicity assumption to achieve an exponential improvement in regret in comparison to vanilla bandit algorithms. We conduct a large-scale human subject study (n = 2,751) to compare our methodology to several competitive baselines. The results show that, for decision support systems based on prediction sets, limiting experts' level of agency leads to greater performance than allowing experts to always exercise their own agency. We have made available the data gathered in our human subject study as well as an open source implementation of our system at https://github.com/Networks-Learning/counterfactual-prediction-sets.

1 Introduction

Throughout the years, one of the main focus in the area of machine learning for decision support has been classification tasks. In this setting, the decision support system typically uses a classifier to predict the value of a ground truth label of interest and a human expert uses the predicted value to update their own prediction [4, 8, 27]. Classifiers have become notably accurate in a variety of application domains such as medicine [21], education [52], or criminal justice [15], to name a few. However, their data-driven predictions are not always perfect [36]. As a result, there has been a flurry of work on helping human experts understand when and how to use the predictions provided by these systems to update their own [26, 33, 48, 51]. Unfortunately, it is yet unclear how to guarantee that, by using these systems, experts never decrease the average accuracy of their own predictions [23, 46, 55, 56].

Very recently, Straitouri et al. [44] have argued that an alternative type of decision support systems may provide such a guarantee, by design. Rather than providing a label prediction and letting human experts decide when and how to use the predicted label to update their own prediction, this type of systems provide a set of label predictions, namely a prediction set, and forcefully ask the experts to predict a label value from the prediction set, as shown in Figure 1.¹ Their key argument is that, if the prediction set is constructed

¹There are many systems used everyday by experts that, under normal operation, limit experts' level of agency. For example, think of a pilot who is flying a plane. There are automated, adaptive systems that prevent the pilot from taking certain actions based on the monitoring of the environment.

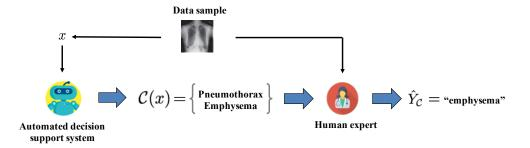


Figure 1: Our automated decision support system \mathcal{C} . Given a sample with a feature vector x, the system \mathcal{C} helps the expert by automatically narrowing down the set of potential label values to a subset of them $\mathcal{C}(x) \subseteq \mathcal{Y}$, which we refer to as a prediction set, using a set-valued predictor. The system forcefully asks the expert to predict a label value $\hat{y}_{\mathcal{C}}$ from the prediction set $\mathcal{C}(x)$, i.e., $\hat{y}_{\mathcal{C}} \in \mathcal{C}(x)$.

using conformal prediction [1, 50], then one can precisely trade-off the probability that the ground truth label is not in the prediction set, which determines how frequently the systems will mislead human experts² and the size of the prediction set, which determines the difficulty of the classification task the experts need to solve using the system. However, Straitouri et al. are only able to find the (near-)optimal conformal predictor that maximizes average accuracy under the assumption that the experts' predictions follow a stylized expert model, which they also use for evaluation. In this work, our goal is to lift this assumption and efficiently find the optimal conformal predictor that maximizes the average accuracy achieved by real experts using such a system.

Our contributions. We start by formally characterizing experts' predictions over prediction sets constructed using a conformal predictor using a structural causal model (SCM) [34]. Building upon this characterization, we identify the following natural counterfactual monotonicity assumption on the experts' predictions, which may be of independent interest. If an expert succeeds (fails) at predicting the ground truth label from a prediction set and the set contains the ground truth label, the expert would have also succeeded (failed) had the prediction set been smaller (larger) but had still contained the ground truth label. Then, we use this counterfactual monotonicity assumption and the nested structure of the prediction sets provided by conformal prediction to design very efficient bandit algorithms to find the optimal conformal predictor. In particular, we formally show that, in our setting, a variant of the successive elimination algorithm [42], which we refer to as counterfactual successive elimination, achieves an exponential improvement in regret in comparison with vanilla successive elimination.

Finally, we conduct a large-scale user study with 2,751 human subjects who make 194,407 predictions over 19,200 different pairs of natural images and prediction sets. In our study, we experiment both with a *strict* and a *lenient* implementation of our decision support systems. Under the strict implementation, experts can only predict a label value from the prediction set whereas, under the lenient implementation, experts are encouraged to predict a label value from the prediction set but have the possibility to predict other label values. Perhaps surprisingly, our results demonstrate that, under the strict implementation, experts achieve higher accuracy. This suggests that, for decision support systems based on prediction sets, limiting experts' level of agency leads to greater performance than allowing experts to always exercise their own agency. Further, our results also demonstrate that, for the strict implementation, the conformal predictor found by our counterfactual successive elimination algorithm offers greater performance than that found by the algorithm introduced by Straitouri et al. [44].

Further related work. Conformal predictors are just one among many different types of set-valued predictors [11], *i.e.*, predictors that, for each sample, output a set of label values. In our work, we opted for conformal predictors over alternatives such as, *e.g.*, reliable or cautious classifiers [28, 29, 31, 54], because of

²Since these systems do not allow experts to predict a label value if it lies outside the prediction set, if the prediction set does not contain the ground truth label, we know that the expert's prediction will be incorrect.

their provable coverage guarantees, which allow us to control how frequently our decision support systems will mislead human experts. Except for two notable exceptions by Straitouri et al. [44] and Babbar et al. [3], set-valued predictors have not been specifically designed to serve decision support systems. Within these two exceptions, the work by Straitouri et al. [44] is more related to ours. However, it assumes that the experts' predictions are sampled from a multinomial logit model (MNL), a classical discrete choice model [20]. On the contrary, in our work, we do not make any parametric assumptions about the distribution the experts' predictions are sampled from. The work by Babbar et al. [3] studies the lenient implementation of our decision support systems, under which the experts appear to achieve lower accuracy in our human subject study, as shown in Figure 3. However, it considers a conformal predictor with a given coverage probability, rather than optimizing across conformal predictors.³

Within the vast literature of multi-armed bandits (refer to Slivkins [42] for a recent review), our work is most closely related to causal bandits [14, 24, 25] and combinatorial multi-armed bandits [9]. In causal bandits, there is a known causal relationship between arms and rewards, similarly as in our work. However, the focus is on using this causal relationship, rather than counterfactual inference, to explore more efficiently and achieve lower regret. In combinatorial multi-armed bandits, one can pull any subset of arms, namely a super arm, at the same time. Then, the goal is to identify the (near-)optimal super arm. While one could view our problem as an instance of combinatorial multi-armed bandits, our goal is not to identify the optimal super arm but the optimal base arm.

In learning under algorithmic triage, a classifier predicts the ground truth label of a given fraction of the samples and leaves the remaining ones to a human expert, as instructed by a triage policy [12, 13, 30, 32]. In contrast, in our work, for each sample, a classifier is used to build a set of label predictions and the human expert needs to predict a label value from the set.

2 Decision Support Systems based on Prediction Sets

Given a multiclass classification task where, for each sample, a human expert needs to predict a label $y \in \mathcal{Y} = \{1, \dots, L\}$, with $y \sim P(Y \mid X)$, with a feature vector $x \in \mathcal{X}$, with $x \sim P(X)$, the decision support system $\mathcal{C}: \mathcal{X} \to 2^{\mathcal{Y}}$ helps the expert by automatically narrowing down the set of potential label values to a subset of them $\mathcal{C}(x) \subseteq \mathcal{Y}$, which we refer to as a prediction set, using a set-valued predictor [11]. Here, for reasons that will become apparent later, we focus on a strict implementation of the system that, for any $x \in \mathcal{X}$, forcefully asks the expert's prediction $\hat{y} \in \mathcal{Y}$, with $\hat{y} \sim P(\hat{Y}_{\mathcal{C}} \mid X, \mathcal{C}(X))$, to belong to the prediction set $\mathcal{C}(x)$. More formally, this is equivalent to assuming that $P(\hat{Y}_{\mathcal{C}} = \hat{y} \mid X = x, \mathcal{C}(x)) = 0$ for all $\hat{y} \notin \mathcal{C}(x)$. Refer to Figure 1 for an illustration of the decision support system \mathcal{C} .

Then, the goal is to find the optimal decision support system C^* that maximizes the average accuracy of the expert's predictions, *i.e.*,

$$\mathcal{C}^* = \operatorname*{argmax}_{\mathcal{C}} \, \mathbb{E}_{X,Y,\hat{Y}_{\mathcal{C}}}[\mathbb{I}\{\hat{Y}_{\mathcal{C}} = Y\}],$$

where $X \sim P(X)$, $Y \sim P(Y \mid X)$ and $\hat{Y}_{\mathcal{C}} \sim P(\hat{Y}_{\mathcal{C}} \mid X, \mathcal{C}(X))$. However, to solve the above maximization problem, we need to first specify the class of set-valued predictors we aim to maximize average accuracy upon. Here, we favor conformal predictors [1, 50] over alternatives for two key reasons. First, they provide prediction sets with a nested structure that, together with the counterfactual monotonicity assumption, will allow us to find the optimal conformal predictor that maximizes the average accuracy of the expert's predictions very efficiently. Second, they allow for a precise control of the trade-off between how frequently the expert is misled by the system and the difficulty of the classification task she needs to solve, as we discuss next.

Given a user-specified parameter $\alpha \in [0,1]$, a conformal predictor uses a pre-trained classifier $\hat{f}(x) \in [0,1]^L$ and a calibration set $\mathcal{D}_{cal} = \{(x_i, y_i)\}_{i=1}^m$, where $(x_i, y_i) \sim P(X)P(Y \mid X)$, to construct the prediction sets

³Babbar et al. [3] reduce the size of the prediction sets constructed using conformal prediction by deferring some samples to human experts during calibration and testing. However, since such an optimization can be applied both to the strict and the lenient implementation of our system, and we do not find any reason why it would change the conclusions of our human subject study, for simplicity, we decided not to apply it.

$$\mathcal{C}_{\alpha}(X)$$
 as follows:⁴

$$C_{\alpha}(X) = \{ y \mid s(X, y) \le \hat{q}_{\alpha} \}, \tag{1}$$

where $s(x_i, y_i) = 1 - \hat{f}_{y_i}(x_i)$ is called the conformal score⁵, $\hat{f}_{y_i}(x_i)$ is the output of the classifier (e.g., the softmax score) for feature vector x_i and label value y_i , and \hat{q}_{α} is the $\frac{\lceil (m+1)(1-\alpha) \rceil}{m}$ empirical quantile of the conformal scores $s(x_1, y_1), \ldots, s(x_m, y_m)$. Here, note that, for any sample with feature vector x, the prediction sets are nested with respect to the parameter α , i.e., $\mathcal{C}_{\alpha}(x) \subseteq \mathcal{C}_{\alpha'}(x)$ for any $\alpha > \alpha'$. Moreover, the conformal predictor enjoys probably approximately correct (PAC) coverage guarantees, i.e., given tolerance values $\delta, \epsilon \in (0,1)$, we can compute the minimum size m of the calibration set \mathcal{D}_{cal} such that, with probability $1-\delta$, it holds that [49]

$$1 - \alpha - \epsilon \le \mathbb{P}[Y \in \mathcal{C}_{\alpha}(X) \,|\, \mathcal{D}_{\mathrm{cal}}] \le 1 - \alpha + \epsilon,$$

where $(1 - \alpha)$ is called the (user-specified) coverage probability.⁶ Then, we can conclude that, with high probability, for a fraction $(1 - \alpha)$ of the samples, $\mathcal{C}_{\alpha}(x)$ contains the ground truth label and thus cannot mislead the expert—if the expert would succeed at predicting the ground truth label y of a sample with feature vector x on her own, she could still succeed using \mathcal{C}_{α} because $\mathcal{C}_{\alpha}(x)$ contains the ground truth label. On the flip side, for a fraction α of the samples, we know that, if the expert uses \mathcal{C}_{α} , she will fail at predicting the ground truth label.⁷ Further, we know that the smaller (larger) the value of α , the larger (smaller) the size of $\mathcal{C}_{\alpha}(x)$, and thus the higher (lower) the difficulty of the classification task the expert must solve [6, 7, 53].

The important point above is that, since α is a parameter we choose, we can precisely control the trade-off between how frequently the system misleads the expert and the difficulty of the classification tasks the expert needs to solve. Finally, note that, if we do not forcefully ask the expert to predict a label value from the prediction set, we would not be able to have this level of control and good performance would depend on the expert developing a good sense on when to predict a label from the prediction set.

3 Prediction Sets through a Causal Lens

In this section, we start by characterizing how human experts make predictions using a decision support system via a structural causal model (SCM) [34], which we denote as \mathcal{M} . Our SCM \mathcal{M} is defined by the following assignments:

$$C_{\mathcal{A}}(X) = f_{\mathcal{C}}(X, \mathcal{A}), \quad \hat{Y}_{\mathcal{C}_{\mathcal{A}}} = f_{\hat{Y}}(U, V, \mathcal{C}_{\mathcal{A}}(X)), \quad X = f_{X}(V) \quad \text{and} \quad Y = f_{Y}(V)$$
 (2)

where A, U and V are independent exogenous random variables and $f_{\mathcal{C}}$, $f_{\hat{Y}}$, f_X and f_Y are given functions. The exogenous variables A, U and V characterize the (user-specified) coverage probability, the expert's individual characteristics, and the data generating process for the feature vectors X and ground truth labels Y, respectively. The function $f_{\mathcal{C}}$ is a set-function directly defined by the conformal predictor, i.e., $f_{\mathcal{C}}(X=x,A=\alpha)=\mathcal{C}_{\alpha}(x)$, where the calibration set $\mathcal{D}_{\mathrm{cal}}$ is given and thus it does not appear explicitly as an independent variable. Further, as argued elsewhere [34], we can always find a distribution for the exogenous variables U and V and functions f_X , f_Y and $f_{\hat{Y}}$ such that the observational distributions P(X), P(Y|X) and $P(\hat{Y}_{\mathcal{C}_{\alpha}} | X, \mathcal{C}_{\alpha}(X))$ of interest, defined in the previous section, are given by the distribution $P^{\mathcal{M}}$ entailed by the SCM \mathcal{M} , i.e., $P(X=x) = P^{\mathcal{M}}(X=x)$, $P(Y=y | X=x) = P^{\mathcal{M}}(Y=y | X=x)$ and

$$P(\hat{Y}_{\mathcal{C}_{\alpha}} = \hat{y} \mid X = x, \mathcal{C}_{\alpha}(X) = \mathcal{C}_{\alpha}(x)) = P^{\mathcal{M}; \operatorname{do}(\mathcal{C}_{\mathbf{A}}(X) = \mathcal{C}_{\alpha}(x))}(\hat{Y}_{\mathcal{C}_{\mathbf{A}}} = \hat{y} \mid X = x),$$

⁴The assumption that $\hat{f}(x) \in [0,1]^L$ is without loss of generality. Here, the higher the score $\hat{f}_y(x)$, the more the classifier believes the ground truth label Y = y.

⁵In general, the conformal score s(x,y) can be any function of x and y measuring the *similarity* between samples. Here, we choose $s(x,y) = 1 - \hat{f}_u(x)$ following Sadinle et al. [38].

⁶Most of the literature on conformal prediction focuses on marginal coverage rather than PAC coverage. However, since we will optimize the performance of our system with respect to α , we cannot afford marginal coverage guarantees, as discussed in Straitouri et al. [44].

⁷There may be some feature vectors x for which, in principle, a conformal predictor may return an empty prediction set $C_{\alpha}(x)$. However, during deployment, one can trivially conclude that they will not contain the ground truth label. Hence, in those cases, C_{α} may allow the expert to choose from \mathcal{Y} (or any other subset of labels).

where $do(\mathcal{C}_A(X) = \mathcal{C}_\alpha(x))$ denotes a (hard) intervention in which the first assignment in Eq. 2 is replaced by the value $\mathcal{C}_\alpha(x)$. Here, note that we model the stochasticity in both features X and labels Y through the exogenous random variable V, instead of considering $X = f_X(V)$ and $Y = f_Y(X)$, to allow for both causal and anticausal features X [39]. In what follows, we will use the above SCM \mathcal{M} to formally reason about the predictions $\hat{Y}_{\mathcal{C}_\alpha}$ made by a human expert under different support systems \mathcal{C}_α and then introduce two natural monotonicity assumptions from first principles.

Given a sample with feature vector x, we can first conclude that, since the expert's predictions only depend on the (user-specified) coverage probability $(1 - \alpha)$ through the prediction set $\mathcal{C}_{\alpha}(x)$, it must hold that, for any pair of decision support systems \mathcal{C}_{α} and $\mathcal{C}_{\alpha'}$ such that $\mathcal{C}_{\alpha}(x) = \mathcal{C}_{\alpha'}(x)$, if we observe that the expert has predicted $\hat{Y}_{\mathcal{C}_{\alpha}} = \hat{y}$ using \mathcal{C}_{α} , we can be certain that she would have predicted $\hat{Y}_{\mathcal{C}_{\alpha'}} = \hat{y}$ had she used $\mathcal{C}_{\alpha'}$ while holding "everything else fixed" [34]. Next, motivated by prior empirical studies in the psychology and marketing literature [10, 19, 22, 40], which suggest that increasing the number of alternatives in a decision making task increases its difficulty, we hypothesize and later on empirically verify (refer to Figure 6 in Appendix C) that the following interventional monotonicity assumption holds:

Assumption 1 (Interventional monotonicity) The experts' predictions satisfy interventional monotonicity if and only if, for any $x \in \mathcal{X}$ and any \mathcal{C}_{α} and $\mathcal{C}_{\alpha'}$ such that $Y \in \mathcal{C}_{\alpha}(x) \subseteq \mathcal{C}_{\alpha'}(x)$, it holds that

$$P^{\mathcal{M}; do(\mathcal{C}_{\mathcal{A}}(X) = \mathcal{C}_{\alpha}(x))}(\hat{Y}_{\mathcal{C}_{\mathcal{A}}} = Y \mid X = x) \ge P^{\mathcal{M}; do(\mathcal{C}_{\mathcal{A}}(X) = \mathcal{C}_{\alpha'}(x))}(\hat{Y}_{\mathcal{C}_{\mathcal{A}}} = Y \mid X = x), \tag{3}$$

where the probability is over the uncertainty on the expert's individual characteristics and the data generating process.

Moreover, we further hypothesize that the following natural counterfactual monotonicity assumption, which is a sufficient condition for interventional monotonicity, may also hold:

Assumption 2 (Counterfactual monotonicity) The experts' predictions satisfy counterfactual monotonicity if and only if, for any $x \in \mathcal{X}$ and any \mathcal{C}_{α} and $\mathcal{C}_{\alpha'}$ such that $Y \in \mathcal{C}_{\alpha}(x) \subseteq \mathcal{C}_{\alpha'}(x)$, it holds that $\mathbb{I}\{f_{\hat{Y}}(u, v, \mathcal{C}_{\alpha}(x)) = Y\} \geq \mathbb{I}\{f_{\hat{Y}}(u, v, \mathcal{C}_{\alpha'}(x)) = Y\}$ for any $u \sim P^{\mathcal{M}}(U)$ and $v \sim P^{\mathcal{M}}(V \mid X = x)$.

The above assumption directly implies that, for any sample with feature vector x and any \mathcal{C}_{α} and $\mathcal{C}_{\alpha'}$ such that $Y \in \mathcal{C}_{\alpha}(x) \subseteq \mathcal{C}_{\alpha'}(x)$, if we observe that an expert has succeeded at predicting the ground truth label Y using $\mathcal{C}_{\alpha'}$, she would have also succeeded had she used \mathcal{C}_{α} and, conversely, if she has failed at predicting Y using \mathcal{C}_{α} , she would have also failed had she used $\mathcal{C}_{\alpha'}$, while holding "everything else fixed". In other words, under the counterfactual monotonicity assumption, the counterfactual dynamics of the expert under certain alternative prediction sets are identifiable and purely deterministic. In what follows, we will leverage this assumption to develop very efficient online algorithms to find the optimal conformal predictor among those using a given calibration set \mathcal{D}_{cal} , i.e., $\alpha^* = \operatorname{argmax}_{\alpha} \mathbb{E}_{X,Y,\hat{Y}_{\mathcal{C}_{\alpha}}}[\mathbb{I}\{\hat{Y}_{\mathcal{C}_{\alpha}} = Y\}]$.

Remarks. Since the counterfactual monotonicity assumption lies within level three in the "ladder of causation" [34], we cannot validate it using observational nor interventional experiments. However, the good practical performance of our online algorithms in our human subject study, shown in Figures 2 and 3, suggests that it may hold in the context of the prediction task we have considered. Moreover, in Appendix D, we carry out an additional sensitivity analysis, which shows that the performance of our algorithms degrades gracefully with respect to the amount of violations of the counterfactual monotonicity assumption.

4 Finding the Optimal Conformal Predictor using Counterfactual Prediction Sets

Given a fixed calibration set $\mathcal{D}_{cal} = \{(x_i, y_i)\}_{i=1}^m$, there exist only m different conformal predictors. This is because the empirical quantile \hat{q}_{α} , which the subsets $\mathcal{C}_{\alpha}(x_i)$ depend on, can only take m different values [44]. As a result, to find the optimal conformal predictor, we just need to solve the following maximization problem:

$$\alpha^* = \underset{\alpha \in \mathcal{A}}{\operatorname{argmax}} \ \mathbb{E}_{X,Y,\hat{Y}_{\mathcal{C}_{\alpha}}} \left[\mathbb{I}\{\hat{Y}_{\mathcal{C}_{\alpha}} = Y\} \right], \tag{4}$$

where $A = \{\alpha_i\}_{i \in [m]}$, with $\alpha_i = 1 - i/(m+1)$ and $[m] = \{1, 2, \dots, m\}$. However, since we do not know the causal mechanism experts use to make predictions over prediction sets, we need to trade-off exploitation, i.e., maximizing the expected accuracy, and exploration, i.e., learning about the accuracy achieved by the experts under each conformal predictor. To this end, we look at the problem from the perspective of multi-armed bandits [42].

In our problem, each arm corresponds to a different parameter value α and, at each round t, a (potentially different) human expert receives a sample with feature vector x_t , picks a label value \hat{y}_t from the prediction set $C_{\alpha_t}(x_t)$ provided by the conformal predictor with $\alpha_t \in \mathcal{A}$, and obtains a reward $\mathbb{I}\{\hat{y}_t = y_t\} \in \{0, 1\}$. Here, we observe x_t at the beginning of each round and y_t and $\mathbb{I}\{\hat{y}_t = y_t\}$ at the end of each round. Then, the goal is to find a sequence of parameter values $\{\alpha_t\}_{t=1}^T$ with desirable properties in terms of total regret R(T), which is given by:

$$R(T) = T \cdot \mathbb{E}_{X,Y,\hat{Y}_{\mathcal{C}_{\alpha^*}}} \left[\mathbb{I}\{\hat{Y}_{\mathcal{C}_{\alpha^*}} = Y\} \right] - \sum_{t=1}^{T} \mathbb{E}_{X,Y,\hat{Y}_{\mathcal{C}_{\alpha_t}}} \left[\mathbb{I}\{\hat{Y}_{\mathcal{C}_{\alpha_t}} = Y\} \right], \tag{5}$$

where α^* is the optimal parameter value, as defined in Eq. 4. At this point, one could think of resorting to any of the well-known algorithms from the literature on stochastic multi-armed bandits [42], such as UCB1 or successive elimination, to decide which arm to pull, i.e., which α_t to use, at each round t. These algorithms would achieve an expected regret $\mathbb{E}[R(t)] \leq O(\sqrt{mt \log T})$ for any $t \leq T$, where the expectation is over the randomness in the execution of the algorithms. However, in our problem setting, we can do much better than that—in what follows, we will design an algorithm based on successive elimination that achieves an expected regret $\mathbb{E}[R(t)] \leq O(\sqrt{t \log m \log T})$ for any $t \leq T$.

The successive elimination algorithm keeps a set $\mathcal{A}_{\text{active}}$ of active arms α , which initially sets to $\mathcal{A}_{\text{active}} = \mathcal{A}$. Then, it pulls a different arm $\alpha \in \mathcal{A}_{active}$, without repetition, until it has pulled all arms in \mathcal{A}_{active} . Assume it has pulled all arms at round t. Then, it computes an upper and a lower confidence bound on the average reward associated to each arm α , $UCB_t(\alpha) = \hat{\mu}_t(\alpha) + \epsilon_t(\alpha)$ and $LCB_t(\alpha) = \hat{\mu}_t(\alpha) - \epsilon_t(\alpha)$, where

$$\hat{\mu}_t(\alpha) = \frac{\sum_{t' \le t} \mathbb{I}\{\hat{y}_{t'} = y_{t'} \land \alpha_{t'} = \alpha\}}{\sum_{t' \le t} \mathbb{I}\{\alpha_{t'} = \alpha\}} \quad \text{and} \quad \epsilon_t(\alpha) = \sqrt{\frac{2 \log T}{\sum_{t' \le t} \mathbb{I}\{\alpha_{t'} = \alpha\}}},$$

and deactivates any arm $\alpha \in \mathcal{A}_{active}$ for which there exists $\alpha' \in \mathcal{A}_{active}$ such that $UCB_t(\alpha) < LCB_t(\alpha')$. Then, it repeats the same procedure until the maximum number of rounds T is reached or until $|\mathcal{A}_{\text{active}}| = 1$.

The rate at which successive elimination deactivates arms and, in turn, the expected regret, is essentially limited by the fact that, to update $\hat{\mu}_t(\alpha)$ and $\epsilon_t(\alpha)$ for every arm $\alpha \in \mathcal{A}_{active}$, it needs to pull O(m) arms. However, in our problem setting, there exists an efficient strategy to update $\hat{\mu}_t(\alpha)$ and $\epsilon_t(\alpha)$ by pulling just $O(\log m)$ arms.

In the first round, our algorithm pulls the arm whose corresponding parameter value $\tilde{\alpha}$ is the median⁸ of all values in A_{active} . We distinguish two cases. First, assume that the expert has failed at predicting the ground truth label y_1 using $\mathcal{C}_{\tilde{\alpha}}$, i.e., $\mathbb{I}\{\hat{y}_1 = y_1\} = 0$. If $y_1 \notin C_{\tilde{\alpha}}(x_1)$, we know that she would have also failed had she used any $C_{\alpha'}$ such that $\alpha' > \tilde{\alpha}$ since $C_{\alpha'}(x) \subseteq C_{\tilde{\alpha}}(x)$. If $y_1 \in C_{\tilde{\alpha}}(x_1)$, we know that she would have also failed had she used any $C_{\alpha'}$ such that $\alpha' < \tilde{\alpha}$ due to the counterfactual monotonicity assumption. Second, assume that the expert has succeeded at predicting y_1 using $C_{\tilde{\alpha}}$, i.e., $\mathbb{I}\{\hat{y}_1 = y_1\} = 1$. Then, for any $\alpha' > \tilde{\alpha}$, we know that, if $y_1 \in \mathcal{C}_{\alpha'}(x_1)$, the same expert would have also succeeded had she used $\mathcal{C}_{\alpha'}$ due to the counterfactual monotonicity assumption and, if $y_1 \notin \mathcal{C}_{\alpha'}(x_1)$, the expert would have trivially failed had she used $\mathcal{C}_{\alpha'}$. In both cases, the algorithm observes the reward for one arm and counterfactually infers the reward for at least one $half^9$ of the arms in \mathcal{A}_{active} . In the next $O(\log m)$ rounds, it repeats the same reasoning, it pulls the arm whose parameter value is the median of the remaining (at most) half of the arms whose reward has not yet observed or counterfactually inferred, until it has observed or counterfactually

 $^{^8\}text{The }\frac{m}{2}\text{-th largest value if }m$ is even or the $\frac{m+1}{2}\text{-th largest value if }m$ is odd. $^9\text{One }half$ is $\frac{m}{2}$ or $\frac{m}{2}-1$ values if m is even and $\frac{m-1}{2}$ values if m is odd.

Algorithm 1 Counterfactual Successive Elimination

```
Input: A, T, \mathcal{D}_{opt}
\mathcal{A}_{\mathrm{active}} \leftarrow \mathcal{A}
t \leftarrow 0, \, \gamma \leftarrow 0, \, \nu \leftarrow 0
while t < T \lor |\mathcal{A}_{active}| > 1 do
     \mathcal{A}_{\mathrm{unexplored}} \leftarrow \mathcal{A}_{\mathrm{active}}
     while \mathcal{A}_{\text{unexplored}} \neq \emptyset \land t < T \mathbf{do}
          \tilde{\alpha} \leftarrow \text{MEDIAN}(\mathcal{A}_{\text{unexplored}})
          (x_t, y_t) \sim \mathcal{D}_{\text{opt}}
         Deploy C_{\tilde{\alpha}}(x_t) and observe \mathbb{I}\{\hat{y}_t = y_t\} and y_t
         \mathcal{A}_{\text{unexplored}}, \gamma, \nu \leftarrow \text{UPDATE}(\mathcal{A}_{\text{unexplored}}, \gamma, \nu, \tilde{\alpha}, x_t, y_t, \hat{y}_t) \text{ {Call Algorithm 2}}
     end while
     for \alpha \in \mathcal{A}_{active} do
         \mu(\alpha) = \gamma(\alpha)/\nu(\alpha)
         \epsilon(\alpha) = \sqrt{2 \log T / \nu(\alpha)}
     end for
     for \alpha \in \mathcal{A}_{active} do
         if \exists \alpha' \in \mathcal{A}_{active} : \mu(\alpha) + \epsilon(\alpha) < \mu(\alpha') - \epsilon(\alpha') then {Apply deactivation rule}
               \mathcal{A}_{\text{active}} \leftarrow \mathcal{A}_{\text{active}} \setminus \{\alpha\}
          end if
     end for
end while
```

inferred the reward of all arms at least once. Then, it computes

$$\hat{\mu}_t(\alpha) = \frac{\sum_{t' \le t} \gamma_{t'}(\alpha)}{\sum_{t' \le t} \nu_{t'}(\alpha)} \quad \text{and} \quad \epsilon_t(\alpha) = \sqrt{\frac{2 \log T}{\sum_{t' \le t} \nu_{t'}(\alpha)}},$$

where $\gamma_{t'}(\alpha) = \mathbb{I}\{\hat{y}_{t'} = y_{t'} \land \alpha_{t'} \leq \alpha \land y_{t'} \in \mathcal{C}_{\alpha}(x_{t'})\}$ and

$$\nu_{t'}(\alpha) = \gamma_{t'}(\alpha) + \mathbb{I}\{\hat{y}_{t'} \neq y_{t'} \land \alpha_{t'} \geq \alpha \land y_{t'} \in \mathcal{C}_{\alpha_{t'}}(x_{t'})\} + \mathbb{I}\{y_{t'} \notin \mathcal{C}_{\alpha}(x_{t'})\}$$

and, similarly as standard successive elimination, it deactivates any arm $\alpha \in \mathcal{A}_{active}$ for which there exists $\alpha' \in \mathcal{A}_{active}$ such that $UCB_t(\alpha) < LCB_t(\alpha')$ and repeats the entire procedure until T is reached or until $|\mathcal{A}_{active}| = 1$. Algorithm 1 summarizes the overall algorithm, which we refer to as counterfactual successive elimination (Counterfactual SE), and Theorem 1 below formalizes its regret guarantees (proven in Appendix A):

Theorem 1 Given a calibration set $\mathcal{D}_{cal} = \{(x_i, y_i)\}_{i=1}^m$ and a maximum number of rounds $T \geq \sqrt{m}$, Counterfactual SE is guaranteed to achieve expected regret $\mathbb{E}[R(t)] \leq O\left(\sqrt{t \log m \log T}\right)$ for any $t \leq T$.

Interestingly, one can use counterfactual rewards to improve other well-known bandit algorithms, not only successive elimination. For example, to use counterfactual rewards in UCB1, at each time step t, one pulls the arm $\alpha_t = \operatorname{argmax}_{\alpha \in \mathcal{A}} \operatorname{UCB}_t(\alpha)$ and counterfactually infers the rewards for any $\alpha > \alpha_t$ or $\alpha < \alpha_t$, similarly as Counterfactual SE does for $\tilde{\alpha}$. In section 5, we evaluate the benefits of using counterfactual rewards both in successive elimination and in UCB1. Remarkably, our experimental results demonstrate that counterfactual UCB1, *i.e.*, UCB1 using counterfactual rewards, achieves lower expected regret than Counterfactual SE. Motivated by this empirical finding, it would be very interesting, but challenging, to derive formal regret guarantees for counterfactual UCB1 in future work. One of the main technical obstacles one would need to solve is that, in counterfactual UCB1, the number of counterfactually inferred rewards at each time step is unknown, whereas in Counterfactual SE, which at each time step counterfactually infers at least one half of the unobserved arms in $\mathcal{A}_{\text{active}}$.

Remarks. Counterfactual SE assumes that, every time an expert predicts a sample, the ground truth label y is (eventually) observed. However, there may be scenarios in which the ground truth labels are only observed

Algorithm 2 It updates $A_{\text{unexplored}}$, γ and ν

```
Input: \mathcal{A}_{\text{unexplored}}, \gamma, \nu, \tilde{\alpha}, x, y, \hat{y}
\alpha^{\dagger} \leftarrow \inf\{\alpha : y \notin \mathcal{C}_{\alpha}(x)\}
for \alpha' \in \mathcal{A}_{unexplored} : \alpha' \geq \alpha^{\dagger} do
     \nu(\alpha') \leftarrow \nu(\alpha') + 1
end for
if \mathbb{I}\{\hat{y}=y\}=0 then
     if y \in \mathcal{C}_{\tilde{\alpha}}(x) then
          for \alpha' \in \mathcal{A}_{unexplored} : \alpha' \leq \tilde{\alpha} do
                \nu(\alpha') \leftarrow \nu(\alpha') + 1
          end for
          \mathcal{A}_{\text{unexplored}} \leftarrow \mathcal{A}_{\text{unexplored}} \setminus \{\alpha' : \alpha' \leq \tilde{\alpha}\}
     end if
else
     for \alpha' \in \mathcal{A}_{unexplored} : \tilde{\alpha} \leq \alpha' < \alpha^{\dagger} do
          \nu(\alpha') \leftarrow \nu(\alpha') + 1
          \gamma(\alpha') \leftarrow \gamma(\alpha') + 1
     end for
     \mathcal{A}_{\mathrm{unexplored}} \leftarrow \mathcal{A}_{\mathrm{unexplored}} \setminus \{\alpha' : \alpha' \geq \tilde{\alpha}\}
end if
return \mathcal{A}_{\text{unexplored}}, \gamma, \nu
```

during the design phase of the decision support system, but not during deployment. In those cases, it may be more meaningful to look at the problem from the perspective of best-arm identification and derive theoretical guarantees regarding the probability that Counterfactual SE chooses the best arm [42], which is left as future work. In this context, it is worth noting that SE and UCB1 offer desirable theoretical guarantees for best-arm identification [2, 17].

5 Evaluation via Human Subject Study

In this section, we conduct a large-scale human subject study and show that: a) human experts are more likely to succeed at predicting the ground truth label under smaller prediction sets, providing strong evidence that the interventional monotonicity assumption (Assumption 1) holds; b) counterfactual successive elimination and counterfactual UCB1 achieve a significant improvement in expected regret in comparison with their vanilla implementations; c) a strict implementation of our decision support system, which adaptively limits experts' level of agency, offers greater performance than a lenient implementation, which allows experts to always exercise their own agency.¹⁰

Human subject study setup. We gathered 194,407 label predictions from 2,751 human participants for 1,200 unique images from the ImageNet16H dataset [43] using Prolific. Our experimental protocol received approval from the Institutional Review Board (IRB) at the University of Saarland, each participant was rewarded with 9£ per hour pro-rated, following Prolific's payment principles, and consented to participate by filling a consent form that included a detailed description of the study processes, and the collected data did not include any personally identifiable information. Each image in the ImageNet16H dataset belongs to one of 16 different categories (e.g., animals, vehicles as well as every day objects), which serve as labels. In our study, we used always the same classifier, namely the pre-trained VGG-19 [41] after 10 epochs of fine-tuning as provided by Steyvers et al. [43] and a fixed calibration set of 120 images, picked at random. The average accuracy of the classifier (over the images not in the calibration set) is 0.848. For each image, we first computed all possible prediction sets that any conformal predictor using the above classifier and calibration set could construct. Then, we created 715 questionnaires, each with a set of images and, for each

¹⁰All experiments ran on a Mac OS machine with an M1 processor and 16GB memory.

¹¹The model and the dataset ImageNet16H are publicly available at https://osf.io/2ntrf/.

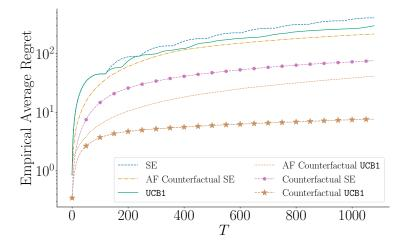


Figure 2: Empirical average regret achieved by six different bandit algorithms across 30 different realizations. The standard error is not visible as it is always below 0.2.

image, a multiple choice question using a prediction set. Under the strict implementation of our system, the multiple choice options included only the label values of the corresponding prediction set and, under the lenient implementation, they additionally included an option "Other", which allowed participants to pick a label value outside the prediction set. Under both implementations, the questionnaires covered all possible pairs of images and prediction sets. We provide additional information about the ImageNet16H dataset, further implementation details as well as screenshots of the questionnaires and the consent form in Appendix B. In what follows, if not said otherwise, the results refer to the strict implementation of our system.

Expert success probability vs. prediction set size. As discussed previously, we cannot directly verify the counterfactual monotonicity assumption using an interventional study because it is a counterfactual property. However, we can verify interventional monotonicity, a necessary condition for counterfactual monotonicity to hold—whether, on average, experts are more likely to succeed at predicting the ground truth label using smaller prediction sets. To this end, we stratify the images in the dataset with respect to their difficulty into groups and, for each group, we estimate the success probability per prediction set size averaged across all experts and across experts with the same level of competence. We consider groups of images, rather than single images, because we have too few expert predictions to derive reliable estimates of the success probability per image. Refer to Appendix B for more details on how we stratify images and experts. Figure 6 in Appendix C shows that, as long as the images are not too easy, the experts are more accurate under smaller prediction sets—the interventional monotonicity assumption holds.

Regret analysis. In addition to validating the formal regret guarantees (Theorem 1) of counterfactual successive elimination (Counterfactual SE), here, we aim to evaluate the competitive advantage that counterfactual rewards bring to several bandit algorithms in terms of expected regret. To this end, we estimate the expected regret over a horizon of 1,080 time steps over 30 different realizations of the following algorithms: 13 a) vanilla successive elimination (SE), b) vanilla UCB1, c) counterfactual successive elimination (Counterfactual SE), d) counterfactual UCB1, e) assumption-free counterfactual successive elimination (AF Counterfactual SE), and f) assumption-free counterfactual UCB1 (AF Counterfactual UCB1). The last two algorithms do not use the counterfactual monotonicity assumption but, for any sample (x, y) and $\alpha \in \mathcal{A}$, they counterfactually infer that, for any $\alpha' \in \mathcal{A}$ such that $\alpha' \neq \alpha$ and $y \notin \mathcal{C}_{\alpha'}(x)$, the expert would have failed to predict the

¹²The computation of the expected regret requires knowledge of α^* . However, since we gathered expert predictions for each possible prediction set that any conformal predictor using the calibration set may construct, we could estimate the empirical success probability under each of them and find α^* by enumeration.

 $^{^{13}}$ Given that we have expert predictions using all possible prediction sets for 1,080 images, not including the 120 images in the calibration set, we can run any bandit algorithm *faithfully* for 1,080 time steps.

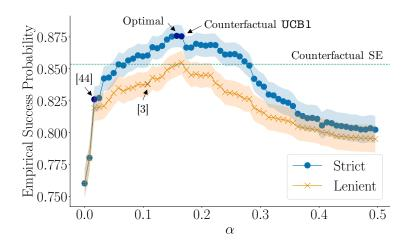


Figure 3: Empirical success probability achieved by all experts across all images using the strict and lenient implementation of our system \mathcal{C}_{α} with different α values. For the strict implementation, we annotate the optimal α value, the α values found by the algorithms by [44] and by counterfactual UCB1, as well as the average success probability achieved by the set of α values that remain active after running counterfactual SE. For the lenient implementation, we annotate the α value used by [3]. The average accuracy of the classifier used by both the strict and the lenient implementation of our system is 0.848 and the empirical success probability achieved by the experts on their own is 0.760. The shaded areas correspond to a 95% confidence interval.

ground truth label had she used $C_{\alpha'}$ and, for any $\alpha' \in A$ such that $C_{\alpha'}(x) = C_{\alpha}(x)$, the expert would have predicted the same label had she used $C_{\alpha'}$. Figure 2 summarizes the results, which show that counterfactual rewards provide a clear competitive advantage with respect to their vanilla counterparts and, by using the counterfactual monotonicity assumption, Counterfactual SE and Counterfactual UCB1 are clear winners, suggesting that the assumption may (approximately) hold.

Strict vs. lenient implementation of our system. One of the key motivations to forcefully ask experts to predict label values from the prediction sets provided by conformal prediction is to be able to trade-off how frequently the system misleads experts and the difficulty of the task the expert needs to solve [44]. However, one could argue that a more lenient system, which allows experts to predict label values from outside the prediction sets as suggested by [3], may offer greater performance since, in principle, it does not forcefully mislead an expert whenever the prediction set does not contain the ground truth label. Here, we provide empirical evidence that suggests that this is not the case. Figure 3 demonstrates that a strict implementation of our system consistently offers greater performance than a lenient implementation across the full spectrum of competitive α values, where we allow experts to predict any label value from $\mathcal Y$ whenever a prediction set is empty under both the strict and the lenient implementation of our system. In Appendix E, we further investigate why the strict implementation is superior. Figure 3 also demonstrates that counterfactual UCB1 and counterfactual SE offer a significant advantage over the algorithm proposed by [44].

6 Discussion and Limitations

In this section, we discuss several assumptions and limitations of our work, pointing out interesting avenues for future research.

Data. We have assumed that the data samples and the expert predictions are drawn i.i.d. from a fixed distribution and the calibration set contains samples with noiseless ground truth labels. In future work, it would be very interesting to lift these assumptions. Regarding distribution shift, a good starting point may be the rapidly expanding literature on conformal prediction under distribution shift [18, 35, 47]; regarding

¹⁴We have excluded values of $\alpha > 0.5$ to improve visibility, however, we include the full figure in Appendix E.

label noise, the recent work by [16], which has found that conformal prediction is robust to label noise; and, regarding label ambiguity, the very recent work by [45].

Further, while the good empirical performance of both counterfactual SE and counterfactual UCB1 in our human subject study suggest that the counterfactual monotonicity assumption may hold in the context of the classification task we have considered in the study, it would be important to investigate to what extent it holds in other classification tasks. That said, we find it reassuring that the performance of counterfactual SE and counterfactual UCB1 degrade gracefully with respect to the amount of violations of the counterfactual monotonicity assumption, as shown in Appendix D.

Methodology. We have adapted two well-known bandit algorithms—successive elimination and UCB1—so that they benefit from counterfactual rewards and, for successive elimination, we have theoretically shown that counterfactual rewards offer an exponential improvement in terms of regret. It would be very interesting to adapt other well-known bandit algorithms, including Bayesian bandits algorithms such as Thomson's sampling, so that they also benefit from counterfactual rewards. Moreover, we have focused on maximizing the average accuracy of the expert's predictions. However, whenever the expert's predictions are consequential to individuals, it would be important to extend our methodology to account for fairness considerations.

Decision making task. We have focused on designing decision support systems for multiclass classification tasks. It would be very interesting to extend our approach and our notion of counterfactual monotonocity to other classification tasks. To this end, a good starting point may be the framework of risk controlling prediction sets (RCPS) by [5], which generalizes conformal prediction and does allow for a variety of classification tasks, including multilabel classification. Further, it would also be very interesting to investigate to what extend our ideas are useful in other types of decision tasks (e.g., reinforcement learning) and decision support systems (e.g., LLMs).

Human subject study. Our large-scale human subject study provides encouraging results and suggests our decision support system may be practical. However, it comprises only one classification task on a single benchmark dataset of natural images and one may question its generalizability. It would be important to conduct additional human subject studies in other real-world domains with domain experts (e.g., medical doctors). However, it is worth highlighting that conducting such studies at scale would entail significant financial costs—the total cost of our human subject study, which did not rely on domain experts, was $7,150 \pounds$.

7 Conclusions

We have looked at the development of decision support systems based on prediction sets for multiclass classification tasks from the perspective of online learning and counterfactual inference. This perspective has allowed us to design a methodology that does not require, nor assumes, a stylized human expert model, and has modest computational and data requirements. In doing so, we have identified two natural monotonicity assumptions which may be of independent interest. Further, we have conducted a human subject study, which demonstrates that our methodology is superior to the state of the art and adaptively limiting experts' level of agency may lead to greater performance.

Broader Impact

Our work has focused on maximizing the average accuracy achieved by a human expert using a decision support system based on conformal prediction. However, as discussed in Section 6, whenever the expert's predictions are consequential to individuals—and as a result the society—, it would be important to extend our methodology to account for fairness considerations. Within Section 6, we have also discussed other assumptions and limitations of our work, which may influence its impact in practice.

Acknowledgements

Gomez-Rodriguez acknowledges support from the European Research Council (ERC) under the European Union's Horizon 2020 research and innovation programme (grant agreement No. 945719).

References

- [1] Angelopoulos, A. N. and Bates, S. (2021). A gentle introduction to conformal prediction and distributionfree uncertainty quantification. arXiv preprint arXiv:2107.07511.
- [2] Audibert, J.-Y., Bubeck, S., and Munos, R. (2010). Best arm identification in multi-armed bandits. In *COLT*, pages 41–53.
- [3] Babbar, V., Bhatt, U., and Weller, A. (2022). On the utility of prediction sets in human-ai teams. In *Proceedings of the Thirty-First International Joint Conference on Artificial Intelligence*.
- [4] Bansal, G., Nushi, B., Kamar, E., Lasecki, W. S., Weld, D. S., and Horvitz, E. (2019). Beyond accuracy: The role of mental models in human-ai team performance. In *Proceedings of the AAAI Conference on Human Computation and Crowdsourcing*.
- [5] Bates, S., Angelopoulos, A., Lei, L., Malik, J., and Jordan, M. I. (2021). Distribution-free, risk-controlling prediction sets. arxiv pre-print arxiv:2101.02703.
- [6] Beach, L. R. (1993). Broadening the definition of decision making: The role of prechoice screening of options. *Psychological Science*, 4(4):215–220.
- [7] Ben-Akiva, M. and Boccara, B. (1995). Discrete choice models with latent choice sets. *International Journal of Research in Marketing*, 12(1):9–24.
- [8] Bordt, S. and von Luxburg, U. (2020). When humans and machines make joint decisions: A non-symmetric bandit model. arXiv preprint arXiv:2007.04800.
- [9] Chen, W., Wang, Y., and Yuan, Y. (2013). Combinatorial multi-armed bandit: General framework and applications. In *International conference on machine learning*, pages 151–159. PMLR.
- [10] Chernev, A., Böckenholt, U., and Goodman, J. (2015). Choice overload: A conceptual review and meta-analysis. *Journal of Consumer Psychology*, 25(2):333–358.
- [11] Chzhen, E., Denis, C., Hebiri, M., and Lorieul, T. (2021). Set-valued classification—overview via a unified framework. arXiv preprint arXiv:2102.12318.
- [12] De, A., Koley, P., Ganguly, N., and Gomez-Rodriguez, M. (2020). Regression under human assistance. In *Proceedings of the AAAI Conference on Artificial Intelligence*.
- [13] De, A., Okati, N., Zarezade, A., and Gomez-Rodriguez, M. (2021). Classification under human assistance. In Proceedings of the AAAI Conference on Artificial Intelligence.
- [14] de Kroon, A. A., Belgrave, D., and Mooij, J. M. (2020). Causal discovery for causal bandits utilizing separating sets. arXiv:2009.07916.
- [15] Dressel, J. and Farid, H. (2018). The accuracy, fairness, and limits of predicting recidivism. Science advances, 4(1):eaao5580.
- [16] Einbinder, B.-S., Bates, S., Angelopoulos, A. N., Gendler, A., and Romano, Y. (2022). Conformal prediction is robust to label noise. arXiv preprint arXiv:2209.14295.

- [17] Even-Dar, E., Mannor, S., Mansour, Y., and Mahadevan, S. (2006). Action elimination and stopping conditions for the multi-armed bandit and reinforcement learning problems. *Journal of machine learning research*, 7(6).
- [18] Gibbs, I. and Candès, E. (2021). Adaptive conformal inference under distribution shift. arXiv:2106.00170.
- [19] Haynes, G. A. (2009). Testing the boundaries of the choice overload phenomenon: The effect of number of options and time pressure on decision difficulty and satisfaction. *Psychology & Marketing*, 26(3):204–212.
- [20] Heiss, F. (2016). Discrete choice methods with simulation. Taylor & Francis.
- [21] Jiao, W., Atwal, G., Polak, P., Karlic, R., Cuppen, E., Danyi, A., de Ridder, J., van Herpen, C., Lolkema, M. P., Steeghs, N., et al. (2020). A deep learning system accurately classifies primary and metastatic cancers using passenger mutation patterns. *Nature communications*, 11(1):1–12.
- [22] Kuksov, D. and Villas-Boas, J. M. (2010). When more alternatives lead to less choice. *Marketing Science*, 29(3):507–524.
- [23] Lai, V., Chen, C., Liao, Q. V., Smith-Renner, A., and Tan, C. (2021). Towards a science of human-ai decision making: a survey of empirical studies. arXiv preprint arXiv:2112.11471.
- [24] Lattimore, F., Lattimore, T., and Reid, M. D. (2016). Causal bandits: Learning good interventions via causal inference. Advances in Neural Information Processing Systems, 29.
- [25] Lee, S. and Bareinboim, E. (2018). Structural causal bandits: where to intervene? Advances in Neural Information Processing Systems, 31.
- [26] Liu, H., Tian, Y., Chen, C., Feng, S., Chen, Y., and Tan, C. (2023). Learning human-compatible representations for case-based decision support. In *The Eleventh International Conference on Learning Representations*.
- [27] Lubars, B. and Tan, C. (2019). Ask not what ai can do, but what ai should do: Towards a framework of task delegability. Advances in Neural Information Processing Systems, 32:57–67.
- [28] Ma, L. and Denoeux, T. (2021). Partial classification in the belief function framework. Knowledge-Based Systems, 214:106742.
- [29] Mortier, T., Wydmuch, M., Dembczyński, K., Hüllermeier, E., and Waegeman, W. (2021). Efficient set-valued prediction in multi-class classification. *Data Mining and Knowledge Discovery*, 35(4):1435–1469.
- [30] Mozannar, H. and Sontag, D. (2020). Consistent estimators for learning to defer to an expert. In *International Conference on Machine Learning*, pages 7076–7087.
- [31] Nguyen, V.-L. and Hüllermeier, E. (2021). Multilabel classification with partial abstention: Bayes-optimal prediction under label independence. *Journal of Artificial Intelligence Research*, 72:613–665.
- [32] Okati, N., De, A., and Gomez-Rodriguez, M. (2021). Differentiable learning under triage. In Advances in Neural Information Processing Systems.
- [33] Papenmeier, A., Englebienne, G., and Seifert, C. (2019). How model accuracy and explanation fidelity influence user trust. arXiv preprint arXiv:1907.12652.
- [34] Pearl, J. (2009). Causal inference in statistics: An overview. Statistics surveys, 3:96–146.
- [35] Podkopaev, A. and Ramdas, A. (2021). Distribution-free uncertainty quantification for classification under label shift. In *Uncertainty in Artificial Intelligence*, pages 844–853. PMLR.
- [36] Raghu, M., Blumer, K., Corrado, G., Kleinberg, J., Obermeyer, Z., and Mullainathan, S. (2019). The algorithmic automation problem: Prediction, triage, and human effort. arXiv preprint arXiv:1903.12220.

- [37] Russakovsky, O., Deng, J., Su, H., Krause, J., Satheesh, S., Ma, S., Huang, Z., Karpathy, A., Khosla, A., Bernstein, M., et al. (2015). Imagenet large scale visual recognition challenge. *International journal of computer vision*, 115:211–252.
- [38] Sadinle, M., Lei, J., and Wasserman, L. (2019). Least ambiguous set-valued classifiers with bounded error levels. *Journal of the American Statistical Association*, 114(525):223–234.
- [39] Schölkopf, B., Janzing, D., Peters, J., Sgouritsa, E., Zhang, K., and Mooij, J. (2012). On causal and anticausal learning. In *Proceedings of the 29th International Coference on International Conference on Machine Learning*, pages 459–466.
- [40] Schwartz, B. (2004). The paradox of choice: Why more is less. New York.
- [41] Simonyan, K. and Zisserman, A. (2014). Very deep convolutional networks for large-scale image recognition. arXiv preprint arXiv:1409.1556.
- [42] Slivkins, A. (2019). Introduction to multi-armed bandits. Foundations and Trends® in Machine Learning, 12(1-2):1–286.
- [43] Steyvers, M., Tejeda, H., Kerrigan, G., and Smyth, P. (2022). Bayesian modeling of human—ai complementarity. *Proceedings of the National Academy of Sciences*, 119(11):e2111547119.
- [44] Straitouri, E., Wang, L., Okati, N., and Gomez-Rodriguez, M. (2023). Improving expert predictions with conformal prediction. In *Proceedings of the 40th International Conference on Machine Learning*.
- [45] Stutz, D., Roy, A. G., Matejovicova, T., Strachan, P., Cemgil, A. T., and Doucet, A. (2023). Conformal prediction under ambiguous ground truth. arXiv preprint arXiv:2307.09302.
- [46] Suresh, H., Lao, N., and Liccardi, I. (2020). Misplaced trust: Measuring the interference of machine learning in human decision-making. In 12th ACM Conference on Web Science, pages 315–324.
- [47] Tibshirani, R. J., Barber, R. F., Candes, E. J., and Ramdas, A. (2020). Conformal prediction under covariate shift.
- [48] Vodrahalli, K., Gerstenberg, T., and Zou, J. (2022). Uncalibrated models can improve human-ai collaboration. In *Advances in Neural Information Processing Systems*.
- [49] Vovk, V. (2012). Conditional validity of inductive conformal predictors. In Asian conference on machine learning, pages 475–490. PMLR.
- [50] Vovk, V., Gammerman, A., and Shafer, G. (2005). Algorithmic Learning in a Random World. Springer-Verlag, Berlin, Heidelberg.
- [51] Wang, X. and Yin, M. (2021). Are explanations helpful? a comparative study of the effects of explanations in ai-assisted decision-making. In 26th International Conference on Intelligent User Interfaces, pages 318–328.
- [52] Whitehill, J., Mohan, K., Seaton, D., Rosen, Y., and Tingley, D. (2017). Mooc dropout prediction: How to measure accuracy? In *Proceedings of the fourth (2017) acm conference on learning@ scale*, pages 161–164.
- [53] Wright, P. and Barbour, F. (1977). Phased decision strategies: Sequels to an initial screening. Graduate School of Business, Stanford University.
- [54] Yang, G., Destercke, S., and Masson, M.-H. (2017). Cautious classification with nested dichotomies and imprecise probabilities. *Soft Computing*, 21(24):7447–7462.

- [55] Yin, M., Wortman Vaughan, J., and Wallach, H. (2019). Understanding the effect of accuracy on trust in machine learning models. In *Proceedings of the 2019 chi conference on human factors in computing systems*, pages 1–12.
- [56] Zhang, Y., Liao, Q. V., and Bellamy, R. K. (2020). Effect of confidence and explanation on accuracy and trust calibration in ai-assisted decision making. In *Proceedings of the 2020 Conference on Fairness*, Accountability, and Transparency, pages 295–305.

A Proof of Theorem 1

Let us define the clean event $\mathcal{E} = \{|\hat{\mu}_t(\alpha) - \mathbb{E}[\mathbb{I}\{\hat{Y}_{\mathcal{C}_{\alpha}} = Y\}]| \leq \epsilon_t(\alpha)|, \forall \alpha \in \mathcal{A}, \forall t \leq T\}$, with $\epsilon_t(\alpha) = \sqrt{2\log(T)/\nu_t(\alpha)}$, and decompose the average regret with respect to \mathcal{E} as follows:

$$\mathbb{E}[R(t)] = \mathbb{E}[R(t) \mid \mathcal{E}] \mathbb{P}[\mathcal{E}] + \mathbb{E}[R(t) \mid \bar{\mathcal{E}}] \mathbb{P}[\bar{\mathcal{E}}], \tag{6}$$

where $\bar{\mathcal{E}}$ is the complement of \mathcal{E} . Then, following Slivkins [42], we first assume $\mathcal{E} = \{|\hat{\mu}_t(\alpha) - \mathbb{E}[\mathbb{I}\{\hat{Y}_{\mathcal{C}_{\alpha}} = Y\}]| \leq \epsilon_t(\alpha)|, \forall \alpha \in \mathcal{A}, \forall t \leq T\}$ holds and then show that the probability that $\bar{\mathcal{E}}$ holds is negligible.

Let α be any suboptimal arm and α^* be the optimal one, i.e., $\mathbb{E}[\mathbb{I}\{\hat{Y}_{\mathcal{C}_{\alpha}} = Y\}] < \mathbb{E}[\mathbb{I}\{\hat{Y}_{\mathcal{C}_{\alpha^*}} = Y\}]$. Let $t' \leq T$ be the last round in which we have applied the deactivation rule and α was active. Until then, both α and α^* are active and, as a result, in each phase we collected a reward for each of them. Therefore, it must hold that $\nu_{t'}(\alpha) = \nu_{t'}(\alpha^*)$ and thus $\epsilon_{t'}(\alpha^*) = \epsilon_{t'}(\alpha)$. Further, since, by assumption, \mathcal{E} holds, we have that:

$$\Delta(\alpha) = \mathbb{E}[\mathbb{I}\{\hat{Y}_{\mathcal{C}_{\alpha^*}} = Y\}] - \mathbb{E}[\mathbb{I}\{\hat{Y}_{\mathcal{C}_{\alpha}} = Y\}] \le 2(\epsilon_{t'}(\alpha^*) + \epsilon_{t'}(\alpha)) = 4\epsilon_{t'}(\alpha). \tag{7}$$

Now, given that α is deactivated whenever the deactivation rule is applied again, we will either collect (or counterfactually infer) one reward value for α after t', for t' < T, or will not collect any reward value again, for t' = T. As a result, $\nu_{t'}(\alpha) \le \nu_T(\alpha) \le 1 + \nu_{t'}(\alpha)$ and thus, using also Eq. 7, we can conclude that, for any suboptimal α , it holds that:

$$\Delta(\alpha) \le O(\epsilon_T(\alpha)) = O\left(\sqrt{\frac{\log T}{\nu_T(\alpha)}}\right) = O\left(\sqrt{\frac{\log T}{\nu_T(\alpha)}}\right). \tag{8}$$

From the above, it immediate follows that anytime we pull α , we suffer average regret $\Delta(\alpha)$. Consequently, for any time $t \leq T$, the total average regret due to pulling arm α , which we denote as $\mathbb{E}[R(\alpha;t) | \mathcal{E}]$, is given by $\mathbb{E}[R(\alpha;t) | \mathcal{E}] = n_t(\alpha) \cdot \Delta(\alpha)$, where $n_t(\alpha)$ denotes the number of times that arm α has been pulled until t. Thus, for any time $t \leq T$, the total average regret conditioned on \mathcal{E} is given by:

$$\mathbb{E}[R(t) \mid \mathcal{E}] = \sum_{\alpha \in \mathcal{A}} \mathbb{E}[R(\alpha; t) \mid \mathcal{E}] = \sum_{\alpha \in \mathcal{A}} n_t(\alpha) \cdot \Delta(\alpha) \le \sum_{\alpha \in \mathcal{A}} n_t(\alpha) \cdot O\left(\sqrt{\frac{\log T}{\nu_t(\alpha)}}\right). \tag{9}$$

Now, we will derive a lower bound for $\nu_t(\alpha)$. Assume that, until time step $t \leq T$, the deactivation rule has been applied n > 0 times. Let $m_1, m_2, ..., m_n$, where $0 \leq m_i \leq m, i = 1, ..., n$, be the number of arms that are not active after the *i*-th time the deactivation rule is applied. Before applying the deactivation rule, we collect (or counterfactually infer) one reward value for each arm with a number of pulls that is logarithmic to the number of active arms. Before applying the rule for the first time, all m arms are active, so we will need up to $\lceil \log m \rceil$ rounds to collect a reward for each active arm. Then, given that m_1 arms are deactivated, $m - m_1$ remain active, so we will need up to $\lceil \log(m - m_1) \rceil$ rounds to collect a reward for each active arm until the deactivation rule is applied again. As a result, we have that:

$$t \leq \lceil \log m \rceil + \lceil \log(m - m_1) \rceil + \lceil \log(m - m_2) \rceil + \ldots + \lceil \log(m - m_{n-1}) \rceil.$$

Each logarithmic term in the above equation corresponds to the process of collecting one reward for each arm and, as a result, one reward for α . As a result, the above has $\nu_t(\alpha)$ logarithmic terms and, given that $0 \le m_i$, i = 1, ..., n, we have that:

$$t \leq \lceil \log m \rceil + \lceil \log(m - m_1) \rceil + \lceil \log(m - m_2) \rceil + \ldots + \lceil \log(m - m_{n-1}) \rceil \leq \nu_t(\alpha) \cdot \lceil \log m \rceil.$$

Therefore, we can conclude that $\nu_t(\alpha) \geq t/\lceil \log m \rceil$ and, using Eq. 9, we have that:

$$\mathbb{E}[R(t) \mid \mathcal{E}] \leq \sum_{\alpha \in \mathcal{A}} n_t(\alpha) \cdot O\left(\sqrt{\frac{\log T}{\nu_t(\alpha)}}\right) \leq \sum_{\alpha \in \mathcal{A}} n_t(\alpha) \cdot O\left(\sqrt{\frac{\log m \log T}{t}}\right)$$
$$= O\left(\sqrt{\frac{\log m \log T}{t}}\right) \cdot \sum_{\alpha \in \mathcal{A}} n_t(\alpha).$$

Further, since it must hold that $\sum_{\alpha \in \mathcal{A}} n_t(\alpha) = t$ by definition, we can conclude that:

$$\mathbb{E}[R(t) \mid \mathcal{E}] \le O\left(\sqrt{\frac{\log m \log T}{t}}\right) \cdot t = O\left(\sqrt{t \log m \log T}\right). \tag{10}$$

Let us now lift the assumption that \mathcal{E} holds. From Hoeffding's bound and a union bound, it readily follows that:

$$\mathbb{P}[\mathcal{E}] \ge 1 - mT\delta \Rightarrow 1 - \mathbb{P}[\mathcal{E}] \le mT\delta \Rightarrow \mathbb{P}[\bar{\mathcal{E}}] \le mT\delta, \tag{11}$$

where $\delta = 2/T^4$. Moreover, given that the rewards take values in $\{0,1\}$, it holds that at time step t, $R(t) \leq t$. Consequently, combining Eqs. 6, 10 and 11, we can conclude that:

$$\begin{split} \mathbb{E}[R(t)] &= \mathbb{E}[R(t) \,|\, \mathcal{E}] \mathbb{P}[\mathcal{E}] + \mathbb{E}[R(t) \,|\, \bar{\mathcal{E}}] \mathbb{P}[\bar{\mathcal{E}}] \leq \mathbb{E}[R(t) \,|\, \mathcal{E}] + \mathbb{E}[R(t) \,|\, \bar{\mathcal{E}}] \mathbb{P}[\bar{\mathcal{E}}] \\ &= O\left(\sqrt{t \log m \log T}\right) + \frac{2tmT}{T^4}, \end{split}$$

where the first inequality uses that $\mathbb{P}[\mathcal{E}] \leq 1$. Finally, using that, by assumption, $\sqrt{m} \leq T$, the above becomes:

$$\begin{split} \mathbb{E}[R(t)] &\leq O\left(\sqrt{t\log m\log T}\right) + \frac{2tmT}{T^4} \\ &\leq O\left(\sqrt{t\log m\log T}\right) + \frac{2tT^3}{T^4} = O\left(\sqrt{t\log m\log T}\right) + O\left(\frac{t}{T}\right) \\ &= O\left(\sqrt{t\log m\log T}\right). \end{split}$$

This concludes the proof.

B Additional Details about the Human Subject Study Setup

Human subject study consent form. Figure 4 shows screenshots of the consent form that Prolific workers had to fill in order to participate in our study under the strict implementation of our system. We used a similar consent form for our study under the lenient implementation of our system except for the "Procedures" and "Example Question" sections, which we show in Figure 5.

Dataset. The ImageNet16H dataset [43] was created using 1,200 unique images labeled into 207 different fine-grained categories from the ImageNet Large Scale Visual Recognition Challenge (ILSRVR) 2012 dataset [37]. More specifically, in the ImageNet16H dataset, each of the above images was used to generate four noisy images, each with a different amount of phase noise distorsion $\omega \in \{80, 95, 110, 125\}$, and each of the above fine-grained categories was mapped into one out of 16 coarse-grained categories (*i.e.*, chair, oven, knife, bottle, keyboard, clock, boat, bicycle, airplane, truck, car, elephant, bear, dog, cat, and bird), which serve as ground truth labels¹⁵. The amount of phase noise distortion controls the difficulty of the classification task; the higher the noise, the more difficult the classification task. In our experiments, we used all 1,200 noisy images with $\omega = 110$ because, under such noise value, humans sometimes, but not always, succeed at solving the prediction task (*i.e.*, the empirical success probability achieved by the human experts on their own was 0.760).

Implementation details. We implemented our algorithms on Python 3.10.9 using the following libraries:

- NumPy 1.24.1 (BSD-3-Clause License).
- Pandas 1.5.3 (BSD-3-Clause License).
- Scikit-learn 1.2.2 (BSD License).

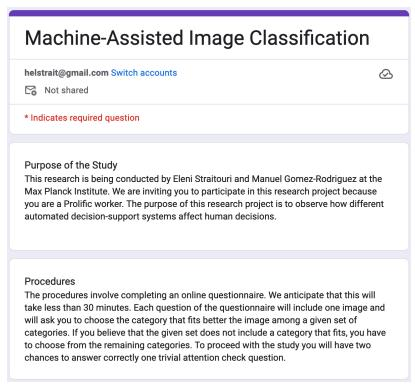
For reproducibility, we used a fixed random seed in all random procedures (a different one) for each realization of the algorithms. Similarly, we used a fixed random seed to randomly pick the 120 images of the calibration set.

Stratifying images and users. We stratify the images into groups of similar difficulty, where we measure the difficulty of each image using the empirical success probability of experts predicting its ground truth label. More specifically, for each image we first compute the empirical success probability over all experts' predictions. Then, we stratify the images into 5 mutually exclusive groups as follows:

- Highest difficulty: images with empirical success probability within the 20% percentile of the empirical success probabilities of all images.
- Medium to high difficulty: images with empirical success probability within the 40% percentile and outside the 20% percentile of the empirical success probabilities of all images.
- Medium difficulty: images with empirical success probability within the 60% percentile and outside the 40% percentile the of the empirical success probabilities of all images.
- Low difficulty: images with empirical success probability within the 80% percentile and outside the 60% percentile the of the empirical success probabilities of all images.
- Lowest difficulty: images with empirical success probability outside the 80% percentile of the empirical success probabilities of all images.

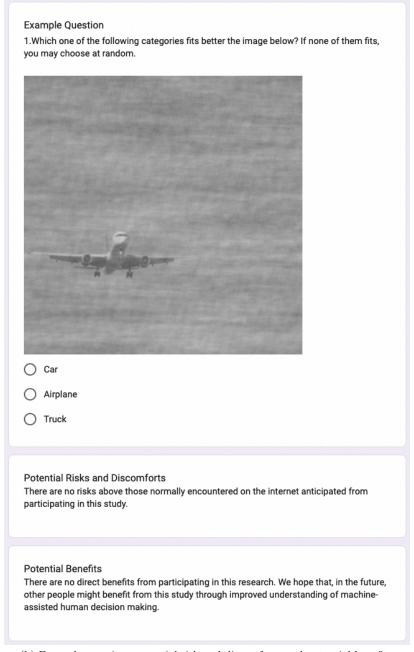
We follow a similar method to stratify experts into two groups based on their level of competence, where we measure the level of competence of an expert using the empirical success probability of predicting the ground truth label across all the predictions that she made. As a result we consider the 50% of users with the highest empirical success probability as the experts with high level of competence and the rest 50% as experts with low level of competence.

¹⁵Note that, by mapping the fine-grained categories used in the ILSRVR 2012 dataset into coarse-grained categories, one essentially gets rid of any potential label disagreement among annotators in the ILSRVR 2012 dataset.



(a) Purpose of the study and procedures

Figure 4: The consent form including a detailed description of the study processes that Prolific workers had to read and fill in order to participate in our human subject study. The procedures describe use of the decision support systems under the strict implementation. The consent form continues in Figures 4b and 4c.



(b) Example question, potential risk and discomforts and potential benefits $% \left(\mathbf{b}\right) =\left(\mathbf{b}\right)$

Figure 4: Consent form continued.

Confidentiality

There is no risk of loss of confidentiality, as all study data will be collected and stored anonymously. All study data will not include any personal data, and will be made publicly available to encourage future research on machine-assisted decision making.

Compensation

You will be compensated pursuant with your agreement with Prolific for your participation. You will be responsible for any taxes assessed on the compensation.

Right to Withdraw and Questions

Your participation in this research is completely voluntary. You may choose not to take part at all. If you decide to participate in this research, you may stop participating at any time. If you decide not to participate in this study or if you stop participating at any time, you will not be penalized or lose any benefits to which you otherwise qualify.

If you decide to stop taking part in the study, if you have questions, concerns, or complaints, please contact the investigator:

Eleni Straitouri

Max Planck Institute for Software Systems Paul-Ehrlich Strasse G 26 67663 Kaiserslautern, Germany +49 631 9303 8317 estraitouri@mpi-sws.org

Manuel Gomez-Rodriguez Max Planck Institute for Software Systems Paul-Ehrlich Strasse G 26 67663 Kaiserslautern, Germany +49 631 9303 8301 manuelgr@mpi-sws.com

Consent *

I confirm that I am 18 years of age or older, I have read this consent form in its entirety or had it read to me, and I voluntarily consent to participate in this research.



YES



O NO

(c) Confidentiality, compensation, right to withdraw, questions, and consent

Figure 4: Consent form continued.

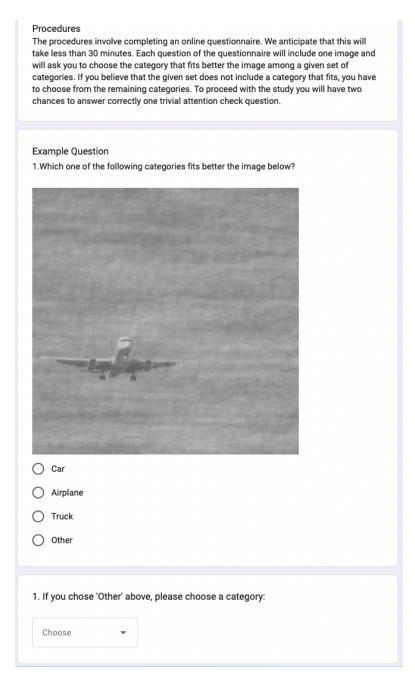


Figure 5: Procedures and example question included in the consent form that Prolific workers had to fill in order to participate in our study under the lenient implementation of our systems.

C Expert Success Probability vs. Prediction Set Size

Figure 6 shows the empirical success probability per prediction set size across images with different difficulty levels and experts with different levels of competence.

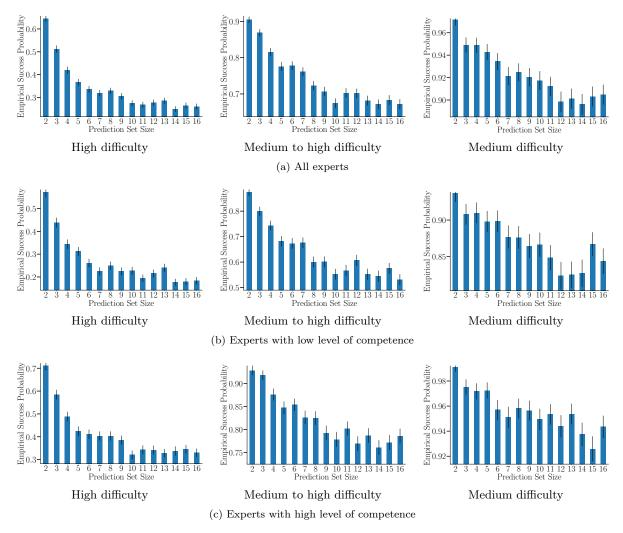


Figure 6: Empirical success probability per prediction set size averaged across (a) all experts, (b) experts with low level of competence, and (c) experts with high level of competence, for images of high difficulty, medium to high difficulty and medium difficulty. In all panels, we have only considered prediction sets that included the true label and thus have omitted showing the empirical success probability for singletons, as it is always 1. Error bars denote standard error.

D Sensitivity Analysis to Violations of the Counterfactual Monotonicity Assumption

In this section, we study the sensitivity of counterfactual SE and counterfactual UCB1 to violations of the counterfactual monotonicity assumption. In what follows, we first describe how we post-process the experts' predictions gathered in our human subject study to artificially increase the amount of counterfactual monotonicity violations and then discuss the performance of counterfactual SE and counterfactual UCB1 under different amounts of counterfactual monotonicity violations. Throughout the section, we focus on the experts' predictions using the strict implementation of our system.

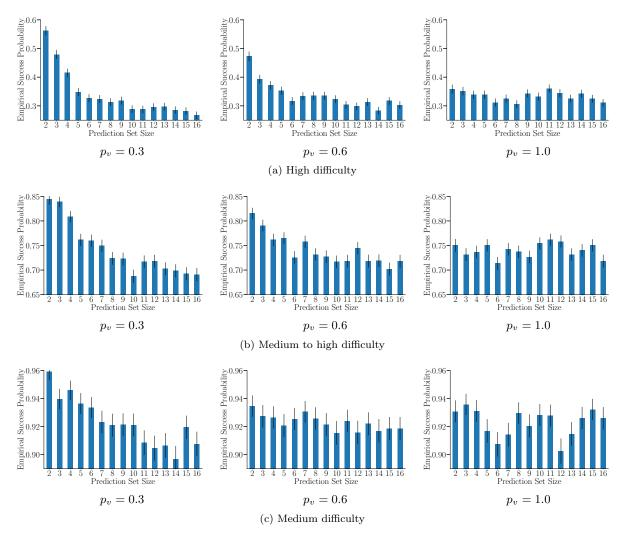


Figure 7: Empirical success probability per prediction set size averaged across all experts for images with (a) the highest difficulty, (b) medium to high difficulty, and (c) medium difficulty under different amounts of counterfactual monotonicity violations controlled by p_v . In all panels, we have only considered prediction sets that included the true label and thus have omitted showing the empirical success probability for singletons, as it is always 1. Error bars denote standard error.

Experimental setup. Since counterfactual monotonicity lies within level three in the "ladder of causation" [34], we cannot directly increase (nor estimate!) the amount of counterfactual monotonicity violations in the experts' predictions gathered in our human subject study. However, we can increase the amount

of interventional monotonicity violations (i.e., how frequently Eq. 3 is violated) and, since interventional monotonicity is a necessary condition for counterfactual monotonicity, we argue that we are indirectly increasing the amount of counterfactual monotonicity violations. To this end, we randomly select a fraction p_v of the images used in our human subject study and, for each of these images, we randomly permute the values $\mathbb{I}\{\hat{y}_{\mathcal{C}_{\alpha}} = y\}$ across pairs of experts' predictions $\hat{y}_{\mathcal{C}_{\alpha}}$ and prediction sets $\mathcal{C}_{\alpha}(x)$ such that $y \in \mathcal{C}_{\alpha}(x)$. Here, the larger the fraction p_v of images we permute their labels, the larger the amount of interventional (counterfactual) monotonicity violations, as shown in Figure 7. In the Figure, we stratify the images into groups of similar difficulty, following the procedure described in Appendix B, to demonstrate that the effect of the above random permutations is more apparent in the images of higher difficulty. ¹⁶

Results. Figure 8 shows (i) the empirical success probability achieved by all experts using our system C_{α} against the full range of values of $\alpha \in [0,1]$, (ii) the optimal α^* , (iii) the α value found by counterfactual UCB1 and (iv) the average success probability achieved by the set of α values that remain active after running counterfactual SE, under different amounts of counterfactual monotonicity violations. As expected, we find that the greater the amount of counterfactual monotonicity violations, the greater the difference between the empirical success probability achieved by our system with the optimal α^* and by our system with the α values found by counterfactual SE and counterfactual UCB1. However, we also find that the performance degrades gracefully with respect to the amount of counterfactual monotonicity violations. For example, even if we introduce monotonicity violations in the experts' predictions for all images, the empirical success probability achieved by all experts under the α value found by counterfactual UCB1 is only 3.8% lower than under the optimal α^* .

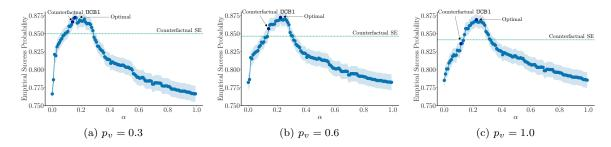


Figure 8: Empirical success probability achieved by all experts across all images using our system C_{α} with different α values under different amounts of counterfactual monotonicity violations controlled by p_v . In each panel, we annotate the optimal α^* , the α value found by counterfactual UCB1, as well as the average success probability achieved by the set of α values that remain active after running counterfactual SE. The average accuracy of the classifier used by our system is 0.848 and the empirical success probability achieved by the experts on their own is between 0.766 and 0.785. Here, note that, since we also permute experts' predictions whenever the prediction set is \mathcal{Y} , the empirical success probability achieved by the experts on their own changes across panels. The shaded area corresponds to a 95% confidence interval.

 $^{^{16}}$ We do not show the empirical success probability for images of low difficulty because it is originally almost always 1 and thus it is not affected by the random permutations.

E Expert Success Probability under the Strict and Lenient Implementation of our Systems

Figure 9 shows the empirical success probability under the full range of values of $\alpha \in [0,1]$. The results show that a strict implementation of our system consistently offers greater performance than a lenient implementation across the full spectrum of competitive α values. However, the results also show that, as the α value increases, the empirical success probability under both the strict and the lenient implementation of our system converges to the success probability of the experts' choosing on their own, *i.e.*, choosing from \mathcal{Y} . This happens because, the larger the α value, the more often happens that the prediction set is the empty set and thus we allow the expert to choose from \mathcal{Y} under both implementations, as discussed in Footnote 7 in the main paper.

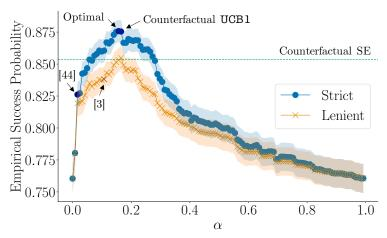


Figure 9: Empirical success probability achieved by all experts across all images using the strict and lenient implementation of our system with different α values. The annotated α values as well as the horizontal dashed line are the same as in Figure 3. The shaded areas correspond to a 95% confidence interval.

Figure 10 shows that the lenient implementation compares unfavorably against the strict implementation because, under the lenient implementation, the number of predictions in which the prediction sets do not contain the true label and the experts succeed is consistently smaller than the number of predictions in which the prediction sets contain the true label and the experts fail.

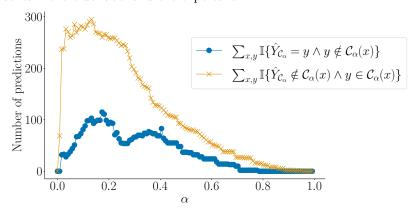


Figure 10: Number of experts' predictions in which, under the lenient implementation, the prediction sets do not contain the true label and the experts succeed (blue dots) and the prediction sets contain the true label and the experts fail (yellow crosses). The sums are over the 1,080 images not used in the calibration set.